Phasing down or phasing up?

Top fossil fuel producers plan even more extraction despite climate promises













About This Report

This is the fourth edition of the Production Gap Report, first issued in 2019. The report tracks the misalignment between governments' planned fossil fuel production and global production levels consistent with limiting global warming to 1.5°C or 2°C. The report represents a collaboration of several research and academic institutions, including inputs and reviews from more than 80 experts from 30 countries spanning the Global North and Global South. The report is externally peer-reviewed, with additional guidance and support from the United Nations Environment Programme, and review by the United Nations Framework Convention on Climate Change's government focal points.

This year's report features two major updates to the production gap analysis, drawing on the new mitigation scenarios database compiled for the Intergovernmental Panel on Climate Change's Sixth Assessment Report and changes in government plans and projections since August 2021. The report also provides individual country profiles for 20 major fossil-fuel-producing countries, evaluating governments' latest climate ambitions and their plans, policies, and strategies that support fossil fuel production or the transition away from it.

The production gap analysis is based on recent and publicly accessible plans and projections for fossil fuel production published by governments and affiliated institutions. Other information presented throughout the report, such as details on fossil fuel investments and policies is supported by a mix of government, intergovernmental, peer-review, and other research sources listed in the references.

The report and its materials can be accessed online at https://productiongap.org/2023report.

Citation

This document may be cited as: SEI, Climate Analytics, E3G, IISD, and UNEP. (2023). *The Production Gap: Phasing down or phasing up? Top fossil fuel producers plan even more extraction despite climate promises.* Stockholm Environment Institute, Climate Analytics, E3G, International Institute for Sustainable Development and United Nations Environment Programme. https://doi.org/10.51414/sei2023.050

Photo Credits

Getty Images.

© November 2023 by Stockholm Environment Institute

This publication may be reproduced in whole or in part and in any form for educational or non-profit purposes, without special permission from the copyright holder(s) provided acknowledgement of the source is made. No use of this publication may be made for resale or other commercial purpose, without the written permission of the copyright holder(s).

Acknowledgements

We would like to thank the following contributors for their input:

Asterisk (*) connotes lead author. Parentheses indicate institutional affiliation.

Steering Committee

Manfredi Caltagirone (United Nations Environment Programme (UNEP)), Andrea Guerrero García (Growald Climate Fund), Niklas Hagelberg (UNEP), Joana Portugal Pereira (Federal University of Rio de Janeiro (UFRJ)), Youba Sokona (University College London (UCL)).

Authors

Chapter 1

Ploy Achakulwisut (Stockholm Environment Institute (SEI)) and Michael Lazarus (SEI).

Chapter 2

Ploy Achakulwisut* (SEI), Neil Grant (Climate Analytics), Céline Guivarch (CIRED), Michael Lazarus (SEI), Steve Pye (UCL), Roberto Schaeffer (UFRJ).

Chapter 3

Ploy Achakulwisut (SEI), Aisha Al-Sarihi (Middle East Institute, National University of Singapore), Raja Asvanon (SEI), Jesse Burton (E3G), Patricio Calles Almeida (SEI), Laura Cameron (International Institute for Sustainable Development (IISD)), Kristian Coates Ulrichsen (Rice University), Vanessa Corkal (IISD), Bruno S. L. Cunha (UFRJ), Rebecca Draeger (UFRJ), Dimas Fauzi (SEI), Emily Ghosh (SEI), Kamila Godzinska (E3G), Gang He (City University of New York), Frank Jotzo (The Australian National University), Bård Lahn (University of Oslo), Michael Lazarus (SEI), Yury Melnikov (independent sustainable energy consultant; UNECE Task Force on Hydrogen), Tatiana Mitrova (Columbia University), Yacob Mulugetta (UCL), Anisha Nazareth (SEI), James Ogunleye (Carbon Limits Nigeria), Serik Orazgaliyev (Nazarbayev University), Julia Paletta Crespo (UFRJ), Steve Pye (UCL), Leo Roberts (E3G), Alexandre Szklo (UFRJ), Roberto Schaeffer (UFRJ), Aliya Sembayeva (Sustainable Development Solutions Network; Nazarbayev University), Tom Swann (The Sunrise Project), José Vega Araújo (SEI).

Reviewers

The following people reviewed one or more sections of this report: Sheila Aggarwal-Khan (UNEP), Alaa Al Khourdajie (Imperial College), Yerdaulet Abuov, Yousef M. Al-Abdullah (Kuwait Institute for Scientific Research (KSIR)), Osamah Alsayegh (KSIR), Andrzej Ancygier (Climate Analytics), Tabaré Arroyo Currás (TAC Energy Concepts), Jonathan Banks (Clean Air Task Force), Olivier Bois von Kursk (IISD), Elina Brutschin (International Institute for Applied Systems Analysis), Michael Burger (Columbia Law School), John Christensen (UNEP), Mohammed Dahiru Aminu (Clean Air Task Force), Brook Dambacher (Uplift), Nandini Das (Climate Analytics), Knut Einar Rosendahl (Norwegian University of Life Sciences), Courtney Freer (Emory University), Lisa Fischer (E3G), Claire Fyson (Climate Analytics), Ricardo Gorini (International Renewable Energy Agency), Neil Grant (Climate Analytics), Richard Halsey (IISD), Kathryn Harrison (University of British Columbia), Laury Haytayan (Natural Resource Governance Institute (NRGI)), Sarah Heck (Climate Analytics), Hauke Hermann (Öko-Institut), Andrea Hinwood (UNEP), Thomas Houlie (Climate Analytics), Jean Jiang (SEI), Daniel Jones (Uplift), Natalie Jones (IISD), Maarten Kappelle (UNEP), Hongyou Lu (Lawrence Berkeley National Laboratory), Yury Melnikov (independent sustainable energy consultant, UNECE Task Force on Hydrogen), Alfredo Miranda-González (Clean Air Task Force), Gaylor Montmasson-Clair (Trade & Industrial Policy Strategies), Victor Maxwell (Climate Analytics), Claire O'Manique (Oil Change International), Natalia Ortiz (SEI), Sandeep Pai (Swaniti Initiative), Katrine Petersen (E3G), Angela Picciariello (IISD), Deborah Ramalope (Climate Analytics), Alison Reeve (Grattan Institute), Carley Reynolds (Climate Analytics), Allie Rosenbluth (Oil Change International), Lorne Stockman (Oil Change International), Claudia Strambo (SEI), Maxim Titov, Fabby Tumiwa (Institute for Essential Services Reform), Sergey Vakulenko (Carnegie Endowment for International Peace), Jorge Villarreal (Iniciativa Climática de México), Paola Yanguas Parra (Technische Universität Berlin).

Project Coordination

Ploy Achakulwisut (SEI) and Michael Lazarus (SEI) served as coordinating lead authors for this report. Emily Ghosh (SEI) served as coordinator of the country profiles in Chapter 3.

Editing and Communications

Stephen Graham (independent) and Lynsi Burton (SEI) led the report's editing. Lynsi Burton and Ulrika Lamberth (SEI) led the report's outreach and communications.

Design and Layout

The report cover was designed by UNEP. The report interior was designed by One Visual Mind. Mia Shu (SEI) designed some report figures. Ploy Achakulwisut (SEI) designed the website.

Translations

ION Translations provided translations of the Executive Summary in Arabic, Indonesian, Chinese, French, Russian, and Spanish.

Thanks also to:

John Christensen (UNEP), Maarten Kappelle (UNEP), Christophe McGlade (International Energy Agency), Anne Olhoff (CONCITO – Denmark's green think tank), Mark Radka (UNEP), Kaisa Uusimaa (UNEP), Patrick Heller (NRGI), and Emma Dahmani (NRGI); and national government UNFCCC focal points and their colleagues who provided feedback on Chapter 3.

Thanks to the KR Foundation, the Netherlands Ministry of Economic Affairs and Climate Policy, the Rockefeller Philanthropy Advisors, and the Swedish International Development Agency (Sida) for funding and supporting the work of the Production Gap Report.



Glossary

Carbon dioxide equivalent (CO2eq)

The amount of carbon dioxide (CO₂) emissions that would cause the same warming over a given time horizon as an emitted amount of greenhouse gases.

Fossil fuel production

A collective term used in this report to represent processes along the fossil fuel supply chain, which includes locating, extracting, and processing, and delivering coal, oil, and gas to consumers.

Government plans and projections (GPP)

A global pathway of future fossil fuel production estimated in this report, based on the compilation and assessment of recent national energy plans, strategy documents, and outlooks published by governments and affiliated institutions. This term was formerly called the "countries' plans and projections (CPP)" pathway in the 2021 PGR.

Greenhouse gases (GHGs)

Atmospheric gases that absorb and emit infrared radiation, trap heat, contribute to the greenhouse effect, and cause global warming. The principal GHGs are carbon dioxide (CO₂), methane (CH₄), and nitrous oxide (N₂O), as well as hydrofluorocarbons (HFCs), perfluorocarbons (PFCs) and sulphur hexafluoride (SF₆).

Just transition

In the context of climate policy, this refers to a shift to a low-carbon economy that ensures disruptions are minimized — and benefits maximized — for workers, communities, consumers, and other stakeholders who may be disproportionately affected.

Long-term low-emission development strategies (LT-LEDS)

Under the Paris Agreement and its accompanying decision, all countries are invited to communicate LT-LEDS by 2020, taking into account their common but differentiated responsibilities and respective capabilities, in light of different national circumstances.

Multilateral development bank (MDB)

An international financial institution chartered by multiple countries to support economic and social development in lower-income countries.

Nationally determined contributions (NDCs)

Submissions by Parties to the Paris Agreement that contain their stated ambitions to take climate change action towards achievement of the Agreement's long-term goal of limiting global temperature increase to well below 2°C, while pursuing efforts to limit the increase to 1.5°C. Parties are requested to communicate new or updated NDCs by 2020 and every five years thereafter.



Production gap

The discrepancy between governments' planned/projected fossil fuel production and global production levels consistent with limiting warming to 1.5°C or 2°C.

Stranded assets

Assets that suffer from unanticipated or premature write-offs or downward revaluations, or that are converted to liabilities. as the result of a low-carbon transition or other environment-related action.

Subsidy

A financial benefit accorded to a specific interest (e.g. an individual, organization, company, or sector) by a government or public body.

Abbreviations

AR6	Sixth Assessment Report	IEA	International Energy Agency				
Bcf	(from the IPCC) Billion cubic feet	IPCC	Intergovernmental Panel on Climate Change				
	Billion cubic meters	JETP	· ·				
Bcm			Just Energy Transition Partnership				
BECCS	Bioenergy with carbon capture	LNG	Liquefied natural gas				
	and storage	LT-LEDS	Long-term, low-emission				
CCS	Carbon capture and storage		development strategies				
CCUS	Carbon capture, utilization,	Mb/d	Million barrels per day				
	and storage	Mt	Million tonnes				
CDR	Carbon dioxide removal	NDC	Nationally determined contribution				
CO_2	Carbon dioxide	NZE	Net Zero by 2050 pathway for the				
CO ₂ eq	Carbon dioxide equivalent		energy sector (from the IEA)				
COP	Conference of the Parties	OECD	Organization for Economic				
	(to the UNFCCC)		Co-operation and Development				
°C	Degrees Celsius	PGR	Production Gap Report				
DACCS	Direct air carbon capture and storage	SOE	State-owned enterprise				
EJ	Exajoule	Tcm	Trillion cubic meters				
EU	European Union	UAE	United Arab Emirates				
G7	Group of Seven	UN	United Nations				
G20	Group of Twenty	UNFCCC	United Nations Framework				
GDP	Gross domestic product		Convention on Climate Change				
GHG	Greenhouse gas	UK	United Kingdom of Great Britain and Northern Ireland				
GPP	Government plans and projections	US	United States of America				
Gt	Gigatonne (billion tonnes)	00					
IAM	Integrated assessment model						

Foreword

Climate change has battered the world's most vulnerable for years. Now, wealthier nations and communities find themselves taking hits as heatwaves, droughts, wildfires and storms grow.



The whole world is clinging

to the handrails on a boat that is lurching through increasingly turbulent seas. Nobody is safe.

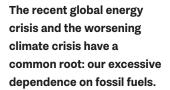
The escalating frequency and intensity of these events are a direct result of anthropogenic climate change, which is driven by humanity's addiction to fossil fuels. By committing to limiting global temperature rise through the Paris Agreement, governments have shown they understand this. They have shown they want to change.

Yet, as this report shows, the addiction to fossil fuels still has its claws deep in many nations. Governments are planning to produce, and the world is planning to consume, over double the amount of fossil fuels in 2030 than is consistent with the pathway to limiting global temperature rise to 1.5°C. These plans throw the global energy transition into question. They throw humanity's future into question. Governments must stop saying one thing and doing another, especially as it relates to the production and consumption of fossil fuels.

Powering economies with clean and efficient energy is the only way to end energy poverty and bring down emissions at the same time. Starting at COP28, nations must unite behind a managed and equitable phase-out of coal, oil and gas — to ease the turbulence ahead and benefit every person on this planet.

Inger Andersen

Executive Director United Nations Environment Programme



This root must now be severed to achieve real energy security and climate security. From the



latest IPCC report to the latest climate disaster headlines, the message is clear: Governments must lead a swift and just transition away from fossil fuels towards clean energy.

And yet as this year's report shows, the world's governments still, in aggregate, plan on increasing coal production out to 2030 and increasing oil and gas production out to at least 2050. Most have pledged net-zero emissions by mid-century: a necessary target, but one that can only become a reality if translated into concrete plans and actions to reduce production and use of coal, oil, and gas.

Wealthier countries that are less dependent on fossil fuels for livelihoods and revenues will need to reduce faster. Other countries will require support. And none want to act alone. That's why all eyes will be on governments as they convene in Dubai this December to take on the long-overdue work of phasing out fossil fuels fairly and equitably.

Måns Nilsson

Executive Director

Min Vily

Stockholm Environment Institute







Contents

Acknowledgements	İİ
Glossary	٧
Abbreviations	/i
Foreword	ii
Executive Summary	2
1. Introduction	0
2. The Production Gap	6
2.1 The fossil fuel production gap	
2.2 A breakdown of the government plans and projections (GPP) pathway 2	
2.3 Global coal, oil, and gas reduction pathways consistent with limiting warming to 1.5°C	
2.4 Policy implications I: why a global fossil fuel phase-out is needed to	
limit warming to 1.5°C	1
2.5 Policy implications II: why an equitable transition away from fossil fuels is important but at risk	\cap
2.6 Conclusions	
3. Government plans and policies for fossil fuel production 34	
China	
United States of America	
Russian Federation	
Saudi Arabia	
Australia	
Indonesia	
India	
Canada	
United Arab Emirates	
Qatar	
South Africa	
Norway	
Brazil	
Kazakhstan	
Kuwait	
Mexico	
Nigeria	
Colombia	
United Kingdom of Great Britain and Northern Ireland	
Germany	4
Poforonooc 9	7

Appendix available online

Executive Summary

Key Findings

Governments, in aggregate, still plan to produce more than double the amount of fossil fuels in 2030 than would be consistent with limiting warming to 1.5°C. The persistence of the global production gap puts a well-managed and equitable energy transition at risk.

Taken together, government plans and projections would lead to an increase in global coal production until 2030, and in global oil and gas production until at least 2050. This conflicts with government commitments under the Paris Agreement, and clashes with expectations that global demand for coal, oil, and gas will peak within this decade even without new policies.

Major producer countries have pledged to achieve net-zero emissions and launched initiatives to reduce emissions from fossil fuel production, but none have committed to reduce coal, oil, and gas production in line with limiting warming to 1.5°C.

Governments should be more transparent in their plans, projections, and support for fossil fuel production and how they align with national and international climate goals.

There is a strong need for governments to adopt near- and long-term reduction targets in fossil fuel production and use to complement other climate mitigation targets and to reduce the risks of stranded assets.

Given risks and uncertainties of carbon capture and storage and carbon dioxide removal, countries should aim for a near total phase-out of coal production and use by 2040 and a combined reduction in oil and gas production and use by three-quarters by 2050 from 2020 levels, at a minimum. The potential failure of these measures to develop at scale calls for an even more rapid global phase-out of all fossil fuels.

An equitable transition away from fossil fuel production must recognize countries' differentiated responsibilities and capabilities. Governments with greater transition capacity should aim for more ambitious reductions and help finance the transition processes in countries with limited capacities.

Executive Summary

Soon after the release of the 2021 Production Gap Report, governments agreed to accelerate efforts towards "the phasedown of unabated coal power" at the 26th Conference of the Parties (COP) to the United Nations Framework Convention on Climate Change (UNFCCC) in Glasgow. It was a significant milestone in the history of international climate governance: for the first time, an explicit reference to fossil fuels appeared in a COP decision text.

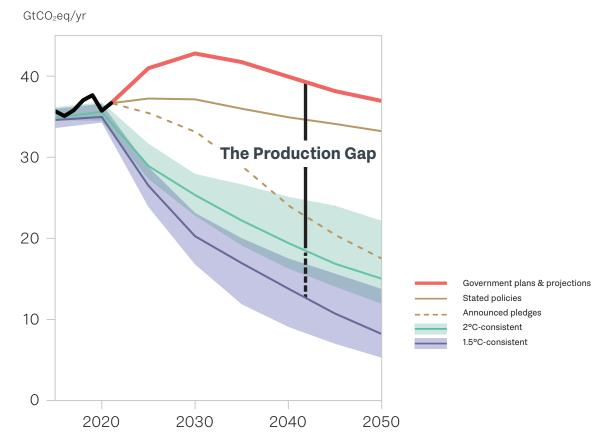
Yet since that time, the production and use of fossil fuels have reached record high levels. If global carbon dioxide (CO_2) emissions — of which close to 90% stem from fossil fuels — continue at the current pace, the world could exceed the remaining emissions budget compatible with a 50% chance of limiting long-term warming to 1.5°C by 2030.

Both global CO_2 emissions and fossil fuel production need to peak and swiftly decline to keep the Paris Agreement's temperature goal within reach. Informed by the latest scientific evidence, this report identifies global pathways for coal, oil, and gas production from now until 2050 that are consistent with this goal. It then assesses governments' plans, projections, and policies for fossil fuel production and how aligned — or misaligned — they are with respect to these pathways.

Figure ES.1

The fossil fuel production gap — the difference between governments' plans and projections and levels consistent with limiting warming to 1.5°C and 2°C, as expressed in units of greenhouse gas emissions from fossil fuel extraction and burning — remains large and expands over time. (See details in Chapter 2 and Figure 2.1.)

Global fossil fuel production



The report's main findings are as follows:

Since it was first quantified in 2019, the global production gap has remained largely unchanged. Despite encouraging signs of an emerging clean energy transition, the world's governments still plan to produce more than double the amount of fossil fuels in 2030 than would be consistent with limiting warming to 1.5°C.

The production gap is the difference between governments' planned fossil fuel production and global production levels consistent with limiting global warming to 1.5°C or 2°C. This year's production gap assessment features two major updates. First, the "government plans and projections" global pathway reflects how major fossilfuel-producing countries have adjusted their coal, oil, and gas production targets in light of developments since late 2021, including a global energy crisis and increased climate mitigation ambitions. Second, global pathways for fossil fuel production consistent with limiting warming to 1.5°C or 2°C have been updated using the new scenario database compiled for the Working Group III contribution to the Intergovernmental Panel on Climate Change (IPCC)'s Sixth Assessment Report (AR6).

The resulting analysis finds that, in aggregate, governments are planning on producing around 110% more fossil fuels in 2030 than would be consistent with limiting warming to 1.5°C, and 69% more than would be consistent with

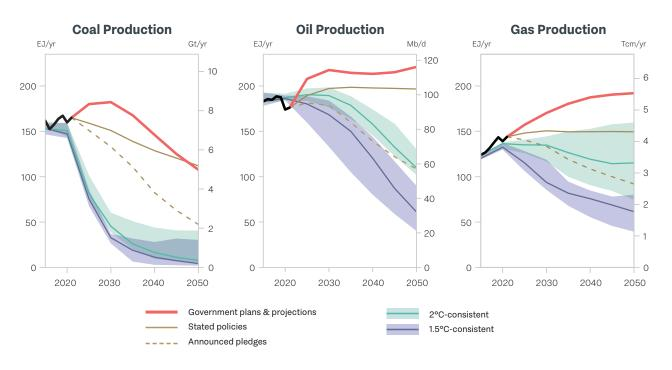
limiting warming to 2°C, as shown in Figure ES.1. The magnitude of the production gap is also projected to grow over time: by 2050, planned fossil fuel production is 350% and 150% above the levels consistent with limiting warming to 1.5°C or 2°C, respectively.

The global levels of fossil fuel production implied by governments' plans and projections, taken together, also exceed those implied by their stated climate mitigation policies and implied by their announced climate pledges as of September 2022, as modelled by the International Energy Agency. As discussed below, few countries have developed fossil fuel production projections that are aligned with their national climate goals or with limiting warming to 1.5°C.

Many major fossil-fuel-producing governments are still planning near-term increases in coal production and long-term increases in oil and gas production. In total, government plans and projections would lead to an increase in global production until 2030 for coal, and until at least 2050 for oil and gas, creating increasingly large production gaps over time.

To be consistent with limiting warming to 1.5°C, global coal, oil, and gas supply and demand must instead decline rapidly and substantially between now and mid-century. However, the increases estimated under the government plans and projections pathways would lead to global production levels in 2030 that are 460%, 29%, and 82%

Figure ES.2Government plans and projections would lead to an increase in global coal production until 2030, and in global oil and gas production until at least 2050. (See details in Chapter 2 and Figure 2.2.)



higher for coal, oil, and gas, respectively, than the median 1.5°C-consistent pathways, as shown in Figure ES.2. The disconnect between governments' fossil fuel production plans and their climate pledges is also apparent across all three fuels.

The size and nature of the global production gap also raise the question of how it can be closed in a managed and equitable way, especially given that countries are expected to uphold "the principle of equity and common but differentiated responsibilities and respective capabilities, in light of different national circumstances" under the UNFCCC framework.

As explored in the 2020 Production Gap Report and informed by emerging literature on this topic, an equitable transition should recognize that countries' circumstances differ widely depending on their financial and institutional capacity, as well as their level of socioeconomic dependence on fossil fuel production. Based on these principles, one might expect higher-income countries and those less dependent on fossil fuel production to lead the transition, while lower-capacity countries will require assistance and finance to pursue alternative low-carbon and climate-resilient development pathways.

However, the combined levels of coal, oil, and gas production being planned/projected by 10 high-income countries alone would already exceed 1.5°C-consistent pathways for each fuel by 2040. Similarly, the trajectories of oil and gas production being planned and projected by 12 countries with relatively lower levels of economic dependence on their production would exceed the respective 1.5°C-consistent pathways by 2040 (see Section 2.5). Without active dialogue and engagement between higher- and lower-income countries, these inequities may continue to exist and to erode trust in global cooperation on climate action.

In addition to government plans and projections for fossil fuel production that inform the global production gap analysis in Chapter 2, this report also reviews, in Chapter 3, the climate ambitions and fossil fuel production policies and strategies of 20 major producer countries: Australia, Brazil, Canada, China, Colombia, Germany, India, Indonesia, Kazakhstan, Kuwait, Mexico, Nigeria, Norway, Qatar, the Russian Federation, Saudi Arabia, South Africa, the United Arab Emirates, the United Kingdom of Great Britain and Northern Ireland (UK), and the United States of America (US). Altogether, these countries account for 82% of production and 73% of consumption of the world's fossil fuel supply. The status of discourses and policies towards a managed and equitable transition away from fossil fuel production in these countries is also evaluated.

While 17 of the 20 countries profiled have pledged to achieve net-zero emissions, and many have launched initiatives to reduce emissions from fossil fuel production activities, most continue to promote, subsidize, support, and plan on the expansion of fossil fuel production. None have committed to reduce coal, oil, and gas production in line with limiting warming to 1.5°C.

As shown in Table ES.1, some countries are planning on increasing their coal production until 2030, banking on continued and growing domestic and international coal markets. Meanwhile, the majority of oil and gas producers anticipate increasing their production between 2021 and 2030, and some until 2050.

The war in Ukraine, the ensuing pressures on global energy supply, and record high prices for internationally traded gas have further spurred plans for and investment in liquefied natural gas infrastructure by exporters and importers alike. Many countries are promoting gas as a "bridge" or "transition" fuel, but with no apparent plans to transition away from it. Eight countries profiled in Chapter 3 project relatively flat or increasing gas production from 2021 until 2035-2050. However, gas could hinder or delay the transition to renewable energy systems by locking in fossil-fuel-based systems and institutions. Moreover, despite some local air pollution benefits when substituting for coal, advances in the quantification of methane leakage along the gas supply chain have substantially reduced the expected climate benefits of replacing coal with gas (see Chapter 3).

In recent years, many governments have launched initiatives to reduce emissions from fossil fuel production activities. As shown in Table ES.1. 14 of the 20 countries profiled in Chapter 3 have signed onto the Global Methane Pledge to collectively reduce global methane emissions from all sources by 30% by 2030 compared to 2020 levels. Six major oil- and gas-producing countries, all of which are among the 20 profiled in Chapter 3, have also launched the Net Zero Producers Forum aimed at reducing emissions from the sector. Such efforts, while important, are also deeply insufficient. In the pathways consistent with limiting warming to 1.5°C explored in this report, global methane emissions from the energy sector decline by more than 60% between 2020 and 2030. Furthermore, and perhaps most importantly, these initiatives fail to recognize that reducing fossil fuel production itself is also needed to limit warming to 1.5°C.

Table ES.1

A large majority of countries profiled in this report have made net-zero pledges and signed onto the Global Methane Pledge and the Glasgow Statement on international finance. Most are also planning to increase oil and gas production, and some are planning to increase coal production, until 2030. (See details in Chapter 3 and Tables 3.2-3.3.)

Country	Status of national net-zero commitment;	Signatory of Global Methane	Signatory of Glasgow	Planned change in annual fossil fuel production for 2030 relative to 2021 (EJ)				
	net-zero target year	Pledge	Statement	Coal	Oil	Gas		
Australia	In law 2050	~		0.2	Op	0.7		
Brazil	NDC objective 2050	~		No data	5.2	1.0 ^d		
Canada	In law 2050	✓	✓	No data	3.0	0.6		
China	NDC objective 2060			5.3	0	2.6		
Colombia	In law 2050	~		1.7	0.1	0		
Germany	In law 2045	✓	✓	0.5	0	0.1		
India	NDC objective 2070			10.7	No data	No data		
Indonesia	In strategy document 2060	✓		2.5	0.2	1.1		
Kazakhstan	In strategy document 2060			0.2	0.4	0.1 ^d		
Kuwait	Political pledge 2050 (oil & gas sector) 2060 (rest of economy)	✓		No production	2.1	0.1		
Mexico	No commitment	✓		No data	1.4	0.6		
Nigeria	In law 2060	✓		No data	1.3	2.6 ^d		
Norway	No commitment ^a	~		No data	0.5	0.3		
Qatar	No commitment			No production	No data	3.9°		
Russian Federation	In strategy document 2060			3.2	2.9	3.3		
Saudi Arabia	Political pledge 2060	~		No production	5.5	1.3		
South Africa	In strategy document 2050			No data	No data	No data		
UAE	NDC objective 2050	~		No production	1.8°	0.4 ^b		
UK	In law 2050	~	✓	No data	0.7	0.6		
US	In policy document 2050	✓	✓	5.1	5.2	2.5		

Norway has committed to a "low-emission society" by 2050 in its 2018 Climate Change Act, with 90–95% emission reduction targets.
 Planned change for 2028, furthest year for which data is available.

Sources: Net Zero Tracker (2023) and own analyses (see Chapter 3).

 $^{^{\}circ}\,\,$ Planned change for 2027, furthest year for which data is available.

^d Excluding gas that is re-injected, consumed by producers, and/or flared.

Governments should be more transparent in their plans, projections, and support for fossil fuel production and how they align with national and international climate goals.

Governments play a central role in setting the direction of future fossil fuel production. State-owned entities control half of global production for oil and gas and over half for coal. Governments' existing targets, policies, and support for fossil fuel production help to influence, legitimize, and enable continued investments in domestic and international fossil fuel projects, which are undermining the transition to renewable energy and global climate mitigation efforts. At the same time, many fossil fuel projects planned and under development are now at risk of becoming stranded assets as the world decarbonizes and global demand for coal, oil, and gas are expected to peak and decline within this decade, even without additional policies.

Nevertheless, there are some encouraging signs of movement. Thirty-four countries, including four profiled in Chapter 3 (Table ES.1), have signed onto the Glasgow Statement on International Public Support for the Clean Energy Transition to end international public financing for "unabated" fossil fuel projects by the end of 2022 and to redirect investments into clean energy. It is important to note though that while the term "unabated" (see Box 2.1) is being increasingly used in policy commitments related

to fossil fuel reductions, it is often highly contested, poorly defined, and open to interpretation regarding the required rate of carbon capture for abatement.

Since the 2021 Production Gap Report, two more countries (Canada and China) — in addition to Germany and Indonesia — have begun to develop scenarios for domestic fossil fuel production that are consistent with national or global net-zero or carbon-neutrality targets. Meanwhile, discourses on just transitions for fossil-fuel-dependent workers and economies are advancing in many countries, though these are still mostly limited to coal-fired power generation. Among the 20 countries profiled, Colombia recently signed on to an international initiative targeted at phasing out fossil fuel production (see Table 3.2).

There is a need for governments to adopt both nearand long-term reduction targets for fossil fuel production and use to complement other climate mitigation benchmarks and reduce the risks of stranded assets. Countries with greater transition capacity should aim for faster reductions than the global average.

The current misalignment of climate ambitions and fossil fuel production plans undermines efforts to reduce fossil fuel use and emissions by sending mixed signals about countries' intentions and priorities and by locking in new fossil fuel production infrastructure that will make the



energy transition more costly, difficult, and disruptive. The almost-exclusive focus of climate policy on the demand for fossil fuels and on the territorial emissions associated with their combustion over the past decades has proven to be insufficient. Ultimately, the global energy landscape is shaped by both demand and supply. A well-managed energy transition will thus require plans and actions to reduce both fossil fuel production and consumption in a coordinated fashion.

Combining targets and policies to actively phase out fossil fuel production with other important climate mitigation and just transition measures — such as reducing fossil fuel consumption, expanding renewable energy, reducing methane emissions from all sources, and targeting investments and social protection for affected communities can reduce the costs of decarbonization, promote policy coherence, and ensure that renewables replace, rather than add to, fossil fuel energy.

The long-term, cost-optimized mitigation scenarios selected and analysed in this report from the IPCC AR6 database suggest that, to limit warming to 1.5°C, global coal, oil, and gas production should decline rapidly and substantially between now and mid-century, in parallel with other key mitigation strategies.

The selected scenarios differ substantially with respect to their reliance on carbon capture and storage (CCS) and carbon dioxide removal (CDR). The median 1.5°C-consistent global fossil fuel production pathways shown in Figures ES.1-ES.2 assume that, by mid-century, 2.1 billion tonnes of CO₂ per year (GtCO₂/yr) of fossil-fuel-combustion emissions will be captured and stored, 2.2 GtCO₂/yr of atmospheric CO₂ will be sequestered by conventional land-based CDR methods (afforestation, reforestation, and management of existing forests), and over 3 GtCO₂/yr will be sequestered by novel CDR methods (CCS coupled to bioenergy or direct air capture), on average.

However, there are large uncertainties in the technical, economic, and institutional feasibility of developing and deploying novel CDR and fossil-CCS technologies at the extensive scale envisioned in these scenarios. Around 80% of pilot CCS projects over the last 30 years have failed, with annual capacity from operational projects resulting in dedicated CO₂ storage currently amounting to less than 0.01 GtCO₂/yr (see Section 2.4). There are also widespread concerns around the potential negative impacts arising from extensive land-use for conventional or novel CDR, which could affect biodiversity, food security, and the rights of Indigenous peoples and traditional land users.


Given risks and uncertainties of CCS and CDR, countries should aim for a near total phase-out of coal production and use by 2040 and a combined reduction in oil and gas production and use by three-quarters by 2050 from 2020 levels, at a minimum. The potential failure of these measures to become sufficiently viable at scale, the non-climatic near-term harms of fossil fuels, and other lines of evidence, call for an even more rapid global phase-out of all fossil fuels.

While the above reduction targets are derived from 1.5°C-consistent scenarios that align with taking a precautionary approach to limiting reliance on CCS and CDR, they still assume that these measures will become available at scale to some degree (see Section 2.4). Ultimately, the pace and extent of the required reductions in global coal, oil, and gas production will also depend on many normative and values-based choices. For example, one mitigation scenario that relies only on conventional CDR and no CCS coupled to fossil fuels, bioenergy, or direct air capture sees reductions in global oil and gas production of 90% and 85%, respectively, between 2020 and 2050.

There are additional compelling reasons to strive for an even faster global phase-out of all fossil fuels. Research has found that the committed emissions of CO2 expected to occur over the lifetime of existing fossil-fuel-producing infrastructure already exceed the remaining carbon budget for a 50% chance of limiting warming to 1.5°C by 2100. This implies that no new coal mines and oil and gas fields can be developed unless existing infrastructure is retired early, a task that is hard to achieve in practice.

Moreover, fossil fuel extraction and burning are associated with many near-term and localized non-climatic social, economic, and environmental harms that are rarely accounted for in climate mitigation scenarios, including the ones analysed in this report (see Section 2.4).

Continued production and use of coal, oil, and gas are not compatible with a safe and livable future. Achieving net-zero CO₂ emissions by 2050 requires governments to commit to, plan for, and implement global reductions in the production of all fossil fuels alongside other climate mitigation actions, beginning now.



1

Introduction



1. Introduction

For over a century, energy from fossil fuels has helped to deliver jobs, revenue, and economic growth around the world. Consequently, most governments view coal, oil, and gas as sources of geopolitical power, energy security, and development. Forgoing such resources — as will be necessary to retain a liveable climate — is neither easy nor conventional. Thus, it is not surprising that many governments continue to support, finance, and expand fossil fuel production. However, such policies are irreconcilable with global climate commitments and the plummeting cost of renewable energy. Amid growing calls from citizens and scientists for a fossil-fuel-free future, it is important for governments to recognize that while energy is essential to the fabric of society, fossil fuels are not.

This report examines how governments — particularly those responsible for producing much of the world's coal, oil, and gas — are reckoning with the need to rapidly transition away from fossil fuel production. While the global energy landscape is shaped by both demand and supply, this report series focuses on the latter, given its notable absence in national and international climate policymaking until recent years. The report assesses governments' plans and projections for coal, oil, and gas production and the extent to which, taken together, they exceed levels consistent with the Paris Agreement's goal of "holding the increase in global average temperature to well below 2°C above pre-industrial levels and pursuing efforts to limit the temperature increase to 1.5°C above pre-industrial levels" (Paris Agreement, 2015, art. 2.1). This misalignment, referred to as the "production gap", is a metric that this report series has tracked since 2019.

In the two years since the last report was released, the global energy landscape has shifted significantly. On top of supply chain disruptions — in part due to extreme weather events and a rapid economic rebound following the COVID-19 pandemic — the outbreak of war in Ukraine catalysed a global energy crisis and a global food crisis (IEA, 2023c). Oil prices rose to almost USD 140 per barrel, a level last seen in 2008 (Brower, 2022). These developments prompted countries to rethink their energy plans, bringing the geopolitical risks of fossil fuel dependence into sharp focus. Energy security emerged as a top policy concern for many countries, especially those reliant on fossil fuel imports or facing growing energy needs.

On the one hand, oil and gas companies increased their upstream investments by 39% to nearly USD 500 billion in 2022 worldwide, the highest level since 2014 (IEF & S&P Global, 2023). Some major energy companies have abandoned or slowed plans to reduce oil and gas production and shift investments towards renewables (Bousso & Adomaitis, 2023; Reed, 2023; Visavadia, 2023).



On the other hand, the energy crisis has helped to accelerate the broader transition to clean sources. For example, the global pace of vehicle electrification has vastly exceeded prior expectations (IEA, 2023b). In Europe, renewable power capacity is expected to double over the 2022-2027 period (IEA, 2023c). Australia and the United States of America passed landmark climate laws in 2022, China is on track to double its wind and solar energy capacity by 2025 instead of 2030, and India earmarked over USD 4 billion for clean energy in its national budget (Mei et al., 2023; REN21, 2023). Since 2021, several Just Energy Transition Partnerships (JETPs) have been launched, with wealthier governments committing tens of billions of US dollars to support the shift away from fossil fuels in four emerging and developing countries (see Box 3.2). Thirty-four countries and five public finance institutions have committed to end international public finance for fossil fuels and prioritize clean energy (see Chapter 3).

Despite these encouraging signs, the overall size of the production gap, particularly out to 2030, has not discernibly changed since the first assessment in 2019.



Governments offer various rationales for continuing to support and expand fossil fuel production: meeting expected demand; reducing dependency and foreign exchange costs on imports; generating revenue for government services through taxes and royalties; following through on legal obligations under existing statutes and treaties; or confidence in winning out as one of the last producers in a dwindling market. Some also argue that producing their country's oil and gas with relatively lower upstream emissions will lead to an overall reduction in global greenhouse gas (GHG) emissions. However, research shows that curtailing production of fossil fuels, especially oil, will reduce global consumption and thereby also reduce global GHG emissions, regardless of who the producer is and after accounting for substitution by other producers (Erickson & Lazarus, 2018; Prest et al., 2023).

While these rationales for supporting fossil fuels may have merit in some limited circumstances, wide adoption of such policies results in the persistent production gap identified in this report. This gap "locks in" unsustainable levels of fossil fuel production that impede the energy transition and undermine climate goals in the near term. In the longer term, economies and communities risk seeing costly fossil fuel investments turn into liabilities, as markets

for coal, oil, and gas shrink and prices drop (Mercure et al., 2018). The president of COP28 and head of the United Arab Emirates' national oil company has acknowledged that "phasing down fossil fuels is inevitable and essential" (Alkousaa, 2023).

Indeed, all fossil fuels must be effectively phased out to secure a safe and liveable future. The scientific evidence on this is clear. The production and use of fossil fuels are the predominant driver of the climate emergency, accounting for close to 90% of human-made carbon dioxide (CO_2) emissions (Friedlingstein et al., 2022). If global GHG emissions continue at current levels, the remaining "carbon budget" of allowable emissions for a 50% chance of limiting warming to 1.5°C is likely to be exceeded by 2030 (Forster et al., 2023).

Furthermore, the CO_2 emissions expected to occur over the lifetime of existing fossil fuel infrastructure already exceeds the remaining 1.5°C carbon budget (IPCC, 2023; Tong et al., 2019; Trout et al., 2022). This leaves no room for new coal mines, oil and gas fields, or fossil-fuel-burning power plants, unless existing infrastructure is retired early (IEA, 2022).

Finally, carbon capture and storage (CCS) technologies which can be coupled to fossil fuel combustion to reduce CO₂ emissions, or coupled to bioenergy or direct air capture to remove CO₂ from the atmosphere — could play a role in addressing residual emissions for hard-to-transition sectors. However, they are not a free pass to carry on with business as usual. Even if all CCS facilities planned and under development worldwide become operational, only around 0.25 GtCO2 would be captured in 2030 (IEA, 2023a), less than 1% of 2022 global CO2 emissions (Liu et al., 2023). The track record for CCS deployment has been poor to date, with around 80% of pilot projects ending in failure over the past 30 years (Wang et al., 2021). Counting on these largely unproven and relatively costly technologies being rolled out at scale is thus a potentially risky and dangerous strategy.

Beyond climate, there are many other social, economic, and environmental reasons to accelerate the phase-out of fossil fuel production. The extraction and distribution of coal, oil, and gas are associated with toxic pollution and harms to public health, human rights violations and environmental injustices, and ecosystem degradation and biodiversity loss. The adverse impacts on communities living near oil and gas extraction "sacrifice zones", where they are exposed to routine flaring and other sources of air and water pollution, have been documented from the shale fields of the US to the Niger Delta of Nigeria, with studies showing increased risks of pre-term birth, respiratory and skin diseases, cancer, and premature death (Clark et al., 2022; Cushing et al., 2020; Nwosisi et al., 2021). The communities exposed to these harmful impacts are often Indigenous people, communities of colour, or low-wealth

communities (Donaghy et al., 2023; Gonzalez et al., 2023). Over the past decade, at least 1,733 land and environmental defenders, many of whom are from Indigenous communities, have been killed while trying to protect their land from extractive industries (Global Witness, 2022). Furthermore, while fossil fuel extraction can result in economic and development benefits, they are not guaranteed. Dependency on oil and gas production and export has deepened the indebtedness, corruption, and instability of many lower- and middle-income countries (Frynas & Buur, 2020; Gaventa, 2021; Ross, 2012).

While countries have signed on to numerous climate targets and initiatives to reduce emissions and promote clean energy, few have agreed to limit fossil fuel expansion, or supported initiatives to manage its decline, beyond committing to phase down "unabated" coal power. Over 100 countries have now pledged or proposed net-zero emissions targets and also endorsed the Global Methane Pledge to cut methane emissions by 30% from 2020 to 2030, while 48 countries are part of the Powering Past Coal Alliance (Net Zero Tracker, 2023; US Department of State, 2022). Furthermore, the COP28 presidency is advancing new targets, including tripling renewable energy capacity and doubling energy efficiency and hydrogen production by 2030, as well as ending the use of "unabated" fossil fuels by mid-century (Al Jaber, 2023; Civillini, 2023; Reuters & Lo, 2023). To date, only about a dozen countries are members or endorsers of two initiatives to facilitate the managed phase-out of fossil fuel production: the Beyond Oil and Gas Alliance or the Fossil Fuel Non-Proliferation Treaty. Except for Colombia, the world's top 35 fossil fuel producers are not among these countries.



Given the persistence of the production gap, and the urgency of limiting climate damages, now is the time for countries to acknowledge that focusing on emissions alone is insufficient. As this report and other analyses show, the production of fossil fuels must also decline at a rapid pace (see Chapter 2). Planning for a well-managed decline in the production of, and reliance on, fossil fuels is critical to ensuring an effective and equitable energy transition. Key steps in that direction are for countries to increase their investments in renewable energy and to align their fossil fuel production plans and projections with the Paris Agreement's temperature goal, as well as with their own net-zero commitments. As discussed in this report, several major fossil fuel producers have begun to develop such production projections. While still limited to scenario exercises at this stage, they nonetheless signal change and provide a positive example that other countries can follow.

Progress here would pave the way towards implementing ambitious and concrete policies for a just transition away from fossil fuels. Countries can restrict the development of new oil and gas fields and new coal mines, redirect subsidies, adopt near- and long-term targets to reduce the production and use of coal, oil, and gas, and provide support to affected communities and workers. Reduction targets for fossil fuel production can serve as an important complement to existing emissions reduction goals. However, as with tackling climate change itself, phasing out fossil fuels is a collective problem that requires governments to cooperate — a particular challenge given the highly competitive nature of international fossil fuel markets, the incentives to increase production, and countries' differentiated responsibilities and capacities to transition (Kartha et al., 2018; Pye et al., 2020).

As discussed in the 2020 Production Gap Report and elsewhere, not all countries can phase out fossil fuels at the same pace. Countries that have higher financial and institutional capacity and are less dependent on fossil fuel production can transition most rapidly, while those with lower capacity and higher dependence will require greater international support. They will require assistance and finance to pursue alternative development models, which can help break cycles of fossil fuel dependency

and indebtedness, and forge new, climate-resilient paths to prosperity (Sokona et al., 2023; Steadman et al., 2023; Winkler et al., 2022). The recently launched JETPs, which span long-time coal-dependent and coal-exporting countries (Indonesia and South Africa) as well as a potential emerging oil and gas producer (Senegal), are an important innovation in this direction (See Box 3.2).

Finally, closing the production gap will require transparent, verifiable, and consistent information on countries' plans and support for fossil fuel production. As underscored in the 2021 Production Gap Report, such information is currently incomplete, inconsistent, and scattered; instead, governments should share this information as part of their regular reporting under the United Nations Framework Convention on Climate Change.

The impacts of climate change, long predicted by scientists, are now manifesting and wreaking havoc in every corner of the planet. The fast-shrinking carbon budget means that all countries must rapidly diversify or leapfrog their energy needs and economies away from fossil fuels (CSO Equity Review, 2021; Dubash, 2023; Sokona et al., 2023). The task is unprecedented but not impossible (IPCC, 2022). It will require political will, determined implementation, and international cooperation, especially to provide support to lower-income countries. As a starting point, governments should name and confront the challenge at COP28 and beyond: the need to phase out all fossil fuels, starting now.

The remainder of this year's report is split across two chapters. Chapter 2 provides an updated assessment of the global production gap and explores the global coal, oil, and gas reduction pathways that would be consistent with the Paris Agreement's long-term temperature goal. Chapter 3 homes in on 20 major fossil-fuel-producing countries, profiling their governments' climate ambitions and existing plans, policies, and strategies that support fossil fuel production or the transition away from it.

While forgoing fossil resources will not be easy — and for many countries there is disappointingly little to report on transition plans — it will be essential if we are to avoid the worst impacts of the climate crisis.



2

The Production Gap

Key Messages

In aggregate, governments plan to produce, in 2030, around 110% more fossil fuels than would be consistent with limiting warming to 1.5°C (i.e. more than double), and 69% more than would be consistent with limiting warming to 2°C. These global production gaps grow wider out to 2050.

Government plans and projections would lead to an increase in global coal production until 2030, and in global oil and gas production until at least 2050. These production levels correspond in 2030 to 460% more coal, 29% more oil, and 82% more gas than global levels consistent with limiting warming to 1.5°C.

For each fossil fuel, the combined levels of production being planned by 10 high-income countries alone would already exceed global 1.5°C-consistent pathways by 2040, putting an equitable transition at risk.

Cost-optimized mitigation scenarios suggest that, to limit warming to 1.5°C, global coal, oil, and gas production and use should decline rapidly and substantially, starting now, alongside other key mitigation strategies such as expanding renewable energy and reducing methane emissions from all sources.

There is a strong need for governments to establish near- and long-term reduction targets for fossil fuel production and use to complement other climate mitigation benchmarks and reduce the risks of stranded assets. Countries with greater transition capacity should aim for faster reductions than the global average.

Given risks and uncertainties of carbon capture and storage and carbon dioxide removal, countries should at a minimum aim for a near total phase-out of coal production and use by 2040 and a combined reduction in oil and gas production and use by three-quarters by 2050 from 2020 levels. The potential failure of these measures to develop at scale calls for an even more rapid global phase-out of all fossil fuels.

2. The Production Gap

Since the release of the 2021 Production Gap Report, the political landscape for fossil fuels has begun to shift. After decades of negotiations, the first direct call to address fossil fuels made it into a cover decision text of the Conference of Parties (COP) to the United Nations Framework Convention on Climate Change (UNFCCC). At COP26 in late 2021, governments committed to accelerate efforts towards "the phasedown of unabated coal power and phase-out of inefficient fossil fuel subsidies", though they did not agree to address oil and gas or the production of fossil fuels (UNFCCC, 2021).

The 2022-2023 global energy crisis subsequently highlighted the geopolitical risks of fossil fuel dependence, helping to fast-track the deployment of renewable technologies and to bring peak coal, oil, and gas demand into sight (IEA, 2023c). At the same time, global fossilfuel-derived carbon dioxide (CO₂) emissions reached a record high in 2022 (Friedlingstein et al., 2022). And although the disconnect between the continued expansion of fossil fuels and climate mitigation ambition is gaining increasing visibility and attention, few national governments are committing to and planning for a managed reduction of coal, oil, and gas production in line with a net-zero future.

This chapter assesses the collective implications of governments' national outlooks for fossil fuel production between now and 2050 at a global level. Section 2.1 quantifies the fossil fuel production gap: the discrepancy between the global levels of fossil fuel production implied by government plans and projections and the levels consistent with limiting global warming to 1.5°C or 2°C. This represents a comprehensive re-analysis of the production gap that incorporates updated government projections as well as new mitigation scenarios assembled in the Working Group III (WGIII) contribution to the Intergovernmental Panel on Climate Change (IPCC)'s Sixth Assessment Report (AR6) (IPCC, 2022). Section 2.2 discusses the major trends and drivers of the gap and how it has changed compared to the 2021 assessment. Explored next in Section 2.3 are the global reduction pathways of coal, oil, and gas production that would be consistent with limiting warming to 1.5°C, including their sensitivity to the success of other climate mitigation measures. Section 2.4 then explores the policy implications of these findings and other lines of evidence to derive recommended global reduction targets for fossil fuel production. Section 2.5 ends with a discussion of why an equitable transition away from fossil fuel production is at risk.



2.1 The fossil fuel production gap

The analysis of the global production gap rests on the determination of two elements. The first is the pathway of fossil fuel production implied by the plans and projections of national governments. The second is the pathway of fossil fuel production consistent with the Paris Agreement's goal of "holding the increase in global average temperature to well below 2°C above pre-industrial levels and pursuing efforts to limit the temperature increase to 1.5°C" (Paris Agreement, 2015, art. 2.1).

The first element relies on a compilation of government plans and projections for future fossil fuel production. featuring the most recent national outlooks from 19 of the 20 major fossil-fuel-producer countries individually profiled in Chapter 3 (outlooks for South Africa were not available) as of August 2023. Together, these 19 countries accounted for around 80% of global fossil fuel production, on a primary energy basis, in 2021. Their combined production trajectories are scaled up to a global estimate, based on these countries' projected future shares of global production (see Section 2.2 and the report's Appendix, available online). The result is the estimated global "government plans and projections" (GPP) pathway.2 This updated GPP pathway therefore reflects — to the varying

Coal, oil, gas production can be quantified in terms of physical units (e.g. barrels of oil), the amount of contained energy (e.g. exajoules), or the amount of greenhouse gases released during production activities and combustion. Primary energy represents the amount of energy that can be harvested directly from fossil fuels prior to any conversion.

extent captured within each of the underlying projections — how these governments have adjusted their fossil fuel production targets in light of the evolving global energy landscape, national and international fossil fuel demand expectations, climate mitigation policies and pledges, and other factors.³

The second element — pathways for global fossil fuel production consistent with the Paris Agreement's temperature goal — is derived from long-term greenhouse gas (GHG) mitigation scenarios generated by process-based integrated assessment models (IAMs).4 This analysis relies on the mitigation scenarios compiled by the IPCC AR6 WGIII, focusing on two scenario categories: "C1", which limits warming to 1.5°C in 2100 with a likelihood greater than 50%, with no or limited overshoot throughout the 21st century;5 and "C3", which limits peak warming throughout the 21st century to 2°C with a likelihood greater than 67% (Byers et al., 2022; IPCC, 2022). One of the modelled outputs of these scenarios is "primary energy supply" from coal, oil, and gas. Since this variable typically accounts for both energy and non-energy uses of fossil fuels (see Appendix), it is interpreted as total fossil fuel production intended for all uses.

There are a wide variety of modelling approaches and assumptions underlying different C1 and C3 scenarios, which have important implications for the resulting fossil fuel reduction pathways (Achakulwisut et al., 2023). Consequently, a three-step scenario-selection approach has been developed and applied here.

First, the majority of the AR6-assessed scenarios rely on extensive carbon dioxide removal (CDR), mostly through bioenergy combined with carbon capture and storage (BECCS) and afforestation/reforestation (A/R) (Creutzig et al., 2021; Fuss et al., 2018). Based on a systematic literature review, Fuss et al. (2018) estimated upper "sustainable" limits of 5 billion tonnes of CO₂ per year (GtCO₂/yr)

for BECCS and 3.6 $\rm GtCO_2/yr$ for A/R by mid-century, due to their negative side-effects such as competition for land and loss of biodiversity. Thus, C1 and C3 scenarios relying on BECCS and A/R exceeding these levels were excluded.

Second, most IAMs do not adequately capture real-world constraints on regional CO₂ storage potential and injection rates, which influence model reliance on CCS coupled to fossil fuel use (fossil-CCS), BECCS, and direct air carbon capture and storage (DACCS) (Grant et al., 2022). Therefore, a mid-century limit of 8.6 GtCO₂/yr for total CCS has also been imposed, based on the "investable" CCS potential as estimated by Grant et al. (2022) when accounting for real-world financial, contractual, and institutional constraints.

Finally, scenarios have been selected only if they feature immediate rather than delayed climate action,⁶ and if they are compatible with achieving net-zero GHG emissions by 2100. Reaching net-zero GHGs will lead to declining long-term temperatures, which can limit the long-term impacts of climate change (IPCC, 2023). The selected 36 C1 scenarios are classified as "1.5°C-consistent" and the 64 C3 scenarios as "2°C-consistent", in keeping with previous editions of the Production Gap Reports to define pathways consistent with two different temperature outcomes (SEI et al., 2019, 2020, 2021). (See detailed methods in the Appendix; and see Box 2.1 for CCS, CDR, and abatement terminology.)

The "1.5°C-consistent" set is arguably most aligned with the Paris Agreement's long-term temperature goal and its other objectives based on the rationale and interpretation proposed by Schleussner et al. (2022), while the "2°C consistent" set is arguably not compatible with limiting warming to "well below" 2°C and does not align with the 1.5°C temperature limit. Given this, the 2021 Glasgow Climate Pact's emphasis on the 1.5°C limit, and the significant amplification of adverse climate impacts at 2°C

² The GPP pathway was called the "countries' plans and projections (CPP)" pathway in the 2021 Production Gap Report.

There are varying levels of detail, certainty, and intent associated with fossil fuel production targets published by governments and affiliated institutions. These targets are collectively referred to here as "plans and projections". Governments take a variety of factors into consideration in assembling these plans and projections, including the state of each country's fossil fuel reserves, the evolution of technologies and costs of extraction, the presence of subsidies and regulations, foreseeable dynamics of domestic and international demand, and/or national and international climate mitigation ambitions. Where available, the over-arching assumptions underlying a given country's projections are described in each of the country profiles featured in Chapter 3 or in the Appendix.

⁴ Process-based IAMs project cost-optimized mitigation pathways under what-if assumptions or subject to pre-defined outcomes such as carbon budget constraints consistent with limiting global warming to 1.5°C with a certain likelihood, through modelling linkages and trade-offs between energy, land use, climate, economy, and development (Wilson et al., 2021).

⁵ C1 scenarios also limit peak warming to 2°C throughout the 21st century with close to, or more than, 90% likelihood (IPCC, 2022). C2 scenarios, which limit warming to 1.5°C in 2100 with a likelihood greater than 50% but exhibit high overshoot (i.e. exceeding 1.5°C by 0.1°C-0.3°C for up to several decades), are excluded from this analysis, given their extensive reliance on long-term carbon dioxide removal: see Section 2.4.

⁶ Some scenarios in the AR6 database are designed to follow current policies or NDCs out to 2030 before starting globally coordinated mitigation. These scenarios therefore do not truly explore cost-effective pathways to limit warming to a given temperature with action starting as soon as possible. Such "delayed action" scenarios are excluded, leaving only scenarios that give the models full flexibility on the timing and extent of reductions in fossil fuel production.

relative to 1.5°C of warming (IPCC, 2018; UNFCCC, 2021), this report primarily focuses on results with respect to the 1.5°C-consistent pathways.

The production gap is the difference between the global level of fossil fuel production under the GPP pathway and that under the 1.5°C- or 2°C-consistent pathway in any given year, as shown in Figures 2.1 and 2.2 and summarized in Table 2.1. Two other global production pathways are shown in these figures: the pathway implied by governments' stated climate mitigation policies and

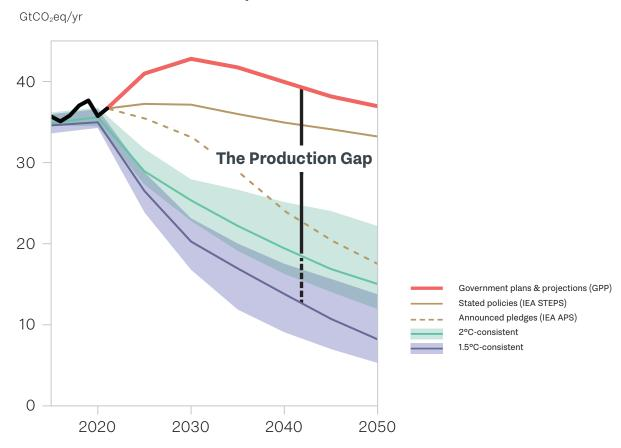
the pathway implied by governments' announced climate pledges, both as of September 2022, as modelled by the International Energy Agency (IEA, 2022c).8

In Figure 2.1, the production gap is denominated in billions of tonnes of CO₂ equivalent (GtCO₂eq), representing the amount of GHG emissions expected to be released from the production and combustion of extracted coal, oil, and gas. 9,10 As shown, governments are planning on producing, in 2030, more than double the amount of fossil fuels than would be consistent with the median 1.5°C pathway

Figure 2.1

Global fossil fuel production under five pathways from 2015 to 2050, denominated in units of billion tonnes of CO2 equivalent per year $(GtCO_2eq/yr)$ — the amount of GHG emissions expected to be released from the production and combustion of extracted coal, oil, and gas. For the 1.5°C- and 2°C-consistent pathways, the median and 25th-75th percentile range (shaded) of all selected scenarios are shown. The black trend line shows historical 2015-2021 annual production; all other pathways are plotted at 5-year resolution.

Global fossil fuel production



The Paris Agreement does not provide a precise definition of what "well below 2°C" means and how these temperature limits should be used in climate policymaking (Rogelj et al., 2017; Schleussner et al., 2016). However, it has been interpreted as limiting peak warming to below 2°C with >90% likelihood (Schleussner et al., 2022), which translates to being "very likely" to limit warming to 2°C in IPCC uncertainty language. This is higher than the 67% probability that the 2°C-consistent scenarios achieve

The IEA's Stated Policies Scenario (STEPS) is "based on a detailed sector-by-sector review of the policies and measures that are actually in place or under development". The Announced Pledges Scenario (APS) "assumes that governments will meet, in full and on time, all of the climate-related commitments that they have announced, including longer term net-zero emissions targets and pledges in nationally determined contribution (NDCs), as well as commitments in related areas such as energy access"

(i.e. around 110% more), and 69% more than would be consistent with the median 2°C pathway. These percentages translate to production gaps of 22 GtCO₂eq and 17 GtCO₂eq, respectively. The magnitude of the production gap is projected to increase over time, reaching around 29 GtCO₂eq and 22 GtCO₂eq, respectively, in 2050.

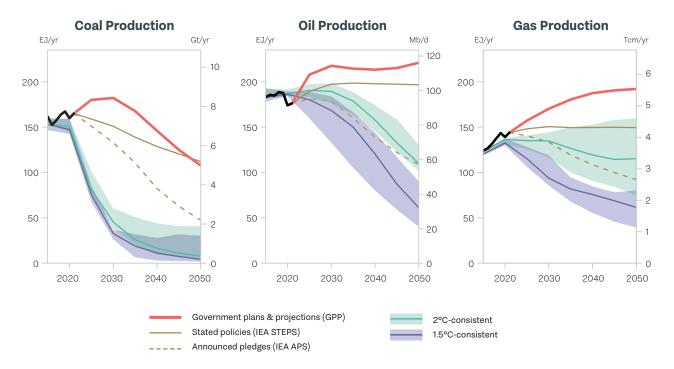
Governments' fossil fuel production plans and projections also exceed the global levels of production implied by their stated climate mitigation policies (solid gold line) by around 11–16% between 2030 and 2050 (Figure 2.1). Compared with the global production pathway implied by governments' announced climate pledges (dashed gold line), the GPP pathway is 29% higher in 2030, and 110% higher in 2050.¹¹

The production gap can also be quantified in terms of its component fuels, as shown in Figure 2.2, given that each mitigation scenario outputs primary energy supply from coal, oil, and gas explicitly. In this figure, the amounts of fossil fuel production under the five different pathways are calculated and shown in energy-based units. This enables a direct comparison of the levels of production under the GPP pathway and those under mitigation pathways as originally reported in exajoules by the latter.

Among the selected 1.5°C-consistent pathways, there is strong consensus that global coal, oil, and gas production decline rapidly and substantially between now and mid-century under society-wide decarbonization efforts and falling fossil fuel demand. As a result, the median 1.5°C-consistent pathway shows an almost total phase-

Figure 2.2

Global coal, oil, and gas production under five pathways from 2015 to 2050, denominated in exajoules (EJ) per year. Physical units for each fossil fuel are displayed as secondary axes: billion tonnes per year (Gt/yr) for coal, million barrels per day (Mb/d) for oil, and trillion cubic meters per year (Tcm/yr) for gas. For the 1.5°C- and 2°C-consistent pathways, the median and 25th–75th percentile range (shaded) of selected mitigation scenarios are shown. The black trend lines show historical 2015–2021 annual production; all other pathways are plotted at 5-year resolution.



⁹ Here, top-down emission factors for each fuel are calculated as the ratio of the global annual sum of GHG emissions from fuel production and combustion to the global annual sum of fuel production based on IEA statistics for 2016–2020 (the most recent five years of data available) (IEA, 2023b, 2023d). These factors account for total GHG emissions from fuel combustion plus CO₂, CH₄, and N₂O emissions from production processes; the IEA uses 100-year Global Warming Potentials (GWPs) from the IPCC's Fourth Assessment Report to calculate CO₂-equivalent emissions (see Appendix for details).

While methodological differences mean that the production gap quantification cannot be directly compared to the "emissions gap" assessments (UNEP, 2022), the production gap effectively represents the portion of the emissions gap attributable to fossil fuels.

The IEA estimates that GHG emissions from all sources under its STEPS and APS scenarios would lead to a long-term temperature rise of around 2.5°C and 1.7°C by 2100, respectively (each with a 50% probability) (IEA, 2022c, p. 107). Assuming all other GHG emission sources are equivalent, the levels of fossil fuel production under this report's GPP pathway are higher than those in the STEPS scenario and therefore would likely imply greater warming (unquantified here).

out of coal and deep reductions in oil and gas production in this period. These reductions, and the relative contributions of different fossil fuels, are also contingent on the success of other mitigation strategies, including CDR and fossil-CCS deployment. As explored further in sections 2.3 and 2.4, even deeper fossil fuel reductions would be required if these methods fail to deliver at scale.

In stark contrast, governments are in aggregate planning to increase oil and gas production out to at least 2050, creating ever-widening production gaps (Figure 2.2). The production gap for oil is 26 million barrels per day (Mb/d) in 2030 and 84 Mb/d in 2050. The gap for gas is 2.2 trillion cubic meters (Tcm) in 2030 and 3.8 Tcm in 2050. This translates to oil and gas under the GPP pathway being around 29% and 82% higher than their respective levels under the median 1.5°C-consistent pathway in 2030. By 2050, the respective percentages grow to 260% and 210%.

For coal, the GPP pathway show a short-term increase out to 2030 before a decline (Figure 2.2). Given that all of the selected 1.5°C-consistent pathways show very rapid and deep reductions in coal between now and 2030, the production gap for coal is largest in magnitude in the near-term: 6.9 billion tonnes of coal in 2030 and 4.8 billion tonnes in 2050. In relative terms, global coal production

under the GPP pathway is around 460% higher in 2030 and 2400% higher in 2050 than the median 1.5°C-consistent pathway.

As shown in Figure 2.2, global coal, oil, and gas production levels under the GPP pathways also each exceed levels implied by governments' stated climate mitigation polices and announced pledges as modelled under the IEA's STEPS and APS scenarios, respectively.

As detailed in Chapter 3, only a few countries have begun to consider the alignment of their fossil fuel production and export targets with national and international climate goals. Given that governments' production plans and targets help to influence, legitimize, and justify continued investments in fossil fuel infrastructure, there is a real risk that current production plans are undermining the energy transition by exacerbating "carbon lock-in" and entrenching fossil fuel dependence (Seto et al., 2016). At the same time, many of these planned production projects could also become stranded assets as the world decarbonizes and fossil fuel extraction targets fail to reflect falling demand and changing sociopolitical realities (Kemfert et al., 2022; Semieniuk et al., 2022). This is especially true given that the committed emissions of CO2 expected to occur over the lifetime of existing fossil-fuel-production

Table 2.1

The fossil fuel production gaps in 2030, 2040, and 2050. Shown values represent the differences between global production levels under the GPP pathway and the median (and interquartile range, IQR, shown in brackets) levels under the selected 1.5°C- and 2°C-consistent pathways. Values are rounded to two significant figures.

Year	Ce	oal	o	il	G	as	Total				
	EJ/yr	%	EJ/yr	%	EJ/yr	%	GtCO₂eq/yr	%			
Production gap relative to 1.5°C-consistent pathways											
2030	150	460	49	29	76	82	22	110			
	(150–160)	(390-590)	(38-84)	(19–62)	(52–85)	(43-99)	(20–26)	(85–150)			
2040	130	1200	93	77	110	150	26	190			
	(120–140)	(420–5100)	(70–130)	(49–160)	(100–130)	(120–240)	(22–31)	(130–340)			
2050	100	2400	160	260	130 210		29	350			
	(77–110)	(260–5800)	(130–180)	(150-440)	(110–150) (140–390)		(23–32)	(170–600)			
Production gap relative to 2°C-consistent pathways											
2030	140	300	28	15	53	26	17	69			
	(120–140)	(200–370)	(20-40)	(10-23)	(26-170)	(18–46)	(15–20)	(53–87)			
2040	130	790	56	35	97	57	20	110			
	(100–140)	(230–1500)	(40-67)	(23–46)	(35–190)	(23–110)	(15–24)	(59–150)			
2050	100	1300	110 100		120	67	22	150			
	(67–100)	(160–1900)	(92–120) (71–120)		(32–190)	(20–160)	(15–25)	(67–210)			

infrastructure already exceed the remaining carbon budget for a 50% chance of limiting warming to 1.5°C by 2100 (IPCC, 2023; Trout et al., 2022). Moreover, according to the latest IEA projections, global coal, oil, and gas demand are expected to peak within this decade even without any new climate policies (IEA, 2023c).

2.2 A breakdown of the government plans and projections (GPP) pathway

This section discusses the individual plans and projections of major fossil fuel producer countries that underlie the global coal, oil, and gas GPP pathways, and explores how the overall production gap has changed compared to the 2021 assessment.

The 2023 GPP pathways are informed by the plans and projections of 19 of the 20 major producer countries featured in Chapter 3 (data were not available for South Africa; new countries compared to the 2021 production gap assessment are denoted with an asterisk): Australia, Brazil, Canada, China, Colombia*, Germany, India, Indonesia, Kazakhstan, Kuwait*, Mexico, Nigeria*, Norway, Qatar*, the Russian Federation, Saudi Arabia, the United Arab Emirates (UAE), the United Kingdom of Great Britain and Northern Ireland (UK), and the United States of America (US). Among these 19 countries, government plans and projections are available for nine producer countries for coal (accounting for 93% of global production in 2021 on an energy basis), 17 countries for oil (74% of global production), and 18 countries for gas (72% of global production).

Figure 2.3 shows the individual contributions of these 19 countries to the global coal, oil, and gas GPP pathways. The global values shown by the red lines are equivalent to the GPP pathways shown in Figure 2.2 and sum up to the total GPP pathway shown in Figure 2.1. These are estimated by scaling the aggregated production levels of the 19 countries shown, based on their future shares of global coal, oil, and gas production as modelled in IEA STEPS (IEA, 2022c) (see Appendix for further details).12

The global GPP pathways show that, compared with 2020 levels, annual oil and gas production are projected to increase by 27% and 25% by 2030, and by 29% and 41% by 2050, respectively. Annual coal production is projected to increase by 10% between 2020 and 2030, before falling by 41% between 2030 and 2050. Under the GPP

pathways for each fuel, the planned/projected production levels by two to five major producer countries would account for around half of the global total between now and 2050.

The near-term increase in coal production is led by India, Indonesia, and the Russian Federation. Other countries (Australia, Colombia, and Kazakhstan) project relatively flat or slightly increasing levels of coal production between 2021 and 2030. The long-term decline in global coal production is led by China, whose domestic coal production is estimated to decrease steeply between 2030 and 2050 in alignment with the country's 2060 carbon-neutrality goal (see China's country profile in Chapter 3).

The projected near-term increase in oil is led by Brazil, Canada, the Russian Federation, Saudi Arabia, and the US. Of the 17 countries assessed, seven foresee relatively flat or increasing levels of annual oil production from 2021 until 2040–2050. For gas, the near-term increase is led by China, Nigeria, Qatar, the Russian Federation, and the US, while eight countries foresee relatively flat or increasing levels of annual gas production from 2021 until 2035–2050. Projected long-term declines in oil and gas production in certain countries, such as Norway and the UK, are primarily due to resource depletion, rather than an active transition (see Chapter 3).

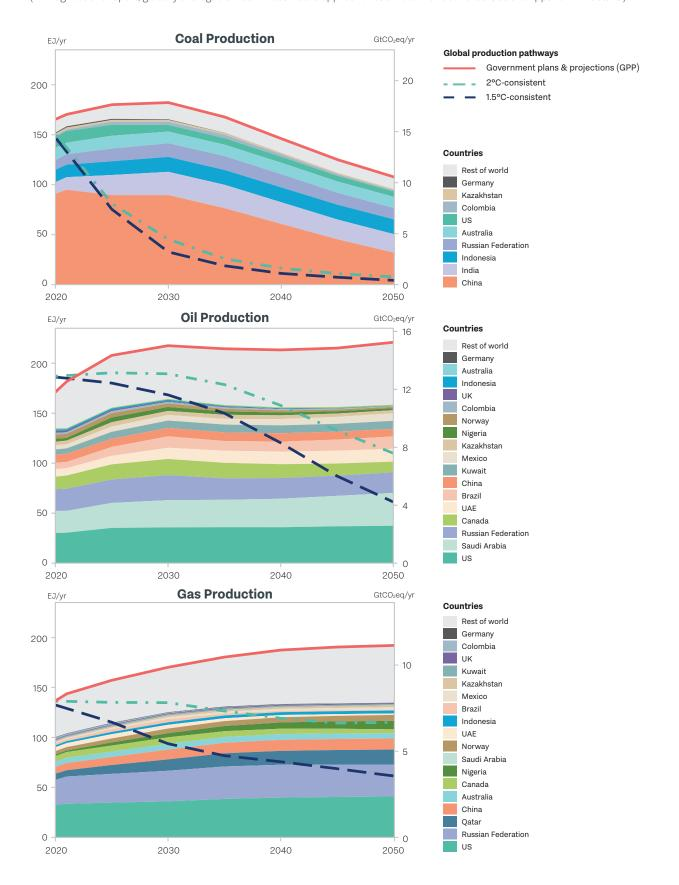
It is challenging to directly compare the 2023 production gap to previous assessments for several reasons. This year's assessment of global GPP pathways is more comprehensive, since it is informed by the plans and projections of four additional countries and now extends to 2050 compared to 2040 previously. The lack of regular, standardized reporting of fossil fuel production projections by countries is another confounding factor.13 Furthermore, the mitigation scenarios assessed in AR6 represent a largely different ensemble and are therefore not directly comparable to those assessed in the IPCC Special Report on Global Warming of 1.5°C (SR1.5) (Huppmann et al., 2019), which were used in previous production gap analyses. Additional criteria applied in the mitigation scenario selection, as described above, also have implications for the resulting 1.5°C- and 2°C-consistent median pathways, especially for the latter. Given these considerations, only broad comparisons are drawn below for changes in the production gap with respect to the 1.5°C-consistent pathway (see Appendix for details).

¹² For some countries and fuels, government plans and projections end before 2050. To extrapolate all countries' projections to 2050, this analysis uses the percentage change for a given country and fossil fuel as modelled under the IEA's STEPS. This scenario reflects existing policies as of 2022; thus, this is likely a conservative extrapolation approach, given that estimated global production under the GPP pathway is higher than under the STEPS (as shown in Figures 2.1 and 2.2).

¹⁸ For example, some governments issue long-term national energy outlooks annually, which enables a direct, year-to-year comparison of their projections. However, many countries do not. In some cases, countries provide projections in different government documents and/or create new scenarios, which makes comparison over time difficult.

Figure 2.3

Individual countries' contributions (stacked area charts) to global production estimated under the GPP pathways (red lines). For each fuel, countries are plotted in order of decreasing cumulative 2020–2050 production, from bottom to top. The median 1.5°C- and 2°C-consistent global production pathways are overlaid (dashed blue and green lines). Annual coal, oil, and gas production are shown in energy units (exajoules, or EJ) on the primary axes, and in units of extraction-based CO2-equivalent emissions on the secondary axes (GtCO2eq/yr). (Throughout this report, globally averaged emission factors are applied for each fuel in all countries. See the Appendix for details.)



Compared with the 2021 assessment, the global production gap with respect to the median 1.5°C-consistent pathway for coal is wider by 2030 and remains roughly the same for 2040. Almost half of the increase in the 2030 gap is due to an increase in the underlying government projections. The remaining increase can be explained by a reduction in the modelled level of coal supply under the median 1.5°C-consistent pathway due to a faster coal phase-out in the selected AR6 versus SR1.5 mitigation scenarios. For 2040, the coal production gap has remained almost the same due to almost equivalent reductions in both the GPP and median 1.5°C-consistent levels. For oil, the production gap in the 2023 assessment is narrower in both 2030 and 2040 under the 2023 assessment. This is mainly due to the median 1.5°C-consistent pathway allowing a slightly slower oil decline, which is balanced by a much faster phase-out for coal and a slightly faster near-term reduction for gas. Meanwhile, the gas production gap widens for 2030 and slightly decreases for 2040. The small increase in the 2030 gap is mainly because of the larger near-term gas reduction modelled in the median 1.5°C-consistent pathway. The small decline for 2040 is mainly due to a decrease in the underlying government projections. In sum, these changes largely cancel each other out to leave the overall production gap largely unchanged for both 2030 and 2040 (i.e. differing by no more than 1-3 GtCO₂eq/yr).

2.3 Global coal, oil, and gas reduction pathways consistent with limiting warming to 1.5°C

As previously described, governments' plans and projections, taken together, would lead to global oil and gas production rising out to 2050, while coal increases out to 2030. This section explores in detail the global reduction pathways of coal, oil, and gas production that would be consistent with limiting long-term warming to 1.5°C, including their sensitivity to the success of other climate mitigation strategies and other model assumptions.

Mitigation scenarios generated by process-based IAMs, like those assembled for AR6 and analysed here, have

become widely used to provide policy-relevant insights for how the world's energy and land-use systems can be transformed in the most cost-effective way to limit global warming to a given temperature outcome (Kikstra et al., 2022; McLaren & Markusson, 2020; Riahi et al., 2022; van Beek et al., 2020). Such scenarios generally model different combinations and extents of the following mitigation strategies to achieve net-zero CO₂ emissions: (1) reducing coal, oil, and gas supply and demand; (2) transforming agricultural and other land-use practices; (3) reducing energy and material consumption in end-use sectors; and (4) deploying fossil-CCS and CDR (see Box 2.1). Reducing non-CO₂ GHGs such as methane (CH₄) is another important mitigation lever (UNEP & CCAC, 2021). The relative contributions of these mitigation options reflect differences in the underlying model framework, scenario design, and input parameters and assumptions such as technological performance and adoption, economic relationships, and cost optimization (Achakulwisut et al., 2023; Harmsen et al., 2021).

Figure 2.4 shows the global pathways for coal, oil, and gas production and six other variables modelled under different subsets of or individual scenarios within the selected 1.5°C-consistent set. The pathways plotted in each figure panel are as follows: (1) the median pathway (and percentile ranges) calculated using all of the 36 selected 1.5°C-consistent scenarios; (2) the median pathway calculated from three scenarios that do not rely on CDR beyond their cumulative "feasible potential" based on expert consensus (Grant et al., 2021b),14 representing a low-CDR-reliance perspective; and (3) three "illustrative mitigation pathways" (IMPs) chosen by IPCC AR6 WGIII to reflect different prominent mitigation strategies for limiting warming to 1.5°C with no or limited overshoot (Riahi et al., 2022).15 Additionally, given its prominence in energy policy discourses, the figure also features the IEA's 2023 update of its net-zero emissions by 2050 (NZE) scenario (IEA, 2023c). Key statistics from Figure 2.4 are highlighted in Table 2.2, and detailed in Table A.5 in the Appendix.

¹⁴ The cumulative 2020-2100 limits are 224 GtCO₂ for afforestation, 196 GtCO₂ for BECCS, and 320 GtCO₂ for DACCS. Surveyed experts were asked to consider the technical potential for each CDR method (e.g. geological CO2 storage capacity) as well as non-technical constraints such as sustainability (e.g. large-scale conversion of land to bioenergy crops) and societal and governance considerations (Grant et al., 2021b).

¹⁵ IMP-LD features a strong emphasis on energy demand reduction (Grubler et al., 2018), IMP-Ren relies heavily on renewables deployment and electrification (Luderer et al., 2022), while IMP-SP achieves net-zero emissions in alignment with other sustainable development goals (Soergel et al., 2021).

¹⁶ In this figure, methane (CHa) emissions from the energy sector are converted to CO2-equivalent emissions using 100-year time horizon Global Warming Potential values provided in Table 7.15 of the Working Group I contribution to the IPCC AR6: 29.8 for fossil-CH4 (IPCC, 2021).

Figure 2.4

2010–2050 global pathways of nine variables modelled under subsets of or individual 1.5° C-consistent scenarios (see text for scenario descriptions): (a–c) coal, oil, and gas production; (d) primary energy supply from non-biomass renewables; (e) CO_2 emissions from the energy sector; (g) CO_2 emissions captured and stored from fossil fuel combustion (fossil-CCS); (h) CO_2 captured and stored from bioenergy use (BECCS); and (i) CO_2 removed and sequestered by land use practices. The units and number of scenarios ("n") reporting each variable are shown inset (not all scenarios report each of the variables shown). In panels a–c, global coal, oil, and gas production under historical (black line) and GPP pathways (red line) are also shown.

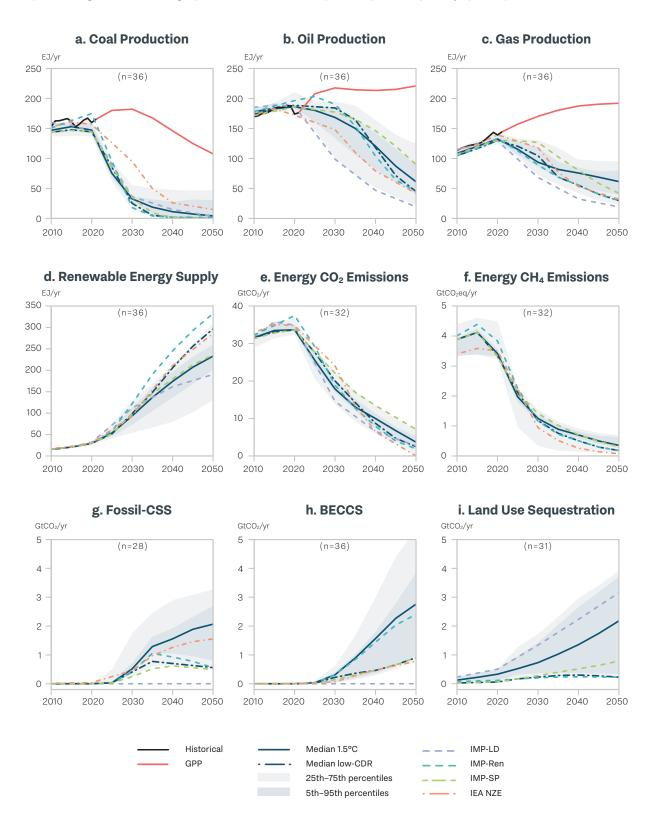


Table 2.2

Summary of values for variables under 1.5°C-consistent pathways shown in Figure 2.4. Values are rounded to two significant figures. (For values from IMP-Ren and IMP-SP, see the Appendix, Table A.5.)

	2030				2040				2050			
Variable	Median pathway	Median low-CDR pathway	IMP-LD	IEA NZE	Median pathway	Median low-CDR pathway	IMP-LD	IEA NZE	Median pathway	Median low-CDR pathway	IMP-LD	IEA NZE
Percent change relative to 2020												
Coal production	-78%	-83%	-75%	-39%	-92%	-99%	-90%	-83%	-97%	-99%	-98%	-90%
Oil production	-10%	-2%	-47%	-14%	-35%	-37%	-75%	-54%	-67%	-76%	-90%	-76%
Gas production	-29%	-19%	-47%	-15%	-43%	-57%	-75%	-62%	-54%	-77%	-85%	-77%
Combined oil and gas production ^a	-18%	-9%	-47%	-15%	-38%	-46%	-75%	-58%	-62%	-77%	-88%	-76%
Renewable energy supply	220%	240%	250%	210%	490%	600%	410%	590%	690%	910%	500%	840%
Energy CO ₂ emissions	-47%	-40%	-58%	-31%	-70%	-74%	-81%	-81%	-89%	-93%	-92%	-100%
Energy CH₄ emissions	-63%	-65%	No data	-73%	-79%	-85%	No data	-93%	-90%	-95%	No data	-98%
Annual value (GtCO ₂ /yr)												
Fossil-CCS	0.51	0.41	0	0.45	1.6	0.70	0	1.3	2.1	0.56	0	1.6
BECCS	0.31	0.22	0	0.067	1.6	0.46	0	0.47	2.8	0.91	0	0.78
DACCS ^a	0.0029	0	0	0.069	0.043	0	0	0.30	0.25	0	0	0.62
Land use sequestration	0.73	0.23	1.3	N/A ^b	1.4	0.30	2.2	N/A ^b	2.2	0.23	3.2	N/A ^b

a Not plotted in Figure 2.4.
 b The IEA NZE does not model land-use systems, focusing only on energy. As such, it does not incorporate carbon sequestration via conventional land-based methods.



Also shown in panels a-c of Figure 2.4 are the global coal, oil, and gas production estimated under the GPP pathways, illustrating the sensitivity of the production gap estimate relative to the chosen reference 1.5°C-consistent pathway for each fuel.

Under the median 1.5°C-consistent pathway, global production of coal, oil, and gas — intended for all uses decreases by 97%, 67%, and 54%, respectively, between 2020 and 2050. These reductions are contingent upon the assumption that, by 2050: 1) fossil fuel abatement technologies will be available and cost-effective at scale, resulting in 2.1 GtCO₂ emitted annually from fossil fuel combustion being captured and stored; 2) conventional and novel CDR measures (see Box 2.1) will remove and sequester around 5.2 GtCO₂/yr from the atmosphere; and 3) roughly 20% of oil and 35% of gas produced will go towards non-energy uses.¹⁷ In parallel, between 2020 and 2050, coal use without CCS is effectively phased out by 2040, while oil and gas use without CCS each decrease by close to 70%. Energy supply from non-biomass renewables increases almost eight-fold, making up 88% of the electricity mix by 2050. Global annual methane emissions are reduced by 58% for all sources, and by 90% from fossil fuel production activities, by 2050 from 2020 levels.

Three key insights emerge from this analysis of different 1.5°C-consistent pathways. First, to stay on track to achieve net-zero CO₂ emissions by mid-century and limit long-term warming to 1.5°C, global production of all three fossil fuels needs to decline substantially between now and 2050, in parallel with other key climate mitigation strategies such as reducing fossil fuel demand, increasing renewable energy generation, and reducing methane emissions from all sources, including oil and gas production activities. In particular, as can be seen from the pathways plotted in Figure 2.4, global coal, oil, and gas production each decrease from 2020 onwards regardless of whether a given pathway deploys fossil-CCS or not.

Second, the extent of the modelled reductions in global coal, oil, and gas production are particularly sensitive to assumptions around fossil-CCS and CDR potential. For example, the IMP-LD (low-energy demand) scenario does not rely on any CCS (coupled to fossil fuels, bioenergy, or

direct air capture) due to concerns over innovation failure, investment risks, and public opposition, and consequently charts out one of the fastest coal, oil, and gas reduction trajectories among the selected 1.5°C-consistent scenarios (though it does rely extensively on conventional CDR). Similarly, imposing "feasible potential" limits on the cumulative 2020-2100 levels of afforestation, BECCS, and DACCS (see footnote 14) would see much larger reductions in coal, oil, and gas between 2020-2050 than the median of all selected 36 scenarios, especially for gas (Figure 2.4 and Table 2.2).

Third, reduction targets for coal, oil, and gas depend on and influence one another. For example, in the near-term out to 2030, the IEA NZE models relatively slower coal and gas reductions than the median 1.5°C-consistent pathway, but faster for oil. In the longer-term, the IEA NZE models relatively larger reductions in oil and gas but a more gradual coal phase-out. Therefore, it is important to establish near- and long-term reduction targets for all three fossil fuels — rather than focusing on coal alone, as in prior COP decision texts (UNFCCC, 2021, 2022) — to stay on track to limiting warming to 1.5°C.

Ultimately, the pace and extent of the required reductions in global coal, oil, and gas production will also depend on many normative and values-based choices, which cannot be adequately informed by scenarios generated by cost-optimized IAMs alone (Smith et al., 2023; Stern et al., 2022; Stoddard et al., 2021). The global reduction targets in coal, oil, and gas production presented in this section, especially under the median 1.5°C-consistent pathway, should be viewed as general guidelines for minimum-ambition-setting rather than definitive benchmarks. Decision makers should also consider other lines of scientific evidence and weigh other factors. The latter include, for example, considering which decarbonization roadmaps may be more feasible to attain given real-world constraints, more desirable with respect to other important societal and environmental outcomes, and more precautionary in terms of safeguarding public and planetary health, as well as how to fairly share the remaining carbon budget in terms of fossil fuel extraction. The next two sections explore these issues further in order to derive recommended targets for reductions in global fossil fuel production.

These estimates are a rough approximation since the relevant variables are inconsistently reported by the scenarios. Non-energy uses can lead to either long-term carbon storage in stable physical products or eventual combustion. For example, up to 40% of discarded plastics are burned globally (OECD, 2022). Estimates suggest that around 0.02% of coal, 8.02% of oil, and 1.86% of gas produced do not lead to eventual carbon emissions (Heede, 2014).

Box 2.1 Carbon dioxide removal (CDR), carbon capture and storage (CCS), and fossil fuel abatement

Following the State of Carbon Dioxide Removal report (Smith et al., 2023), CCS coupled to fossil fuel combustion is referred to in this report as fossil-CCS to distinguish it from the novel CDR methods of CCS coupled to bioenergy (BECCS) or direct air capture (DACCS).

- To count as CDR, a method must be an intervention which captures CO₂ from the atmosphere (Principle 1) and stores it for a long period of time (Principle 2).
- CCS and carbon capture and utilization (CCU) are a set of industrial methods for the chemical capture of CO₂ and its concentration into a pure stream, followed by its subsequent geological storage (CCS) or conversion into products (CCU). Where the CO₂ comes directly from fossil fuels, this process does not meet Principle 1 and counts as an emissions reduction rather than CDR. CCS can, however, also be applied to CO2 streams generated from biomass or directly from the air, in which cases the overall process meets both

Principle 1 and Principle 2, and counts as CDR. Currently, carbon capture, utilization, and storage (CCUS) costs vary greatly by CO2 source, ranging from USD 13 to USD 342 per tonne of CO2 (Baylin-Stern & Berghout, 2021).

 Almost all current CDR of about 2 GtCO₂/yr comes from conventional management of land (e.g. afforestation/reforestation, peatland and wetland restoration); only a tiny fraction — 0.002 GtCO₂/yr — results from novel methods (e.g. BECCS, DACCS, ocean alkalinization) (Smith et al., 2023).

Following the IPCC AR6 WGIII definition, fossil fuel abatement in this report refers to human interventions that reduces the release of GHGs from activities during the fossil fuel lifecycle. This includes, for example, capturing 90% or more CO2 from coal- or gas-fired power plants, or 50-80% of fugitive methane emissions from fossil-fuel-based energy supply (IPCC, 2022).

2.4 Policy implications I: why a global fossil fuel phase-out is needed to limit warming to 1.5°C

There are reasons to phase out all three fossil fuels even more quickly than modelled under the median 1.5°C-consistent pathways plotted in Figures 2.1–2.2. This section explores four key reasons why an accelerated phase-out may be necessary and desirable.

First, even after applying the selection criteria described in Section 2.1 aimed at avoiding excessive CCS and CDR reliance, the majority of the 1.5°C-consistent scenarios analysed in this report still assume that fossil-CCS and CDR can be deployed at significant levels from 2030 onwards (Table 2.2). However, it remains highly uncertain whether these new technologies will become viable at scale (IEA, 2022b; Smith et al., 2023).

As described in the previous section, under the median 1.5°C-consistent pathway, around 2.1 GtCO₂/yr of fossilfuel-combustion emissions are captured and stored by 2050. However, the track record for CCS deployment has

been very poor to date, with around 80% of pilot projects over the last 30 years ending in failure (Wang et al., 2021). The annual capacity from operational CCS projects that result in dedicated CO₂ storage currently sum up to less than 0.01 GtCO₂/yr (IEA, 2023a). There is concern that a range of institutional, technical, and financial barriers will constrain CCS deployment (Grant et al., 2022; Lane et al., 2021), and rates of CCS deployment continue to fall below expectations and remain far below those modelled in IAMs (IPCC, 2023). Many of the scenarios modelling higher gas levels in the long-term are generated by IAMs that do not impose sufficient constraints on CO2 storage potential and injection rates (Achakulwisut et al., 2023). If fossil-CCS fails to scale to the levels envisaged by these scenarios, reductions in fossil fuel production and use need to be even faster.

Likewise, if CDR deployment fails to scale to the levels envisaged by these scenarios, deeper cuts in fossil fuels would be required. In particular, the level of long-term gas production modelled in 1.5°C-consistent scenarios is particularly sensitive to assumptions around fossil-CCS and CDR (see figure A.3 in the Appendix). Under the median 1.5°C-consistent pathway, around 2.2 GtCO₂/ yr is sequestered by conventional land-based methods and around 3.0 GtCO₂/yr by novel methods (e.g. BECCS, DACCS) by 2050. Currently, almost all CDR comes from conventional methods (2 GtCO₂/yr), with novel methods contributing 0.002 GtCO₂/yr (Smith et al., 2023). A precautionary approach would involve minimizing CDR reliance, given both the uncertainty in the feasibility of its large-scale deployment (Grant et al., 2021b; Smith et al., 2023) and potential negative impacts including land degradation, food insecurity, biodiversity loss, and water scarcity (Calvin et al., 2021; Fuss et al., 2018; IPCC, 2022). As shown in Table 2.2, if only 1.5°C-consistent scenarios that do not exceed the "feasible potential" limits of A/R, BECCS, and DACCS are considered (see footnote 14), the modelled 2020-2050 reductions become 99%, 76%, and 77% for coal, oil, and gas, respectively. Even if CDR does successfully scale, using CDR to enable continued fossil fuel combustion is arguably a risky and sub-optimal climate mitigation strategy, and CDR should be viewed as a tool to address emissions from hard-to-transition sectors. rather than as an alternative to actual emission reductions (Grant et al., 2021a; Smith et al., 2023).

Second, AR6-assessed mitigation scenarios generally do not adequately capture real-world technology innovation, adoption, diffusion, and path-dependencies. However, the energy transition will be highly path-dependent, with the cost of key fuels and technologies changing as the energy transition develops (Aghion et al., 2019; Mercure et al., 2016). In particular, economies of scale mean that the cost of low-carbon technologies will continue to fall as their deployment expands. This could drive a virtuous cycle of coupled cost reductions and accelerated deployment, which few models account for (Grubb et al., 2021; Way et al., 2022). At the same time, fossil fuels will likely experience diseconomies of scale as the infrastructure required for fossil fuel extraction, distribution, and consumption shrinks (Grubert & Hastings-Simon, 2022; IMF, 2023). This will likely increase the costs of maintaining fossil fuel infrastructure during what some researchers have called the "mid-transition" (20-80% penetration of renewable systems), which could further accelerate the transition towards renewables and increase the economic desirability of phasing out coal, oil, and gas (Grubert & Hastings-Simon, 2022).



Some AR6-assessed mitigation scenarios that model relatively high levels of gas supply in the long term exhibit a gas-rebound trajectory, in which gas supply declines in the near term followed by a revival after around mid-century, enabled by high fossil-CCS and CDR (Achakulwisut et al., 2023). However, such a rebound seems highly questionable given energy system inertia, and is likely partly due to inadequate model representation of technology path-dependencies and lack of constraints on regional CO₂ storage capacity. Omitting such pathways from the selected 1.5°C-consistent set would imply an even larger 2020-2050 reduction in gas production of 68% rather than 54% under the median pathway.

Third, the mitigation scenarios analysed here explore how society can achieve net-zero CO2 emissions in the most cost-effective way without accounting for the localized and near-term non-climatic harms of coal, oil, and gas extraction and burning. As such, scenarios that rely on CCS and CDR to enable continued fossil fuel production and use, in effect, ignore these harms. For example, exposure to outdoor fine particulate matter pollution from fossil fuel combustion leads to around 8.7 million premature deaths worldwide each year (Vohra et al., 2021). In addition, continued fossil fuel extraction perpetuates toxic air and water pollution and associated health harms (Buonocore et al., 2023; Donaghy et al., 2023; Raimi et al., 2022), human rights violations (Temper et al., 2018), and biodiversity loss and ecosystem degradation (Harfoot et al., 2018) in affected regions. The benefits of an accelerated and complete phase-out of fossil fuels are therefore even more compelling when the non-climatic harms of continued fossil fuel dependence are also accounted for (Achakulwisut et al., 2022).

Finally, other research has shown that the emissions of CO₂ expected to occur over the lifetime of existing fossilfuel-production (and -combustion) infrastructure already exceed the remaining carbon budget for a 50% chance of limiting warming to 1.5°C by 2100 (IPCC, 2023; Tong et al., 2019; Trout et al., 2022). This leaves no room for new coal mines and oil and gas fields, unless existing infrastructure is retired early. Indeed, the IEA NZE scenario foresees no need for new coal mines or oil and gas fields after 2021 amid declining fossil fuel demand (IEA, 2021, 2023c).

In summary, when real-world constraints are considered for potential fossil-CCS and CDR development and energy system phase-out path-dependencies, cost-optimized scenarios suggest that countries should strive to phase out fossil production even faster than in the median pathways displayed in Figures 2.1-2.2.

For example, as detailed in Table 2.2., the median low-CDR pathway sees combined oil and gas production reducing by 77% by 2050 from 2020 levels, which is similar to the 76% reduction modelled by the IEA NZE. Meanwhile, one mitigation scenario, the so-called IMP-LD, which relies only on conventional CDR and no CCS coupled to fossil fuels, bioenergy, or direct air capture, sees reductions in global oil and gas production of 90% and 85%, respectively, between 2020 and 2050. In the case of coal production, the median low-CDR pathway shows a reduction of 99% by 2040.

These results altogether suggest that countries should be aiming for a near total phase-out of global coal production and use by 2040, and to reduce oil and gas combined by around three-quarters by 2050 from 2020 levels. In light of escalating climate impacts and the considerable non-climatic and near-term harms of fossil fuels, as well as the possibility for fossil-CCS and CDR to not reach their estimated total feasible potential, these reductions should be seen as minimum targets, with countries striving to phase out the production and use of all fossil fuels as soon as possible.

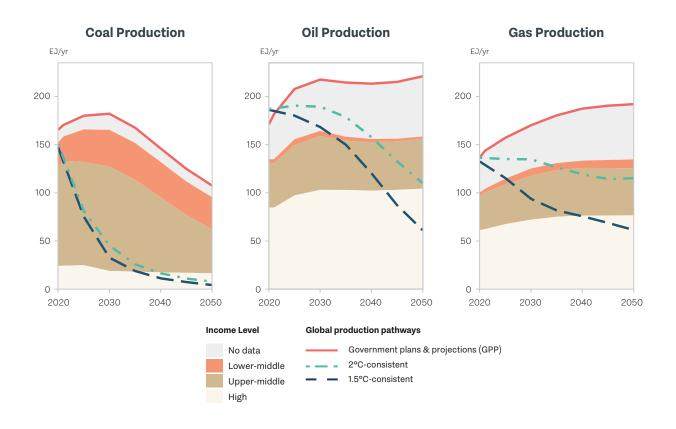
2.5 Policy implications II: why an equitable transition away from fossil fuels is important but at risk

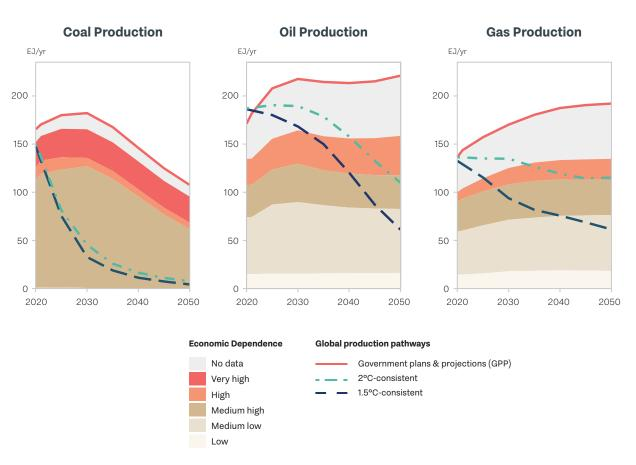
Under the UNFCCC, countries acknowledge that "the global nature of climate change calls for the widest possible cooperation by all countries and their participation in an effective and appropriate international response, in accordance with their common but differentiated responsibilities and respective capabilities and their social and economic conditions" (United Nations, 1992). The vast misalignment between governments' planned and projected fossil fuel production and levels consistent with the Paris Agreement's temperature goal raises questions about how countries might cooperate to facilitate a managed and equitable transition.

There is an emerging and growing literature on the principles, approaches, and allocation mechanisms that could be considered for sharing the limited 1.5°C-aligned fossil fuel extraction budget (Armstrong, 2020; Caney, 2016; Kartha et al., 2016, 2018; Le Billon & Kristoffersen, 2019; Lenferna, 2018; Muttitt & Kartha, 2020; Pye et al., 2020). Two factors are predominantly featured: the extent of a country's socioeconomic dependence on fossil fuel production, and the country's financial and institutional capacity to transition away from it (Muttitt & Kartha, 2020). It is also important to note that, while fossil fuel

Figure 2.5

The stacked area charts show global 2020-2050 coal, oil, and gas production in exajoules per year (EJ/yr). Production under government plans and projections are aggregated by countries' income level (top row) or relative level of economic dependence on fossil fuel production (bottom row). The median 1.5°C- and 2°C-consistent global production pathways are overlaid (dashed blue and green lines).





production can result in some anticipated development benefits, these are by no means assured, nor is it guaranteed that adverse local impacts will be modest and manageable. The extraction and processing of coal, oil, and gas can deepen existing inequities and indebtedness, is often associated with local pollution, ecological damage, and human rights violations, and comes with long-term liabilities for the public to fund labour and environmental rehabilitation and remediation costs for abandoned coal mines and oil and gas wells (Achakulwisut et al., 2021; Amnesty International, 2017; Gaventa, 2021; Grubert & Hastings-Simon, 2022).

It might be expected that higher-income countries and those less dependent on the fossil fuel economy phase out their domestic production more quickly, while lower-income countries will need international support to achieve a just energy transition (SEI et al., 2020). However, as shown in Figure 2.5, based on government plans and projections assessed in this year's report, the trajectories of coal, oil, and gas production in 10 or fewer high-income countries (Australia, Canada, Germany, Kuwait, Norway, Qatar, Saudi Arabia, the UAE, the UK, and the US) would already exceed the global 1.5°C-consistent pathways for each fuel by around 2040. Similarly, the trajectories of oil and gas production being planned/projected by 12 countries (Australia, Brazil, Canada, China, Colombia, India, Indonesia, Kazakhstan, Mexico, Nigeria, the UK, and the US) with the lowest levels of relative economic dependence on their production would exceed global levels under the respective 1.5°C-consistent pathways by 2040.18 Note that in Figure 2.5, the order of the stacked area charts representing each group's production trajectories is intended to illustrate the equity implications of existing production plans and projections and not to suggest that the above specific countries are alone responsible for exceeding the 1.5°C-consistent pathways.

Existing mitigation scenarios, including those analysed here, rarely incorporate equity and environmental justice considerations (IPCC, 2023), and so it is beyond the scope of this report's analysis to derive national fossil fuel production phase-out trajectories reflecting equity principles based on the global 1.5°C-consistent pathways identified. Future work will be needed to identify differentiated

phase-out timelines for different countries. Nevertheless, the findings in this section emphasize the critical role that high-income and less-dependent countries should play in leading a global fossil fuel phase-out, and the extent to which they are currently falling short. Without proactive engagement and discussion between parties, there is a risk that a global fossil fuel phase-out will be highly inequitable, fail to support vulnerable communities, and further erode trust in global cooperation on climate action.

Another danger is that governments' existing net-zero pledges will not be fulfilled, with their credibility and implementation being increasingly called into question (Rogelj et al., 2023). As this chapter shows, to limit long-term warming to 1.5°C, fossil-fuel-producing countries need to rapidly decline both the emissions and production of coal, oil, and gas (while fossil-fuel-importing countries also need to rapidly transition to clean energy sources). The lack of attention to a coordinated phase-in of zero-carbon and phase-out of fossil-fuel-based energy systems represents a major risk to a successful, non-disruptive, and just energy transition (Grubert & Hastings-Simon, 2022; Kemfert et al., 2022). Combining targets and policies to actively phase out fossil fuel supply with policies to reduce fossil fuel demand, expand renewable energy, and implement other important mitigation measures can reduce the cost of emissions reduction, promote policy coherence, and directly confront fossil fuel interests who continue to delay and undermine decarbonization efforts (Blondeel et al., 2021; Green & Denniss, 2018; IPCC, 2022; Stoddard et al., 2021). Moreover, it will be important for governments to plan and create support for a managed and just transition away from fossil fuel production to minimize negative social and economic impacts for affected communities and workers (Diluiso et al., 2021; Sanchez et al., 2023).

Fossil-fuel-producing countries are assigned an income level based on their World Bank classification (World Bank, 2022). Relative economic dependence for coal follows the IEA's Coal Transition Exposure Index categorization, which is based on the share of coal in national goods exports and the degree of coal self-sufficiency (IEA, 2022a, Table 5.1). For oil and gas, relative dependence is categorized based on the percentage of GDP from the oil and gas sector (Calverley & Anderson, 2022, Table 7). See the Appendix for details


2.6 Conclusions

Since the first assessment of the global production gap in 2019, its size has remained largely unchanged. Despite an emerging clean energy transition and peak coal, oil, and gas demand now in sight, global levels of fossil fuel production being planned and projected by governments remain vastly misaligned with levels consistent with achieving the Paris Agreement's long-term temperature goal. The lack of commitments and actions towards reducing coal, oil, and gas production in line with achieving global net-zero CO₂ emissions by 2050 is failing to reflect changing sociopolitical realities and is putting a safe and livable present and future at risk.

There is a clear imperative for governments to adopt national and develop international reduction targets for coal, oil, and gas production and use, and pursue them alongside other climate mitigation strategies. This can help to

promote policy coherence and coordinate the phase-in of zero-carbon technologies and phase-out of fossil fuels to guide the mid- to longer-term energy transition, including maximizing the transition of a skilled fossil-fuel workforce into new jobs.

This chapter's analysis suggests that, to stay on track to limiting long-term warming to 1.5°C, governments should strive for a near total phase-out of coal production and use by 2040 and for cutting combined oil and gas production and use by three-quarters by 2050 from 2020 levels, with reductions for all fossil fuels beginning now. These targets should be viewed as minimum ambitions towards achieving a global phase-out of fossil fuel production and consumption. Higher-income countries with greater financial and institutional capacity could go further than the global average, which would contribute to making the required transition more equitable.



Government plans and policies for fossil fuel production

Key Messages

Seventeen of the 20 fossil-fuel-producing countries profiled in this chapter have pledged to achieve net-zero emissions, but most continue to support, invest in, and plan on the expansion of fossil fuel production.

Many governments are promoting gas as an essential "bridge" or "transition" fuel but with no apparent plans to transition away from it later.

Many of the countries profiled have launched initiatives to reduce emissions from fossil fuel production activities, but none have committed to reduce coal, oil, and gas production in line with limiting warming to 1.5°C.

There are some encouraging signs of change. Four countries have begun to develop scenarios for domestic fossil fuel production consistent with national or global net-zero targets.

Support for a just energy transition is growing, although such discourses and policies are still mostly limited to coal-fired power generation.

All governments should be more transparent in their plans, projections, and support for fossil fuel production and how they align with climate goals.

3. Government plans and policies for fossil fuel production

This chapter provides an overview of the climate ambitions and the plans, perspectives, and policies for fossil fuel production of 20 of the world's largest producer countries: Australia, Brazil, Canada, China, Colombia, Germany, India, Indonesia, Kazakhstan, Kuwait, Mexico, Nigeria, Norway, Qatar, the Russian Federation, Saudi Arabia, South Africa, the United Arab Emirates (UAE), the United Kingdom of Great Britain and Northern Ireland (UK), and the United States of America (US). Altogether, these countries accounted for 82% of production and 73% of consumption of the world's supply of primary fossil fuels in 2021 (IEA, 2023a, 2023b).¹⁹

Under an accounting method that allocates the total GHG emissions from fossil-fuel-production and -combustion processes to the producer country (see online Appendix for details), these 20 countries represent 84% of global extraction-based greenhouse gas (GHG) emissions in 2021, as illustrated in Figure 3.1. Among them, three countries account for about half of global extraction-based GHG emissions: China, the US, and the Russian Federation. China produces, as well as consumes, about half of the world's coal supply (IEA, 2023a). In turn, the US, the Russian Federation, and Saudi Arabia produce about 40% of the world's oil, while the US and the Russian Federation are, by a wide margin, the world's largest gas producers (IEA, 2023a). Other countries profiled here have been major contributors to the growth in coal, oil, and gas production over the past decade, while all but three (Germany, Norway, and the UK) are also poised to maintain or increase production of at least one of the three fossil fuels between now and 2030.

Taken together, governments' plans and policies that support expanding production pose a major challenge to achieving the Paris Agreement's long-term goal to hold the increase in the global average temperature to "well below 2°C above pre-industrial levels" and pursue efforts to limit the increase to 1.5°C (Paris Agreement, 2015). They can undermine efforts and pledges to reduce fossil fuel consumption and emissions, by sending mixed signals about countries' intentions and priorities, as well as by locking in new production infrastructure that will make the energy transition more difficult and more disruptive (Pellegrini & Arsel, 2022). They also pose the risk of stranding assets and investments worth more than USD 1 trillion should countries succeed in reducing global fossil fuel demand in line with net-zero emissions targets (Semieniuk et al., 2022). These are among the key reasons why the



long-standing, almost-exclusive focus of climate policy on the demand for fossil fuels and on the territorial emissions associated with their use is insufficient (Stoddard et al., 2021). A well-managed energy transition will require plans and actions to reduce both supply and demand in a coordinated fashion (Green & Denniss, 2018; Grubert & Hastings-Simon, 2022).

The country profiles in this chapter review governments' climate pledges and their plans and support for fossil fuel production, as well as the status of discourses and policies towards a just and equitable transition away from fossil fuels. The profiles draw heavily on national energy plans and forecasts released by government and affiliated institutions — on which Chapter 2's global gap analysis is also based — along with studies conducted by intergovernmental, government, and other research institutions, as well as other publicly available information as of August 2023.²⁰ Each county profile also includes an infographic with relative rank and share of global fossil fuel produc-

¹⁹ Primary fuels refer to the amount of fuels produced prior to any energy conversion or transformation processes

²⁰ In cases where the original sources are not in English, quotations that appear throughout this chapter have been translated

tion, net trade status, and indicators of transition capacity and economic dependence on fossil fuels.²¹ As additional context, Table 3.1 provides further information on production, imports, exports, and net supply for domestic use of fossil fuels by country. Some countries profiled here are net exporters of fossil fuels, with significantly greater production than domestic use. Others are net importers, using more fossil fuels than produced domestically. The country profiles are arranged in decreasing order of extraction-based GHG emissions; in the case where a country exports much more fossil fuels than it consumes domestically, its territorial fossil fuel emissions would be much lower than its extraction-based emissions shown in Figure 3.1.

It is important to underscore that many governments provide very limited public information on plans, projections, subsidies, and other forms of support for fossil fuels. As a result, this report must often rely on other sources, such as research or media reports. Ideally, all governments

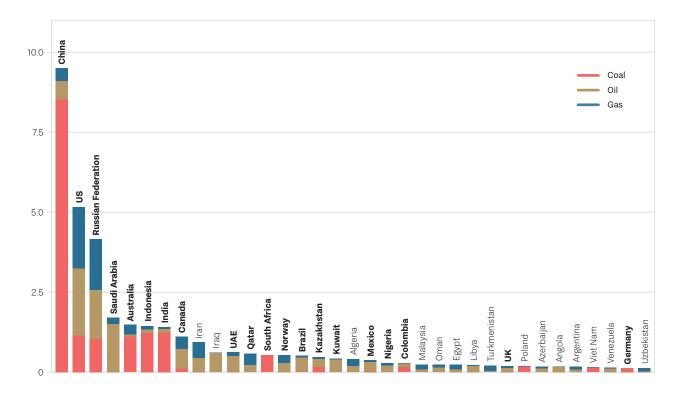
would make this information publicly available. Indeed, governments should strengthen transparency by disclosing fossil fuel production plans, projections, and support through their reporting under the Paris Agreement, as well as in other forums. (See Chapter 5 of the 2021 Production Gap Report for a fuller discussion of the role of transparency in addressing the production gap.)

In the run-up to the COP26 climate talks in Glasgow in November 2021, most countries profiled here updated their nationally determined contributions (NDCs) for 2030 and announced net-zero targets for mid-century or thereabouts. Since then, few countries have increased the ambition of their climate goals, which together fall well short of what is needed to achieve the Paris Agreement's temperature goal; the 2022 Emissions Gap Report estimated that countries' collective mitigation plans will lead to a 66% chance of limiting warming to around 2.6°C by the end of the century (Fransen et al., 2022; UNEP, 2022b).

Figure 3.1

Top 35 countries in terms of extraction-based GHG emissions (billion tonnes of CO_2 equivalent, $GtCO_2$ eq) in 2021. The top 10 account for 75% of the global total, while the top 35 account for 96%. Countries in bold are profiled in this chapter. See the online Appendix for sources and methods.

2021 extraction-based GHG emissions (GtCO2eq)



²¹ See the online Appendix for corresponding data sources and notes.

Table 3.1

Production, import, export, and net supply for domestic consumption of primary fossil fuels in exajoules (EJ) by country in 2021. (Values are rounded to one decimal place. Exports are shown as negative values.)

Country	Production	Import	Export	Net supply for domestic consumption
Australia	17.4	0.7	-14.2	3.8
Brazil	7.8	1.5	-2.7	6.6
Canada	19.4	2.5	-12.2	9.8
Colombia	3.6	0.0	-2.8	0.8
Germany	1.4	7.5	-0.1	8.9
India	15.2	14.7	0.0	29.8
Indonesia	16.0	1.1	-10.9	6.2
Kazakhstan	6.3	0.3	-3.9	2.7
Kuwait	6.3	0.3	-3.9	2.7
Mexico	5.4	2.5	-2.4	5.6
Nigeria	4.4	0.0	-3.5	0.9
Norway	8.3	0.1	-7.4	1.1
China	102.3	33.5	-0.3	135.4
Qatar	9.4	0.0	-6.4	3.0
Russian Federation	60.0	0.9	-24.0	36.9
Saudi Arabia	25.3	0.0	-13.3	11.9
South Africa	5.5	0.5	-1.8	4.2
UAE	9.2	1.2	-5.2	5.2
UK	3.0	3.8	-1.7	5.0
US	75.3	17.4	-16.1	76.5

Sources: IEA (2023a, 2023b).

Many fossil-fuel-producing countries mention fossil fuel production in their NDCs and long-term low emission development strategies (LT-LEDSs), though in most cases, they point to continued or increased production (Jones et al., 2023). At the same time, several governments have enacted climate policies such as Australia's Safeguard Mechanism and the US's Inflation Reduction Act that could ultimately constrain emissions from, or potentially limit the future development of, fossil fuel resources.

Many countries have launched or joined efforts aimed at reducing the upstream GHG emissions of fossil fuel production activities, often termed Scope 1 and 2 or "operational" emissions, which result from the on-site use of fossil fuels and the leakage, flaring, and venting of methane. Six countries (all profiled in this chapter) are part of the Net-Zero Producers Forum. One hundred and fifty countries, including 14 of those assessed here, have signed on to the Global Methane Pledge to collectively reduce global methane emissions by at least 30% from 2020 levels by 2030 (Global Methane Pledge, n.d.). However, neither initiative mentions the need to reduce fossil fuel production itself.

Therefore, while most producer countries have committed to reducing — many quite steeply — GHG emissions from upstream fossil-fuel-production activities and from the downstream combustion of fossil fuels, few have acknowledged in their plans and strategies that fossil fuel production must also decline rapidly if climate goals are

to be met. Seventeen of the 20 countries profiled in this chapter have pledged to achieve net-zero emissions. Yet, at the same time, as shown in Table 3.2 and the profiles that follow, most continue to promote, subsidize, invest in, and plan to expand fossil fuel production destined for domestic use and/or export (See Table 3.1 and the country profile infographics for more information on net trade status and import/export amounts).

India, Indonesia, and the Russian Federation all plan significant increases in coal production through 2030. The Russian Federation aims to boost coal production and exports to Asia-Pacific and Atlantic regions. India seeks self-reliance and views the coal industry as currently being of paramount importance for income and employment generation. Indonesia and Kazakhstan plan to continue producing coal with the aim of developing high-value-added coal-based products.

China and the US each foresee declines in annual coal production of about 5 exajoules (EJ) (200 million tonnes, or Mt) by the end of the decade. For China, this represents a 15% drop below 2022 (when coal production reached a record high of 4,500 Mt), whereas for the US it represents more than a 40% decline from current levels. However, these drops in coal production will be more than offset by increases across other major coal-producing countries through 2030, as shown in Table 3.2 and, globally, in Figure 2.2.

In general, countries with significant proven oil and gas reserves plan to increase their near- and long-term production. Only four of the 17 oil-producing countries surveyed here anticipate overall decreases (of 0.1–0.7 EJ/ yr) from 2021 to 2030. Government projections for two of these countries — Norway and the UK — have tended to underestimate resource growth and future production (see profiles). In fact, both countries, which are situated in the maturing North Sea basin, have implemented measures to support fossil fuel production in response to recent crises (the pandemic and the war in Ukraine) (Sanchez et al., 2023). The other two countries — Colombia and Indonesia — are smaller oil producers (each accounting for less than 1% of global production) with limited proven reserves.

Meanwhile, three countries — Brazil, Saudi Arabia, and the US — each anticipate growth in annual oil production of over 5 EJ, or 2 million barrels per day (Mb/d), by the end of the decade (Table 3.2); together this would amount to an increase in global oil production of nearly 10% relative to 2021 levels (IEA, 2023a). Despite ambitious climate commitments, many countries express intentions to expand

their share of global oil markets. For example, Brazil aims to become the fourth-largest oil producer in the world, up from eighth in 2021 (IEA, 2023a; MME, 2023c).

The war in Ukraine and the ensuing disruption in gas supplies, including record high prices on international markets, have spurred plans for and investments in liquefied natural gas (LNG) infrastructure by exporters and importers alike. As shown in Table 3.2, four net gas exporters (Nigeria, Qatar, the Russian Federation, and the US) and China, a net importer, are together expected to increase gas production by about 16 EJ by 2030, which is equivalent to around 10% of the 2021 global production level. Qatar, Nigeria, and the US are all targeting exports to Europe to make up in part for Europe's reduced imports from the Russian Federation. The US became the world's largest LNG exporter in 2022, authorized 450 billion cubic meters (Bcm) per year of new LNG export capacity, and is on course to double liquefaction capacity by 2027 (see US profile).

Many gas producers and importers are promoting gas as a "bridge" or "transition" fuel to facilitate a transition away from coal and support greater adoption of solar and wind energy (ADNOC, 2023b; Pinheiro, 2020), or as a "destination fuel you will need for a very long time" (Atlantic Council, 2023). Some emerging or developing economies view their gas resources as important for supporting their national development. The Government of Nigeria, for example, declared 2020-2030 as the "decade of gas" for this purpose (GECF, 2021). Meanwhile, some European governments have invested in gas supply infrastructure and pushed to secure long-term contracts with African nations (Moore & Moss, 2022).

Yet, as discussed in Box 3.1, which considers the challenges facing many gas- and oil-rich developing countries with a focus on sub-Saharan Africa, benefits are not guaranteed and may be difficult to capture due to inadequate governance systems. Investments in gas production may also expose countries to future stranding risks and cleanup liabilities as well as immediate social and environmental harms. Furthermore, gas could hinder or delay renewable energy transitions by locking in fossil-fuel-based technological systems and related institutions (Kemfert et al., 2022). Despite some local air pollution benefits when substituting for coal, gas still leads to high GHG emissions and associated climate impacts, especially when accounting for the estimated methane leakage along the gas supply chain (Kemfert et al., 2022). Indeed, improvements in data and understanding of methane leakage from gas systems have narrowed the expected climate benefits of

Table 3.2 Net-zero commitments and relative changes in planned/projected fossil fuel production for the 20 countries profiled in this chapter.

Country	Status of national net-zero commitment	Net-zero target year	Planned change in annual fossil fuel production for 2030 relative to 2021 (EJ)		
			Coal	Oil	Gas
Australia	In law	2050	0.2	O _p	0.7
Brazil	NDC objective	2050	No data	5.2	1.0 ^d
Canada	In law	2050	No data	3.0	0.6
China	NDC objective	2060	5.3	0	2.6
Colombia	In law	2050	1.7	0.1	0
Germany	In law	2045	0.5	0	0.1
India	NDC objective	2070	10.7	No data	No data
Indonesia	In strategy document	2060	2.5	0.2	1.1
Kazakhstan	In strategy document	2060	0.2	0.4	O.1 ^d
Kuwait	Political pledge	2050 (oil & gas sector) 2060 (rest of economy)	No production	2.1	0.1
Mexico	No commitment	_	No data	1.4	0.6
Nigeria	In law	2060	No data	1.3	2.6 ^d
Norway	No commitment ^a	_	No data	0.5	0.3
Qatar	No commitment	_	No production	No data	3.9°
Russian Federation	In strategy document	2060	3.2	2.9	3.3
Saudi Arabia	Political pledge	2060	No production	5.5	1.3
South Africa	In strategy document	2050	No data	No data	No data
UAE	NDC objective	2050	No production	1.8°	0.4 ^b
UK	In law	2050	No data	0.7	0.6
US	In policy document	2050	5.1	5.2	2.5

Norway has committed to a "low-emission society" by 2050 in its 2018 Climate Change Act, with 90-95% emission reduction targets.
 Planned change for 2028, furthest year for which data is available.
 Planned change for 2027, furthest year for which data is available.

Sources: Net Zero Tracker (2023) and own analyses (see country profiles).

d Excluding gas that is re-injected, consumed by producers, and/or flared.

replacing coal with gas (Gordon et al., 2023; Kemfert et al., 2022). Among fossil fuels, gas accounted for the largest increase in CO2 emissions in the last decade (Climate Analytics, 2021), and as Chapter 2 shows, plans for gas expansion far exceed those consistent with limiting global warming to 1.5°C.

Governments play a central role in setting the direction of future fossil fuel production. State-owned enterprises (SOEs) control half of global production for oil and gas (NRGI, 2022) and over half for coal.²² Governments influence the decision-making of private fossil fuel companies and investors through their regulatory approaches, as well as through their plans, targets, and projections for fossil fuel production. Governments also provide direct financial support to fossil fuel producers. As part of COP26's Glasgow Climate Pact, parties (i.e. Member States) to the UNFCCC agreed on "accelerating efforts towards the... phase-out of inefficient fossil fuel subsidies", reiterating a commitment first articulated by the G20 in their 2009 Pittsburgh Summit Leaders' Statement (G20, 2009; UNFCCC, 2021). However, in 2021, governments sharply increased support for fossil fuel producers to USD 64 billion, 17% more than in 2019 and the highest level since the Organization for Economic Co-operation and Development (OECD) began tracking subsidies, while a more recent assessment put the 2021 total at USD 78 billion (OECD, 2022b; OECD and IISD, 2023). Australia, Canada, Colombia, and Mexico saw some of the largest increases in production subsidies between 2019 and 2021. When also accounting for fossil fuel consumption subsidies, total support for fossil fuels doubled between 2020 and 2021 (OECD, 2022b).

In addition to supporting domestic production, many countries provide financial support for international fossil fuel development, as detailed in the profiles. At the same time, 34 countries, including Canada, Germany, the UK, and the US, signed onto the Glasgow Statement on International Public Support for the Clean Energy Transition to end international public financing for unabated fossil fuel projects by the end of 2022 and to redirect investments into clean energy (UK Government, 2021a). Indeed, international public finance for fossil fuels has been on a declining trajectory — down 35% from 2016–2018 levels in the 2019–2021 period — but still stood at twice the level provided to clean energy (O'Manique et al., 2022). However, it is not yet clear that the Glasgow Statement is being fulfilled by all signatory countries (Hodgson &


Kazmin, 2023; McGibbon et al., 2023; New Climate Institute & Climate Analytics, 2023). Moreover, while the term "unabated" (see Box 2.1 in Chapter 2) is being increasingly used in policy commitments related to fossil fuel reductions (e.g. the Glasgow Statement and the decision texts of COP26 and COP27), it is often highly contested, poorly defined, and open to interpretation regarding the required rate of carbon capture for abatement (Civillini, 2023a; IISD, 2022).

At the same time, support for a just energy transition is growing, although such discourses and policies are still mostly limited to coal power generation. As described in Box 3.2, Just Energy Transition Partnerships (JETPs) have been established with Indonesia, Viet Nam, South Africa, and Senegal, with developed nations pledging billions of dollars in climate finance focused on supporting moves away from coal dependence (European Commission, 2023; The White House, 2022c; US Department of the Treasury, 2022; US Embassy Viet Nam, 2022). Official policies or discourses related to just transitions in the oil and gas industry are more limited (Linde et al., 2022).

Some countries, driven by concerns over climate-related risk, have sought to slow further fossil fuel development and to direct support to affected communities. In Colombia. a new administration elected in 2022 announced its intention to cease licensing of new fossil fuel exploration projects, though the government has given mixed signals since, as discussed in the Colombia profile in this chapter. In the US, under a new president, the government paused oil and gas development on federal lands pending comprehensive review of the programme (US DOI, 2021a). However, due to legal challenges and political pushback, lease sales have resumed, and the administration approved the largest single oil project ever on federal lands (The White House, 2023c; US DOI, 2021c, 2022; US BLM, 2023a).

Among the countries profiled here, Colombia is the only country to have signed on to an international initiative targeted at phasing out fossil fuel production (Table 3.3). A mix of smaller and non-oil-and-gas-producing countries, as well as sub-national governments from several major producing countries, have joined the Beyond Oil and Gas Alliance (BOGA), "an alliance of 'first-mover' governments and stakeholders that are working together to facilitate the managed phase-out of oil and gas production" (BOGA, n.d.-a). BOGA has recently launched a fund to help countries in the Global South to explore development pathways that avoid dependence on oil and gas production (BOGA, n.d.-a). As noted in Box 3.1, developing countries

²² SOEs account for almost all of China's coal production, 90% of India's, and smaller shares of Indonesia's (IEA, 2019, p. 242). These countries respectively account for 50%, 10%, and 7% of global coal production (IEA, 2022c)



with major unexploited oil and gas resources face significant economic and other risks as potential late-comers to fossil fuel development. The Fossil Fuel Non-Proliferation Treaty (FFNPT) offers another example of an international initiative to promote a coordinated phase-out of fossil fuel production, endorsed by six Small Island Developing States and 84 city and sub-national governments as of August 2023 (FFNPT, 2023). In August 2023, Colombia joined BOGA as a "friend" but not yet a "core member" (MME, 2023d).

There is now growing interest in what Paris-aligned fossil fuel production pathways might look like at the national level and how they can be made fair and equitable (BOGA, n.d.-b; Calverley & Anderson, 2022; Nacke et al., 2022; United Nations Secretary-General, 2023). Providing country-specific, Paris-aligned fossil fuel decline pathways is beyond the scope of this year's Production Gap Report. Doing so would require a values-based determination of an equitable distribution of the remaining amount of fossil fuels that could be extracted under the remaining carbon budget, taking into account factors such as countries' relative capacity to transition away from fossil fuel production, relative economic dependence on fossil fuel production, relative costs of production, and historical responsibility (Caney, 2016; Muttitt & Kartha, 2020; Pye et al., 2020). Nevertheless, as explored in the 2020 Production Gap Report, countries with higher capacity and lower dependence on fossil fuel production are equipped for a faster transition than the global average (SEI et al., 2020, Chapter 4). However, as Chapter 2 of this report details, the combined planned/projected production trajectories

of fossil fuels in 10 high-income countries or in 12 countries with relatively lower economic dependence on fossil fuel production, alone, would already exceed global levels under the 1.5°C-consistent pathways by 2040.

The country profiles that follow show that a transition away from coal is now underway in many parts of world. Some countries, such as Germany, Canada, South Africa, and the US are planning for a continuing or future decline in coal production or exports and are investing domestically and internationally to support alternative development pathways for historically coal-dependent communities. Other countries still anticipate continued and growing domestic and international markets for their coal production, with India aiming to nearly double production this decade (with just transition also emerging on the agenda), and the Russian Federation seeking to increase exports to Asia-Pacific markets.

In contrast, there are few indications that major oil and gas producers are tempering their plans for expansion or preparing oil- and gas-dependent communities for a transition. Most are instead focusing on reducing GHG emissions from production activities, though only slightly over 30% of global production is under comprehensive, measurement-based, reporting systems such as UNEP's Oil and Gas Methane Partnership 2.0, and companies have thus far reported less than 1% of estimated global methane emissions from oil and gas (UNEP, 2022a). Many are also counting on future large-scale deployment of fossil fuel abatement technologies and/or carbon dioxide removal methods (see Box 2.1) to enable continued or growing oil and gas production. However, even with the successful implementation of these mitigation strategies, global production and use of all fossil fuels must still decline rapidly and substantially by 2050 to limit warming to 1.5°C, starting now, as Chapter 2 shows.

As described above and in the country profiles, there are some encouraging developments compared to the 2021 Production Gap Report. In addition to Germany and Indonesia, more countries (i.e. Canada and China) have begun to develop scenarios for domestic fossil fuel production that are consistent with their national or global net-zero or carbon-neutrality targets. Meanwhile, discourses on just transitions for fossil-fuel-dependent workers and economies are advancing in many countries, though implementation and investments are still lacking. And, as illustrated in Table 3.3, most major fossil-fuel-producing countries have committed to reducing the emissions intensity of their fossil fuel production. However, except for Colombia, these countries have not yet acknowledged, committed to, or prepared for an active transition away from coal, oil, and gas production consistent with national, let alone global, climate goals.

Table 3.3

Membership and signatory status of the 20 countries profiled in this chapter in international climate initiatives related to fossil fuels, as of August 2023.

Country	Net-Zero Producers Forum member	Global Methane Pledge participant	Glasgow State- ment signatory	Powering Past Coal Alliance member	Fossil fuel phase-out alliance or treaty ^a
Australia		✓			
Brazil		✓			
Canada	~	✓	✓	~	
China					
Colombia		✓			"Friend" of BOGA ^b
Germany		✓	✓	~	
India					
Indonesia		✓			
Kazakhstan					
Kuwait		~			
Mexico		✓			
Nigeria		✓		~	
Norway	~	✓			
Qatar	~				
Russian Federation					
Saudi Arabia	✓	✓			
South Africa					
UAE	✓	✓			
UK		✓	~	~	
US	✓	✓	~		

Examples include membership in the Beyond Oil and Gas Alliance (BOGA) or endorsement of the Fossil Fuel Non-Proliferation Treaty (FFNPT)
 Colombia signed on to the BOGA Declaration but is not yet a "Core Member"; see https://beyondoilandgasalliance.org/who-we-are/

Sources: Global Methane Pledge (n.d.); Powering Past Coal Alliance (n.d.); UK Government (2021a); US DOE (2022b)

Box 3.1 Challenges for oil and gas resource holders in Africa: achieving energy access and development in a carbon-constrained world

African governments must make tough and far-reaching decisions as they seek to close energy availability, access, and equity gaps that have hampered social and economic development (ADB, 2022a; Sokona et al., 2023). On one hand, many countries in Africa possess an abundance of both fossil fuel and renewable energy resources that could help meet domestic demand and generate export revenue. On the other hand, their access to the finance needed to develop those resources is limited, and global efforts to reduce GHG emissions create stranding risks for investing in new fossil fuel projects. Under a rapidly shrinking carbon budget to limit global warming to 1.5°C and intensifying climate impacts, achieving global net-zero emissions by mid-century means that African countries will have to develop and diversify away from dependence on long-lived fossil fuel infrastructure (ADB, 2022a; Sokona et al., 2023).

Yet, between 2010 and 2020, 40% of all the gas discovered worldwide was in Africa, largely concentrated in Tanzania, Mozambique, Egypt, Senegal, and Mauritania (IEA, 2022a; UNU-INRA, 2019). Today, over 200 companies are actively pursuing fossil expansion in 48 out of the 54 African countries, exploring or developing new fossil fuel reserves or developing new fossil infrastructure such as liquefied natural gas (LNG) terminals and pipelines or gas- and coal-fired power plants in Africa (Schücking, 2022).

Moreover, in the wake of the war in Ukraine, European governments have looked to Africa and its fossil fuel resources as they seek alternative ways to meet their energy needs, even as they doubled down on their own clean energy transitions (Kemfert et al., 2022; Mulugetta et al., 2022; Sokona et al., 2023). While countries in North Africa are well-placed to benefit in the short-term given their existing export infrastructure, new oil and gas producers must carefully consider the risk of asset-stranding in the long run.

Developing fossil gas infrastructure, if managed by strong multi-stakeholder institutions, has the potential to yield some short- to medium-term economic

returns and societal benefits. However, despite the need to improve energy access across the continent, much of the gas produced on the continent could be destined for export (Sokona et al., 2023). In the case of Mozambique, expected economic benefits from gas production and exports have not materialized; its gas discovery a decade ago has instead been linked to increased domestic conflict, alleged corruption, and economic distortion (Gaventa, 2021).

Energy debates in countries that face critical decisions about development of their fossil fuel resources risk being driven by short-term considerations and transient geopolitical interests that might lock in long-term economic risks and state liabilities for rehabilitation and clean-up of abandoned coal mines and oil and gas wells. The near-term social, environmental, and public health harms of oil and gas development and associated water and air pollution are also significant, as documented in Nigeria and Mozambique (Gaventa, 2021; Obi et al., 2021; Raimi et al., 2022).

Many African economies have yet to craft economic diversification strategies to facilitate structural transformation and break away from primary commodity dependence. In the absence of such strategies, oil and gas extraction will be based on economic rents, creating structural dependence, tied to the fluctuations of the world market and inscribed in global value relations (Greco, 2020).


This comes with a number of inherent risks, including lower prices and revenue if and as countries transition away from oil and gas, and higher exposure to significant asset-stranding by newer producers (Geuskens & Butijn, 2022; Leke et al., 2022). African oil and gas assets are, on average, 15-20% more costly to develop and operate and 70-80% more carbon-intensive than global oil and gas assets, due to heavy crudes and the need for high-cost extraction technologies (Leke et al., 2022). Higher production costs thus could make many African producers less competitive in global markets and their assets more likely become stranded sooner.

Box 3.1 Challenges for oil and gas resource holders in Africa: achieving energy access and development in a carbon-constrained world (cont.)

In addition, many non-African countries are implementing carbon pricing mechanisms, including border carbon prices, that could have negative impacts on African countries dependent on oil and gas exports, giving further reason to invest early in clean energy systems to avoid long-term trade-related barriers (Leke et al., 2022).

In summary, the pursuit of oil and gas resources poses considerable risks for African countries and

is misaligned with efforts needed to meet the Paris Agreement's long-term temperature goal. African countries, like many others, face the need to ensure energy access and prosperity, while leapfrogging or diversifying away from fossil fuels to create cleaner and fairer energy systems (Sokona et al., 2023). The success of such diversification efforts will depend on access to technology, means of implementation, debt relief, and finance at a fair price (Sokona et al., 2023).



Box 3.2 Just Energy Transition Partnerships (JETPs)

JETPs are long-term multilateral partnerships between wealthier and emerging economies that launched in 2021 and have become a focus of international climate finance policy. The partnerships use diplomatic and political engagement to support emerging countries in achieving low-carbon development objectives, including the accelerated retirement of coal-fired power stations, and providing tools and funds to catalyse the public and private finance needed for a clean energy transition. As of March 2023, donor countries include Canada, Denmark, France, Germany, Italy, Japan, Norway, the European Union (EU), the UK, and the US, with additional private sector and finance institution commitments through the Glasgow Financial Alliance for Net Zero (Kusuma, 2023).

Two of the four recipient countries — South Africa and Indonesia — are major coal users and producers. A third, Viet Nam, is also a major coal user, while the fourth JETP in Senegal, an emerging oil and gas producer, is focused on support for renewable energy. The goal of the JETP process is to support countries' self-defined development pathways as they move away from high-emitting fossil fuel production and consumption, while mitigating the impacts of reduced production by supporting a just transition for affected groups (Kramer, 2022).

South Africa's JETP emerged first, with the announcement at COP26 of an initial USD 8.5 billion of additional, concessional and market rate finance from donor countries (Burton, 2022). In 2022, South Africa produced an investment plan which estimated the needs for mitigation (in electricity, coal, transport, and industry) and just transition activities at USD 98 billion from 2023 to 2027, with investment beyond the initial USD 8.5 billion to be raised from the private sector (Presidency of Republic of South Africa, 2022).

Since then, JETPs have been agreed for Indonesia with an initial USD 20 billion, Viet Nam with an initial USD 15.5 billion, and Senegal with an initial EUR 2.5 billion (USD 2.6 billion) in commitments from G7 countries (European Commission, 2022, 2023; US Department of the Treasury, 2023).

While the scope of the JETPs varies between countries, most have focused on reducing emissions from the power sector by accelerating coal retirements, ramping up renewable energy deployment, and upgrading grid infrastructure to enable high renewables penetration. The 'J' in JETP is a result of South Africa being the first JETP announced, reflecting the prominence of just transition in the country's mainstream political discourse (Connolly, 2022).

The success of JETPs will depend on four developments: 1) maintenance of high-level political buy-in from both focus countries and donors (Burton, 2022); 2) provision of genuinely concessional public international finance; 3) better involvement of civil society and labour voices in consultations to increase transparency and ensure pathways reflect the interests of workers and communities, particularly those affected by the transition (Wemanya et al., 2022); and 4) recognition of context-specific development and diversification needs of different countries.

China

Announced climate ambitions

China's updated NDC, submitted in October 2021, "aims to have CO₂ emissions peak before 2030 and achieve carbon neutrality before 2060" (Government of China, 2021, p. 2).

Government views on domestic fossil fuel production

In recent years, the "clean and efficient" development of fossil fuels and bolstering China's energy security have emerged as central themes in government discourse for achieving the "dual-carbon" goals (i.e. peak emissions and carbon neutrality) (Li, 2023; Xi, 2022; NDRC, 2022b; NEA, 2023). For example, at the 20th National Congress of the Chinese Communist Party in October 2022, the President of China stated: "We will advance initiatives to reach peak carbon emissions in a well-planned and phased way in line with the principle of building the new before discarding the old ... Coal will be used in a cleaner and more efficient way, and greater efforts will be made to explore and develop petroleum and natural gas, discover more untapped reserves, and increase production" (Xi, 2022, pp. 44-45). Narratives around ensuring energy security through self-sufficiency, along with maximizing domestic coal production and expanding domestic oil and gas production to achieve this goal, appear in many government decrees and publications (NDRC & NEA, 2022; NEA, 2022).

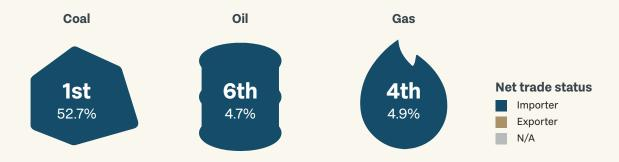
The "green and low-carbon transition" strategy laid out by the National Energy Administration in 2023 similarly aspires to "improve the ability to guarantee the supply of clean coal and oil and gas", including through CCUS, alongside plans to develop renewable energy (NEA, 2023). (The world leader in renewable power, China has doubled its installed wind and solar capacity since 2017 and is set to meet its 2030 targets

five years ahead of schedule (Mei et al., 2023)). In recent corporate reports, the fully state-owned China National Petroleum Corporation (CNPC) labels gas as a "clean" fuel, and sees it "as a critical contributor in the future energy system" (CNPC, 2021, p. 20, 2022, pp. 14-15).

Plans and projections for domestic fossil fuel production

China's fossil fuel production is dominated by several large SOEs (G20 Peer-review Team, 2016). Since no official government projections of fossil fuel production are publicly available for China, this report relies on outlooks provided by its SOEs, whose energy scenarios are now all aligned with China's 2060 carbon-neutrality goal. As shown in Figure 3.2, CNPC projects that national gas production will increase by 56% between 2020 and 2030, and by 13% between 2030 and 2050; oil production is expected to remain flat between 2020 and 2030, before declining by 10% between 2030 and 2050 (CNPC ETRI, 2022). Currently, around 7% of China's coal consumption is met by imports; this figure is expected to reach zero by 2030 and remain so through 2060, according to Sinopec, a fully state-owned petroleum and chemical company (Sinopec EDRI, 2022). Based on coal import projections by Sinopec and different consumption projections by CNPC and Sinopec, coal production is estimated to reach around 3.7-3.9 billion tonnes in the 2025-2030 period before declining (CNPC ETRI, 2022; Sinopec EDRI, 2022). However, the China Coal Industry Association has set a 2025 coal production target of 4.1 billion tonnes (CCIA, 2021), and China's domestic coal and gas production reached record highs in 2022 of around 4.5 billion tonnes and 220 billion cubic meters, respectively (National Bureau of Statistics of China, 2023).

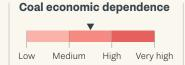
Rank of country in, and share of, global production, and net trade status



Fossil fuel transition capacity and dependence indicators

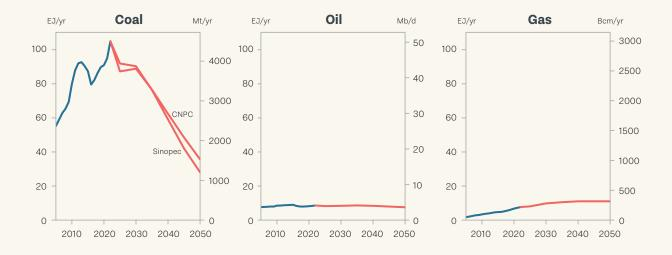
Income level **Upper-middle** income

Coal direct employment coal miners per 1,000 workers



Share of GDP from oil & gas production 3%

Historical (2005-2022) and projected coal, oil, and gas production for China. Sources: Coal production projections are based on consumption and import projections from the Sustainable Transition Scenario (STS) in CNPC's 2060 World and China Energy Outlook (2022 Edition) (CNPC ETRI, 2022) and the Coordinated Development Scenario from Sinopec's 2060 China Energy Outlook (Sinopec EDRI, 2022). Oil and gas production projections are from the STS in CNPC's 2060 World and China Energy Outlook. Historical data are from China's National Bureau of Statistics (2023).



Government support for domestic fossil fuel production

- In 2021, China's central, provincial, and local governments provided — in the form of direct budgetary transfers and tax expenditures — CNY 9.1 billion (USD 1.4 billion) for coal production and CNY 8.1 billion (USD 1.3 billion) for oil and gas production (OECD, 2023b).
- As described above, the Government of China is promoting the concept of "clean" fossil fuel production and use. In 2021-2022, China's central bank issued state-backed loans totalling around CNY 300 billion (USD 46 billion) to support the "clean and efficient use of coal" and enhance coal production and stockpiling (People's Bank of China, 2022).
- In February 2022, the National Development and Reform Commission (NDRC) approved three new coal mine projects that will together require CNY 24.1 billion (USD 3.6 billion) in investments (Bloomberg News, 2022).

Government support for international fossil fuel production

The majority state-owned Bank of China pledged to end financing for new coal mines and coal-fired power plants overseas in late 2021, following an announcement by the President of China at the UN General Assembly in September 2021 that China will stop building coal-fired power plants overseas (Xie, 2021).

China does not release official data on its overseas development finance. According to an independent assessment, the state-owned Chinese Development Bank (CDB) and Chinese Export-Import Bank (CHEXIM) — the two main financial institutions funding overseas projects provided no new energy finance commitments to foreign governments in 2021, the first time this happened since 2000 (Global Development Policy Center, 2022). Nevertheless, CDB and CHEXIM have provided more energy sector loans to public entities than any other lender in the world, providing at least USD 235 billion to international fossil fuel projects in 2000–2020, including USD 61.3 billion for coal, oil, and gas exploration and extraction (Global Development Policy Center, 2022). About 35% of this amount was provided through China's Belt and Road Initiative. CNPC is also involved in the operation and management of 52 oil and gas projects in 20 countries through this initiative (CNPC, 2021).

Policies and discourses on a managed wind-down of fossil fuel production

No specific policies were identified. Many recent government discourses on energy strategies have reiterated themes centred on achieving the "dual-carbon" goals in a "scientific and orderly manner" (e.g. NDRC & NEA, 2022; Xi, 2022), with emphasis mainly placed on the carbon-peaking goal. For example, the State Council has introduced an "Action Plan to Achieve Carbon Peak Before 2030", but no equivalent plan exists for the 2060 carbon-neutrality goal (State Council, 2021).

Policies and discourses supporting a just and equitable transition away from fossil fuel production

No specific policies were identified. The NDRC and NEA have highlighted the need to "study and improve support policies for the withdrawal and transformation development of coal enterprises, as well as placement of employees" (NDRC & NEA, 2022).

United States of America (US)

Announced climate ambitions

In early 2021, the US updated the GHG emissions reduction target in its NDC to 50-52% below 2005 levels by 2030 and announced a goal of net-zero emissions by 2050 (The White House, 2021b, 2021c).

Government views on domestic fossil fuel production

The US continues to be the top oil and gas producer in the world, and is fourth in coal production (on an energy basis) (IEA, 2023a). Soon after taking office, the current US administration revoked the permit for the Keystone XL oil pipeline, citing concerns that it would undermine the country's leadership role in global climate action (The White House, 2021a), and paused the leasing of federal lands and offshore waters for oil and gas extraction until a comprehensive review of the leasing programme was completed (US DOI, 2021a, 2021b). Following a legal challenge by 13 states in 2021, a federal judge ordered the federal government to resume oil and gas leasing on federal lands and offshore waters until a final ruling is made, resulting in a significant increase in drilling permits issued (US BLM, 2023b; US DOI, 2021c). In light of increasing energy prices and concerns over energy security due to the war in Ukraine, the current US administration encouraged oil and gas companies to boost investment and ramp up domestic production (The White House, 2022a, 2022b).

Energy Secretary Jennifer Granholm has reiterated the country's need for fossil fuels through 2050, and for fossil fuel emissions to be "abated" with carbon management technologies (US DOE, 2023b). The recently enacted Inflation Reduction Act (IRA) is considered by the White House as "the most significant action Congress has taken on clean energy and climate change in the nation's history" (The White House, 2023a). While the IRA places a USD 900 per

tonne fee on methane emissions from oil and gas facilities that exceed a specified emissions threshold, it also includes concessions to the oil and gas industry as noted below (117th Congress, 2022).

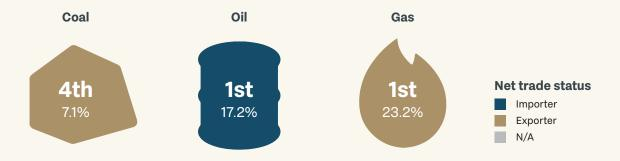
Plans and projections for domestic fossil fuel production

The US Energy Information Administration (EIA) forecasts that oil production will reach and remain at record high levels of 19-21 Mb/d from 2024 to 2050, while gas production is projected to continually increase, reaching 1.2 trillion cubic meters in 2050, as illustrated in Figure 3.3 (US EIA, 2023a). The additional oil and gas volumes are largely destined for exports. Conversely, coal production is projected to drop by 43% between 2021 and 2030, followed by a more gradual long-term decline.

Government support for domestic fossil fuel production

- In July 2022, the US became the world's leading exporter of LNG, and further major expansion is planned, including a doubling of liquefaction capacity by 2027 (BloombergNEF, 2023; US EIA, 2022). As of March 2023, the US Department of Energy had authorized 18 large-scale LNG export projects totalling 450 billion cubic meters per year of capacity, with nearly half of that capacity awaiting final investment decisions (US DOE, 2022a, 2023a).
- The IRA mandates the Department of Interior (US DOI) to conduct four oil and gas lease sales in the Gulf of Mexico Outer Continental Shelf by the end of 2023. It also makes wind and solar development on federal lands contingent on further oil and gas lease sales over the next decade (117th Congress, 2022).

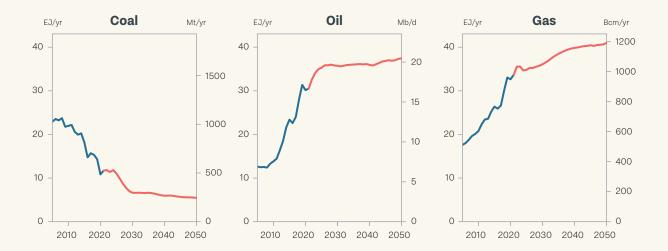
Rank of country in, and share of, global production, and net trade status



Fossil fuel transition capacity and dependence indicators

Share of GDP from oil Income level **Coal direct employment** Coal economic dependence & gas production coal miners per **High income** 1,000 workers Medium High Very high

Figure 3.3 Historical (2005-2021) and projected coal, oil, and gas production for the US. Sources: Reference scenario from the EIA Annual Energy Outlook 2023 (US EIA, 2023a).



- In March 2023, the federal government approved the largest single oil project on federal lands, the ConocoPhillips Willow project in Alaska, which is projected to produce up to 180,000 barrels of oil a day as early as the late 2020s (US BLM, 2023c; US DOI, 2023).
- Federal and state governments continue to provide over 60 subsidies to coal, oil, and gas producers, with a total worth of nearly USD 4 billion in 2021 (OECD, 2023b). In its 2023 budget, the US government proposed the elimination of tax subsidies for major oil and gas companies (The White House, 2023b), though the proposal has yet to be passed by the US Congress.
- Several exemptions from federal environmental regulations remain in place for fossil fuel producers, including for hazardous waste clean-up requirements (Achakulwisut et al., 2021; Brady & Crannell, 2012; Congressional Research Service, 2020; Goldman et al., 2013; Simms, 2017). The US Congress recently reduced the scope and powers of the National Environmental Policy Act, which serves as the main environmental review process for many large fossil fuel projects (118th Congress, 2023).

Government support for international fossil fuel production

In 2021, the US government spent over USD 90 million on fossil fuel production abroad via the US Export-Import Bank (EXIM) and a further USD 25 million in 2022 (EXIM, 2023a; OCI, 2023). Additionally, up to USD 1.5 billion was allocated by the US International Development Finance Corporation in 2021 in political risk insurance for a new natural gas liquefaction facility in Mozambique (DFC, 2021; OCI, 2023). During COP26, the US and 39 other countries signed onto the Glasgow Statement, pledging to halt public financing for unabated fossil fuel energy projects abroad by the end of 2022 and spend on clean energy instead (UK Government, 2021a). EXIM has since approved USD 99.7 million for a refinery expansion in Indonesia (EXIM, 2023b).

Policies and discourses on a managed wind-down of fossil fuel production

The current US administration has proposed restricting future oil and gas leasing on 5.3 million hectares in the Alaskan National Petroleum Reserve and designated 1.1 million hectares of the Arctic Ocean off limits for future oil and gas leasing, in perpetuity (The White House, 2023c; US DOI, 2023). The State of California, the seventh-largest oil-producing state (US EIA, 2023b), is an associate member of BOGA, which aims to facilitate a managed phase-out of oil and gas production (BOGA, n.d.-a).

Policies and discourses supporting a just and equitable transition away from fossil fuel production

Domestically, USD 22 billion has been allocated by the US government towards communities impacted by the closure of coal mines or power plants. Projects in these "energy communities" include, for example, redeveloping power plant sites and pilot testing the extraction of critical minerals from abandoned coal mine waste streams (The White House, 2023d).

To support coal miners affected by black lung disease, the IRA set higher excise tax rates on coal producers to fund the Black Lung Disability Trust Fund, which ensures affected miners and their dependents receive health, disability, and survivor's benefits (Environmental and Energy Law Program, 2022; Szymendera et al., 2023). US states including Colorado, New York, and New Mexico have created state-level just transition plans to support affected workers in the oil and gas sector (Aklin & Urpelainen, 2022).

Russian Federation

Announced climate ambitions

The Russian Federation's NDC aims to reduce net GHG emissions to 30% below 1990 levels by 2030 (Government of the Russian Federation, 2022a), a goal unchanged since 2015. The Russian Federation has also announced its intention to achieve carbon neutrality (a balance between emissions and sequestration) by 2060 (Government of the Russian Federation, 2022b; President of the Russian Federation, 2021).

Government views on domestic fossil fuel production

The Government of the Russian Federation adopted its existing energy strategy to 2035 in June 2020 (Government of the Russian Federation, 2020b), prior to the announcement of its net-zero 2060 goal, the war in Ukraine, associated sanctions, and other geopolitical developments. As of August 2023, a new energy strategy to 2050 is under development (Ministry of Energy, 2023a). The President of the Russian Federation indicated that the new strategy may include a reorientation of fossil fuel exports towards Asia-Pacific markets and accelerated monetization of oil reserves (President of the Russian Federation, 2022).

The Government of the Russian Federation has highlighted the significance of boosting coal exports from the Russian Federation to the Asia-Pacific and Atlantic regions, reducing dependence on imported mining technologies, and developing a bulk carrier fleet (Government of the Russian Federation, 2022c). In March 2023, the President of the Russian Federation noted energy cooperation with China was expanding and that Russian gas exports to China will reach at least 98 billion cubic meters by 2030 (not including another 100 million tonnes of liquefied natural gas). They also stated that

agreement had been reached on most of the parameters for a new pipeline across Mongolia with the capacity to export 50 billion cubic meters of Russian gas to China (President of the Russian Federation, 2023).

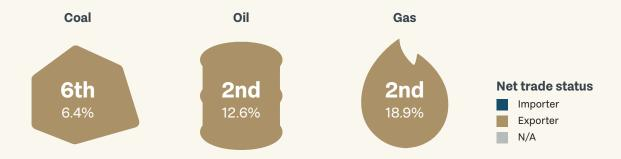
Plans and projections for domestic fossil fuel production

The Government of the Russian Federation projects fossil fuel production for "low" and "high" scenarios. As illustrated in Figure 3.4, the most recent plans, adopted in 2020 and 2021, foresee increases in production by 2035 relative to 2021 levels of 11% (low) and 53% (high) for coal, and 6% (low) and 32% (high) for gas (Alifirova, 2021; Government of the Russian Federation, 2020a, 2020b). In contrast, the potential growth in oil production is more limited, ranging from a decline of 12% (low) to an increase of 6% (high) by 2035 relative to 2022 levels (Alifirova, 2021; Central Dispatch Department of the Fuel and Energy Complex, 2021), due to the depletion of deposits and the imposition of high taxes (Kozlov, 2021).

Government support for domestic fossil fuel production

- Tax breaks and budget expenditures for fossil fuel production totalled RUB 884 billion (USD 12 billion) in 2020, with most support associated with exemptions from or reductions of extraction taxes for oil and gas (OECD, 2023b).
- As part of the reorientation of fossil fuel exports from Europe to Asia, the Government of the Russian Federation incentivizes the creation of corresponding pipeline, railway, seaport, LNG terminal, and power grid infrastructure, as well as the construction or purchase of oil tankers and bulk carriers (Xu & Nazarov, 2022). For example, state-owned

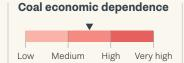
Rank of country in, and share of, global production, and net trade status



Fossil fuel transition capacity and dependence indicators

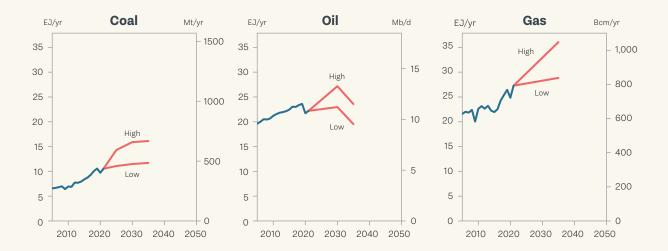
Income level **Upper-middle** income

Coal direct employment coal miners per 1,000 workers



Share of GDP from oil & gas production 19%

Historical (2005–2021) and projected coal, oil, and gas production for the Russian Federation. Sources: Coal projections are from the Energy Strategy and the Development of the Coal Industry until 2035 (Government of the Russian Federation, 2020b, 2020a); oil and gas projections are from General Scheme for the Development of the Oil and Gas Industries until 2035 (Alifirova, 2021; Central Dispatch Department of the Fuel and Energy Complex, 2021). All projections contain two scenarios, "High" and "Low". Historical data are from the IEA (2023a).



railway and grid companies are investing RUB 2 trillion (USD 27 billion) in a project that will expand coal transportation and exports through the eastern part of the Russian Federation (Ministry of Energy, 2023a; TASS, 2022a). Additionally, a development plan for the Northern Sea Route has been approved, with a goal to transport up to 30 million tonnes of cargo per year by 2035, mainly consisting of oil, LNG, gas condensate, and coal (TASS, 2022b).

■ Oil and gas companies continue to receive government preferences for the mineral extraction tax due to the implementation of new fossil fuel production projects, including in the Arctic, and are claiming new tax breaks due to the increased costs (Dyatel, 2023).

Government support for international fossil fuel production

The Government of the Russian Federation and state-owned companies are involved in international fossil fuel production projects, including Gazprom investments in gas development in Bolivia, and oil and gas sector investments in Uzbekistan backed by the Russian Development Bank and Export Insurance Agency (OCI, 2023). Sanctions have affected international activity (Edovina, 2022); in 2020, Russian state-controlled company Rosneft sold all of its assets in Venezuela, including five oil-producing companies, to a company wholly owned by the Government of the Russian Federation due to US sanctions on Venezuela (Tétrault-Farber & Astakhova, 2020). Russian state-owned company Zarubezhneft is developing oil and gas fields in Viet Nam (Interfax, 2022) and Indonesia (Evans, 2022).

Policies and discourses on a managed wind-down of fossil fuel production

There is no public discussion indicating that the Government of the Russian Federation agencies or SOEs have considered the need or are planning to wind down fossil fuel production or consumption.

Policies and discourses supporting a just and equitable transition away from fossil fuel production

No specific just transition policies or discourses were identified. However, there are initiatives to diversify the economy in some fossil-fuel-dependent regions. For example, in November 2022, the Government of the Russian Federation approved the creation of a special economic zone in Kuzbass, the country's main coal-mining region, to incentivize the development of other industries, such as mineral fertilizers, lime, medical furniture, and food products (Government of the Russian Federation, 2022d).

Saudi Arabia

Announced climate ambitions

Saudi Arabia updated its NDC in late 2021 with the aim to reduce, avoid and remove GHG emissions of 278 million tonnes of CO₂ equivalent per year (MtCO₂eq/yr) by 2030, up from 130 MtCO₂eq/yr as pledged in its first NDC (Kingdom of Saudi Arabia, 2021), though the baseline is not specified. Together with its NDC update, Saudi Arabia announced a 2060 net-zero target (Saudi & Middle East Green Initiatives, 2021).

Government views on domestic fossil fuel production

Aramco, a state-owned enterprise that holds 17% of global proven petroleum reserves, administers all oil and gas exploration and extraction in Saudi Arabia. Aramco has announced a 2050 net-zero GHG target across owned and operated assets though only for its operational emissions (Aramco, 2021c). Aramco has indicated its intention to continue being a major producer, owing to its position as "one of the lowest-cost lowest-carbon producers globally" and its expectations that "the world will likely continue to need oil and gas for the foreseeable future" (Aramco, 2023a).

Plans and projections for domestic fossil fuel production

In 2022, Aramco's average fossil fuel production was 13.6 million barrels of oil equivalent per day, including 11.5 Mb/d of liquids (Aramco, 2023a). In early 2023, Aramco indicated it will continue its investments in future growth projects, including the expansion of its maximum sustainable capacity from 12 Mb/d in 2022 to 13 Mb/d by 2027 as well as growing its gas production capacity, to meet future demand (Aramco, 2023a).

There are few publicly available government documents that reveal planning assumptions or government intentions for future domestic oil and gas production. An exception is Aramco's updated Base Prospectus (Aramco, 2021a). As illustrated in Figure 3.5, it forecasts that Saudi Arabia's domestic oil production will increase at an annual rate of 1% from 2015 to 2050 under a scenario where global oil demand levels off by 2037, and by 0.7% over the same period under a more rapid transition scenario where demand declines after 2019 (Aramco, 2021a, p. 159). This represents total growth of 47% or 26%, respectively, between 2015 and 2050. The prospectus also projects that gas production will increase by 40% between 2019 and 2030, primarily driven by domestic demand for power generation, and the refining and industrial sectors (Aramco, 2021a, p. 163).

Government support for domestic fossil fuel production

- Aramco's capital expenditure in 2022 was USD 37.6 billion, an increase of 18% from 2021 (Aramco, 2023b). Aramco expects its capital expenditure to grow in 2023 to USD 45-55 billion, including external investments, and again through the middle of the decade (Aramco, 2023a, p. 42). Aramco has forecast that oil and gas will "remain essential for the foreseeable future" and warned that underinvestment could lead to higher energy prices. "To leverage our unique advantages at scale and be part of the global solution, Aramco has embarked on the largest capital spending program in its history," the company noted (Aramco, 2023a).
- No other information is publicly available on tax expenditures other measures that support fossil fuel production in Saudi Arabia.

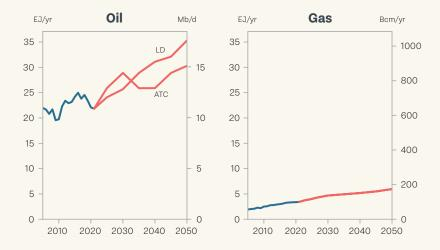
Rank of country in, and share of, global production, and net trade status



Fossil fuel transition capacity and dependence indicators

Income level Coal direct employment Coal economic dependence Share of GDP from oil & gas production **50% High income** N/A N/A

Historical (2005–2021) and projected oil and gas production for Saudi Arabia. Sources: Oil and gas projections are from Saudi Aramco's Base Prospectus 2021 (Aramco, 2021a). For oil, two scenarios — "levelling of demand" (LD) and "accelerated transition case" (ATC) — are provided. Historical data are from the IEA (2023a).



Government support for international fossil fuel production

While Aramco has expanded its international presence with 14 subsidiary offices and several overseas refining and chemical joint ventures, it is not involved in fossil fuel production overseas (Aramco, 2021b).

Policies and discourses on a managed wind-down of fossil fuel production

No government policies or discourses to support a managed wind-down of fossil fuel production were identified. Saudi Arabia has a long history of engaging in international climate negotiations around issues related to oil and the impact of climate change mitigation on economies that are highly dependent on fossil fuel revenues (Depledge, 2008; IEA, 2021). Saudi officials have advocated for managing GHG emissions through measures including cleaner production processes, energy efficiency, expanding renewables, and CCUS (Krane, 2022).

Policies and discourses supporting a just and equitable transition away from fossil fuel production

While no direct policies or discourses regarding a just transition from fossil fuels were identified, the Government of Saudi Arabia is conscious that climate change mitigation measures might adversely impact the economy, should demand for oil and gas export products fall in a carbon-constrained future (Aramco, 2021a, p. 117). In 2022, Aramco established a USD 1.5 billion Sustainability Fund "to support a stable and inclusive energy transition" (Aramco, 2023b), though none of the investment categories target a transition away from fossil fuel production (Aramco Ventures, 2022).

Australia

Announced climate ambitions

In June 2022, Australia updated its NDC, raising its emission reduction target to 43% below 2005 levels by 2030, up from the prior target of 26-28%. New legislation codifies Australia's emissions targets, including net-zero emissions by 2050, requires the government to account for progress, and mandates the independent Climate Change Authority to advise on strengthened targets for future NDC updates (Parliament of Australia, 2022).

Government views on domestic fossil fuel production

Australia is one of the world's top two LNG and coal exporters, and its coal and gas industries have strong influence in political debate, diplomacy, economic strategy, and policy development, both nationally and in fossil-fuel-exporting states (Disavino, 2021; Hamilton et al., 2023; IEA, 2023a). In March 2023, the Minister for Resources noted to Parliament that "Australia's coal and gas resources are essential for energy security, stability and reliability both domestically and across the Asia-Pacific and will be needed for decades" (King, 2023). Ministers have rejected calls to ban new fossil fuel projects (Thompson, 2023).

A government list of "major projects" showed 69 coal projects and 49 new oil and gas projects in the pipeline (Department of Industry, Science and Resources, 2022a). These together represent nearly 5 GtCO2eq of potential emissions, though not all are expected to materialize, as some of the projects are at announcement or feasibility stage (Campbell et al., 2023).

A small number of projects have been cancelled by government decisions to rescind licenses or reject approvals, and through legal challenges under environmental laws. Some state governments have imposed regional bans on some forms of production. For example, the state of Victoria has banned hydraulic fracturing (Parliament of Victoria, 2022), though still allows conventional gas production.

Fossil fuel production is a major source of Australia's domestic emissions, accounting for 19% of the total in 2021 (DCCEEW, 2023a), and half of the emissions covered by the Safeguard Mechanism, a baseline-and-credit scheme that covers large industrial facilities and ensures that absolute aggregate emissions covered by the scheme fall over time. Covered facilities, including coal mines and gas projects, will need to reduce emissions or acquire and surrender offsets; new facilities, including gas projects, face more stringent emission constraints (DCCEEW, 2023b). The impact of these changes on fossil fuel production remains unclear, though reactions by Australia's gas importers suggest an expectation of material effects on future gas production (Morton, 2023).

Plans and projections for domestic fossil fuel production

Recent energy trade projections by the government see coal production increasing slightly to 2025, then remaining constant to 2028 (Figure 3.6), with the overall increase shared between metallurgical and thermal coal. Production of gas is projected to slightly decline to 2025, then remain constant to 2028, with the export share constant around 70% (Department of Industry, Science and Resources, 2023). The government's emission projections to 2035 assume a modest decline in coal mining, due in part to reduced domestic consumption, and a small increase in LNG production and exports (DCCEEW, 2022, pp. 45, 47).

Government support for domestic fossil fuel production

Fiscal support for fossil fuel production includes the Fuel Tax Credit Scheme, of which coal mining is among the largest beneficiaries (Australian Taxation Office, 2021); tax incentives under the Petroleum Resource Rent Tax (Treasury, 2023b); and direct capital expenditure for infrastructure (The Australia Institute, 2022).

Rank of country in, and share of, global production, and net trade status



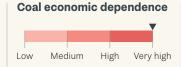
Fossil fuel transition capacity and dependence indicators

High income

Income level

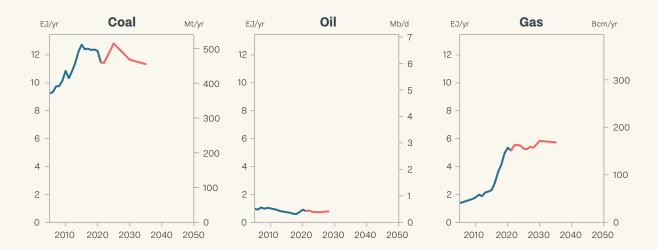
Coal direct employment coal miners per

1,000 workers



Share of GDP from oil & gas production 3%

Historical (2005–2021) and projected coal, oil, and gas production for Australia. Sources: Historical data and 2022–2028 projections for oil and gas are from the Resources and Energy Quarterly, March 2023 (Department of Industry, Science and Resources, 2023), and 2030 and 2035 gas projections are estimated from the LNG production projections provided in Australia's emissions projections 2022 (DCCEEW, 2022); 2025, 2030, and 2035 coal projections are taken from this document.



- Australia's fiscal regime for oil and gas production have allowed many operators of major projects to pay little or nothing in royalties or resource rent taxes (Bruce, 2019; Butler, 2021; Campbell, 2020). Despite being highly profitable, to date no LNG project has paid Petroleum Resource Rent Tax (Commonwealth of Australia, 2023).
- Changes to the Petroleum Resource Rent Tax announced in May 2023 will increase taxation of the gas industry somewhat, but fall short of earlier proposals for reform (Janda et al., 2023).
- The new government has removed some of its predecessor's subsidies for gas exploration and infrastructure. The government is continuing with plans to provide AUD 1.5 billion (USD 1 billion) for a new port in Darwin Harbour that could support the development of shale gas fracking in the Beetaloo Basin (Gibson, 2022). Infrastructure Australia is currently considering proposals for the government to fund gas pipelines and supporting infrastructure in the Beetaloo Basin (Infrastructure Australia, 2022), and large gas extraction projects are planned there (Reuters, 2023d).
- Financing for coal and gas has been banned through some government vehicles, including through the Powering Our Regions Fund (Bowen, 2023) and the Industry Research and Development Act (House of Representatives, 2023). Coal and gas financing is still allowed through other agencies, including Export Finance Australia and the Northern Australia Infrastructure Fund.
- The government owns and expands the rail network that transports thermal coal to the world's largest coal port at Newcastle (ARTC, 2022).

Government support for international fossil fuel production

Export Finance Australia has funded fossil fuel projects overseas and exports from Australia with more than AUD 1.6 billion (USD 1.2 billion) between June 2009 and June 2020 (Rui & Strachan, 2021). As of August 2023, the government

has not committed to end overseas government financing of fossil fuel projects.

Policies and discourses on a managed wind-down of fossil fuel production

There is no national policy framework aiming to restrict fossil fuel exploration, production, or infrastructure development. The Treasurer has directed the Treasury to conduct analysis of climate and transition impacts on Australia's national economy and budget (Wright & Foley, 2022). The Treasury is also exploring standardized requirements for financial disclosures of climate risks (Treasury, 2023a).

Independent Australian regulators have begun scrutinizing carbon risk management and greenwashing, including with regards to fossil fuel companies. Actions to date have focused on guidance statements and encouraging voluntary action (APRA, 2021; Hughes, 2023).

Policies and discourses supporting a just and equitable transition away from fossil fuel production

The government has made budget commitments that it frames as enabling regional economic transition, including a Powering the Regions Fund with AUD 1.9 billion (USD 1.3 billion) in grants, a National Reconstruction Fund with AUD 15 billion (USD 10 billion), and a Rewiring the Nation programme with funds of AUD 20 billion (14 USD billion) (Bowen & McAllister, 2022; Department of Industry, Science and Resources, 2022b).

A Net Zero Authority is to be established by legislation, building on an agency within the Department of the Prime Minister and Cabinet. The Authority is to support workers in coalmining and emissions-intensive sectors, support regions and communities to take advantage of clean energy industries, and help mobilize private investment (Department of the Prime Minister and Cabinet, 2023).

Indonesia

Announced climate ambitions

In its enhanced NDC, Indonesia pledged to reduce emissions by 31.89% by 2030, or by 43.2% with international assistance, slightly higher than the previous targets of 29% and 41%, respectively (Government of Indonesia, 2022). Indonesia has also developed a long-term strategy (LTS) to achieve "the peaking of national GHG emissions in 2030" and "rapidly progress towards net-zero emission in 2060 or sooner" (Government of Indonesia, 2021).

Government views on domestic fossil fuel production

Indonesia was the world's third-largest producer and largest exporter of coal in 2021 (IEA, 2023a). Coal and gas account for nearly 20% of the country's net goods exports, and coal royalties accounted for around 3% of government revenues in 2021 (IEA, 2022b). In 2022, Indonesia exported over 70% of its produced coal, despite a coal export ban announced at the start of the year (Reuters, 2023b). Under Presidential Regulation 112, issued in September 2022, Indonesia plans to phase out unabated coal power generation by 2050 (President of the Republic of Indonesia, 2022). However, this does not necessarily signify a reduction in coal production, as government strategy documents foresee strong government support for the expansion of downstream industries to transform low-grade coal into products for non-energy uses such as dimethyl ether (DME) and methanol (MEMR, 2021, 2022a).

The need to achieve energy independence and energy security, as well as to balance emission reduction against economic development, dominate government discourses and policies on energy (Government of Indonesia, 2021; National Energy Council, 2022). Even under a Paris-aligned scenario described in its LTS, Indonesia sees coal supply and use remaining "significant, especially in power sub-sector which will be

equipped with carbon capture and storage (CCS) systems" (Government of Indonesia, 2021, p. 61). A draft law aims to promote the development of "new energy" sources, including fossil fuels produced using new technologies, such as liquefied and gasified coal and coal methane gas (CNN Indonesia, 2023; Sambodo, 2023).

Indonesia is currently exploring goals to reach peak total emissions by 2030 and net-zero emissions by 2050 in its power sector, while ensuring a just and affordable energy transition through international support, including the JETP initiative (see Box 3.2) and the Asian Development Bank's Energy Transition Mechanism (ADB, 2022b). Although both of these mechanisms include funding for the early retirement of coal-fired power plants, Indonesia is still building new coal plants (Simon, 2023). Nothing specific to domestic fossil fuel production is mentioned within these initiatives.

Plans and projections for domestic fossil fuel production

According to Indonesia's 2021 Energy Outlook, 23 coal production is expected to grow by around 18% between 2021 and 2030, before plateauing at around 680 million tonnes out to 2050, under a "business-as-usual" scenario (see Figure 3.7) (PPIPE & BPPT, 2021). Gas production is projected to peak in 2028 at almost 3.5 trillion cubic feet and subsequently decline due to resource depletion. Oil production is also projected to decline starting around 2028 due to resource depletion.

The government has also developed coal production scenarios consistent with its climate ambitions, though has not yet incorporated such scenarios into its national energy outlooks. In its LTS, a "Current Policy Scenario" and a "Low Carbon Scenario Compatible with Paris Agreement target" see coal production peaking around 2025 and declining thereafter out to 2050 at annual rates around 1% and 3%, respectively

Rank of country in, and share of, global production, and net trade status

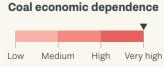


Fossil fuel transition capacity and dependence indicators

Income level Lower-middle income

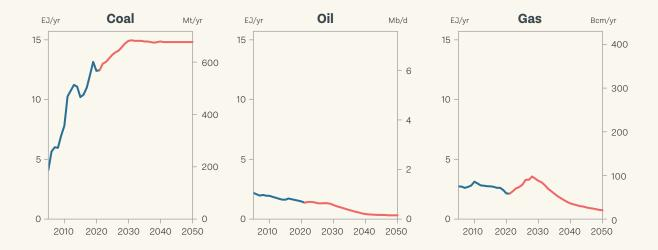
Coal direct employment

coal miners per 1,000 workers



Share of GDP from oil & gas production

Historical (2005-2021) and projected coal, oil, and gas production for Indonesia. Sources: Projections are from the business-as-usual scenario of the Indonesia Energy Outlook 2021 by the government's Research Center for Industrial Processing and Energy (PPIPE) and Agency for the Assessment and Application of Technology (BPPT) (PPIPE & BPPT, 2021). Historical data are from the IEA (2023a).



(Government of Indonesia, 2021). The government also asked the Ministry of Energy and Mineral Resources (MEMR) and the IEA to develop a "detailed scenario and policy analysis of what [its net-zero] target means for Indonesia's energy sector" (IEA, 2022b). However, the resulting roadmap does not detail pathways for domestic fossil fuel production beyond mentioning that "the government aims to provide continued support to maintain current levels of coal production" (IEA, 2022b, p. 45).

Government support for domestic fossil fuel production

- The government provided budgetary transfers and tax expenditures totalling IDR 51.4 trillion (USD 3.6 billion) for coal and IDR 3.6 trillion (USD 250 million) for oil and gas production in 2021 (OECD, 2023b).
- The government is heavily subsidizing the development of downstream industries to transform low-grade coal into products such as DME and methanol (IEA, 2022b; MEMR, 2022b; Peh, 2023). The government is also preparing regulatory measures to boost coal gasification, including cutting royalties on coal produced for this purpose, tax exemptions on midstream processes, and setting a benchmark price for coal derivatives (MEMR, 2022b).
- In 2023, the Indonesian Parliament approved a Job Creation Regulation with the same features and legal power as the annulled 2020 Job Creation Act, including the loosening of environmental safeguards for coal-mining permits and royalty fee exemptions for companies developing coal derivatives (Shafira, 2023).
- In 2023, the MEMR announced new legislation aimed at boosting the development of CCS and CCUS in the oil and gas sector, in order to reduce emissions from production

activities and potentially also for enhanced oil recovery (Sidemen, 2022).

Government support for international fossil fuel production

No support was identified.

Policies and discourses on a managed wind-down of fossil fuel production

No such policies specific to production were identified. Indonesia's LTS noted that "Substitution of fossil energy by renewable energy will cause fossil energy resources [to be] left unexploited... and become stranded assets with some economic implications to the country... The loss would be much bigger if Indonesia's mitigation strategy were in the form of extreme coal elimination (phase out)" (Government of Indonesia, 2021, pp. 66-67). At COP26, Indonesia signed on to Clause 2 (phase-out of unabated coal power by 2030/2040) but not Clause 3 (no new coal-fired power plants) of the Coal Exit Pledge; coal production itself is not addressed (CAT, 2022).

Policies and discourses supporting a just and equitable transition away from fossil fuel production

Although no policies or discourses specific to fossil fuel production were identified, Indonesia has recently started work on just energy transitions with international support, as described above. The concept was previously noted in its LTS as a need for "preparation of migration to green jobs" (Government of Indonesia, 2021), and the Indonesian G20 Presidency also pushed for the concept of an inclusive and just energy transition in the G20 Bali Leaders' Declaration (G20, 2022).

²³ This report uses the latest outlook published by the government's Research Center for Industrial Processing and Energy (PPIPE) and Agency for the Assessment and Application of Technology (BPPT) (PPIPE & BPPT, 2021), as a more recent outlook published by the National Energy Council does not provide projections for fossil fuel production (National Energy Council, 2022)

India

Announced climate ambitions

India's updated NDC, submitted in August 2022, pledges a reduction in "the emissions intensity of its GDP" of 45% by 2030, compared to 2005 levels, and an increase in the share of non-fossil power capacity to 50% by 2030 (Government of India, 2022). The document also states that this updated NDC "is a step forward towards our long term goal of reaching net-zero by 2070".

Government views on domestic fossil fuel production

India's LT-LEDS, released during COP27, commits it to a low-carbon transition "at a pace and scale that is nationally determined, without compromising development futures", and that "should not impact energy security, energy access and employment" (MOEFCC, 2022).

The Ministry of Home Affairs has noted that increasing coal production to make India self-reliant is a priority for the government (PIB India, 2022). It called on mining companies to scale up production and stressed that the government views the coal industry as being integral in generating income for states and creating multiple employment avenues. In 2022, the Ministry of Finance extended support for coal gasification and incentives for commercial mining, and the Ministry of Coal launched the country's largest-ever auction of coal-mining blocks (Ministry of Coal, 2022b). The government also plans to increase domestic oil and gas exploration and production to support growing domestic demand (Mohanty & Ratnajyoti, 2022; Ugal, 2023). The government has forecast that demand for gas will grow by over 500% as it seeks to raise the share of gas in the country's energy mix from 6%

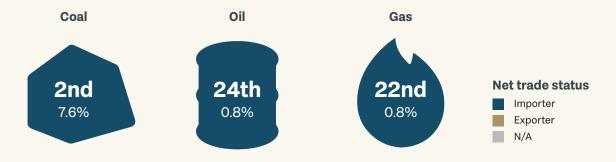
to 15% by 2030 (Mohanty et al., 2023). The Union Petroleum and Urban Affairs Minister has stated that the country aims to meet 25% of its crude oil demand from domestic production by 2030 (IANS, 2022).

Despite the Government of India's pursuit of clean energy, including the earmarking of USD 4.3 billion for green energy production in the national budget (Padma, 2023), it remains committed to fossil fuels, in particular coal, to meet rapidly growing energy needs (Pasricha, 2022; PIB India, 2022; Schmall & Krauss, 2022).

Plans and projections for domestic fossil fuel production

In March 2022, the Ministry of Coal announced plans to increase India's overall coal production to 1 billion tonnes in fiscal year 2023-2024, and production by state-owned Coal India Limited (CIL) alone to 1 billion tonnes the following year (PIB India, 2023c). CIL currently accounts for 85% of domestic coal production in India (CIL, 2021). In the longer term, the Ministry projects domestic coal production of 1.5 billion tonnes in 2030, more than double the 2021 level, as shown in Figure 3.8 (Ministry of Coal, 2022a). The ministry has also noted that India aims to become a net thermal coal exporter by 2024–2025 (The Economic Times, 2022); currently India meets about one-fifth of its coal demand with imports, exposing the country to price volatility on the international market and loss of foreign exchange reserves (Singh, 2023). As noted above, recent government statements indicate that India plans to ramp up domestic oil and gas production. However, official projections are not available.

Rank of country in, and share of, global production, and net trade status

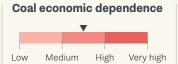


Fossil fuel transition capacity and dependence indicators

Income level Lower-middle income

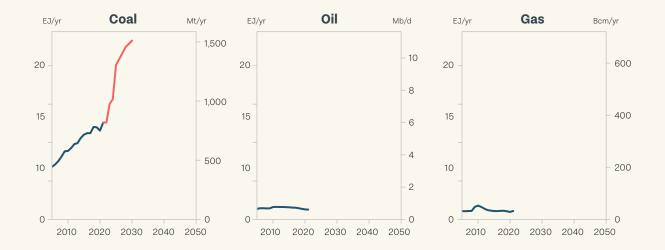
Coal direct employment

coal miners per 1.000 workers



Share of GDP from oil & gas production

Historical (2005–2021) coal, oil, gas and projected coal production for India. Sources: Coal projections are from India's Ministry of Coal (2022a). Oil and gas projections are not available. Historical data are from the IEA (2023a).



Government support for domestic fossil fuel production

- Producer subsidies through direct budgetary transfers and tax breaks were valued at INR 5.7 billion (USD 77 million) in 2021 (OECD, 2023b).
- The government has set up rolling electronic auctions of mining blocks to increase domestic coal production (PIB India & Ministry of Coal, 2022). In 2021, the government streamlined the process for providing clearances and approvals for coal mines (PIB India, 2023a).
- The government is encouraging foreign direct investment in the oil and gas sector (Chakraborty, 2023). For example, it has opened up an additional 1 million square kilometers of its exclusive economic zone (EEZ) for oil and gas exploration and production (PIB India, 2023b).

Government support for international fossil fuel production

ONGC Videsh Ltd (OVL), a subsidiary of India's national oil company, has stakes in 33 oil and gas projects in 15 countries (ONGC Videsh, 2023). OVL expects to increase investments in its overseas assets from INR 30 billion (USD 410 million) in 2023 to INR 50 billion (USD 680 million) by 2024.

Policies and discourses on a managed wind-down of fossil fuel production

While India has made significant investments and set ambitious targets for renewable energy (Birol & Kant, 2023; REN21, 2023), no government policies or discourses to support a managed wind-down of fossil fuel production were identified.

Policies and discourses supporting a just and equitable transition away from fossil fuel production

Some commentators hold that the idea of a just transition is relatively new in India and is gaining traction (Pai & Ranjan, 2023). In late 2022, an inter-ministerial committee produced a report on enabling a just transition from coal, proposing a funding, action, and implementation framework to help coal-producing regions handle mine closures and manage the transition (NITI Aayog, 2022). In May 2023, the Ministry of Coal organized a seminar on just transitions as a side event at the 3rd Energy Transitions Working Group of the G20 Presidency of India (Ministry of Coal, 2023). Jharkhand (the Indian state with the largest coal production and reserves) has created a task force to assess the dependency of local communities on a coal-based economy and produce a roadmap towards a just transition away from coal (Kumar, 2023; Pai & Ranjan, 2023).

There have also been discussions about the possibility of a JETP between India and funding countries (Nandi, 2022) (see Box 3.2).

Canada

Announced climate ambitions

Canada updated its NDC in 2021, committing the country to reduce emissions to 40-45% below 2005 levels by 2030 and to reach net-zero by 2050 (ECCC, 2021). The Net-Zero Emissions Accountability Act enshrines the 2050 net-zero commitment in law (Government of Canada, 2021). In 2022, the government released the first national Emissions Reductions Plan under the law, outlining measures the government will take to achieve its targets (Government of Canada, 2022c).

Government views on domestic fossil fuel production

The federal government continues to view fossil fuels as an important contributor to Canada's economy (Office of the Prime Minister of Canada, 2021b), and has noted that under its Emission Reductions Plan, oil production could still grow by up to 1 Mb/d (The Canadian Press, 2022). The federal and provincial governments have recently approved new oil and gas developments, such as the Bay Du Nord offshore oil project in 2022 (Impact Assessment Agency of Canada, 2022) and the Cedar LNG export terminal in 2023 (Impact Assessment Agency of Canada, 2023). The federal government stipulated that these projects must have a plan to bring GHG emissions associated with production to net zero by 2050 (Impact Assessment Agency of Canada, 2022, 2023).

The federal government has committed to implementing a cap on emissions from the oil and gas sector, a measure projected to reduce the sector's emissions to 31% below 2005 levels by 2030 (Government of Canada, 2022d). Alongside the emissions cap, the government has introduced a number of other incentives and regulations to reduce emissions from production, such as an investment tax credit for CCUS (Department of Finance Canada, 2021, 2022b), draft guidance for "best-in-class" GHG emissions performance by oil and gas projects (Government of Canada, 2022b), and a target to reduce methane emissions in the sector 75% below 2012 levels by 2030 (ECCC, 2022).

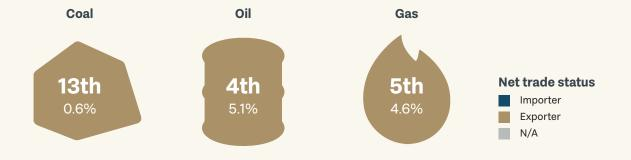
Plans and projections for domestic fossil fuel production

A 2023 energy outlook published by the Canada Energy Regulator (CER) presents three scenarios out to 2050 (Canada Energy Regulator, 2023). Under the "current measures" scenario, which assumes no further action to reduce emissions, Canada's oil production (crude oil plus natural gas liquids) increases by 25% over 2022 levels by 2035 and remains roughly constant through 2050; and gas production rises steadily through 2050, to 24% above 2022 levels (Figure 3.9). In contrast, under the "global net-zero" scenario, with lower global oil and gas prices and demand, Canada's oil production peaks in 2026 and declines to 73% below 2022 levels by 2050, while gas production peaks in 2023 before dropping 68% below 2022 levels by 2050. In the "Canada net-zero" scenario, the rest of the world moves more slowly to decarbonize, and Canada's oil and gas production fall 23% and 37% respectively by 2050, compared to 2022 levels. Following its 2021 report, the CER no longer provides projections for coal production.

Government support for domestic fossil fuel production

- National and sub-national fossil fuel production subsidies totalled CAD 2 billion (USD 1.6 billion) in 2021 with over half going towards deep drilling credits in British Columbia for gas wells (OECD, 2023b).
- Between 2018 and 2021, the government also provided CAD 21.7 billion (USD 16.6 billion) in public finance (i.e. loans,

Rank of country in, and share of, global production, and net trade status



Fossil fuel transition capacity and dependence indicators

Income level

High income

Coal direct employment

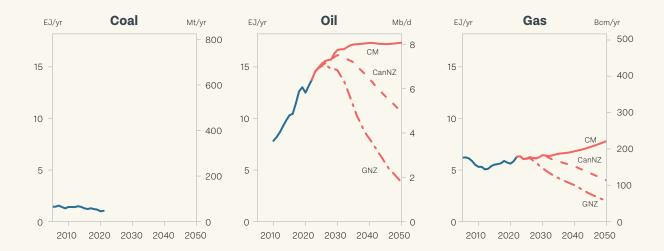
coal miners per 1,000 workers

Coal economic dependence

High Low Medium Very high Share of GDP from oil & gas production

10%

Historical (2005–2022) and projected coal, oil, and gas production for Canada. Sources: Historical data and projections for oil and gas production are from the "current measures" (CM), "global net-zero" (GNZ), and "Canada net-zero" (CanNZ) scenarios presented in Canada's Energy Future 2023 report (Canada Energy Regulator, 2023). Coal projections are not provided in the report.



grants, and guarantees) for domestic fossil fuel development including pipelines (EDC, 2018, 2019, 2020, 2021; OCI, 2023).

- The federal government has committed to phasing out inefficient fossil fuel subsidies in 2023, and in July published guidelines to determine which subsidies will be removed (ECCC, 2023a). The government has also committed to phasing out public financing for fossil fuels, including by federal corporations, and has partially eliminated flow-through shares for coal, oil, and gas projects (Government of Canada, 2022a; Office of the Prime Minister of Canada, 2021a).
- In 2022, the federal government provided a CAD 10 billion (USD 7.6 billion) loan guarantee for the Trans Mountain Expansion Project, a crude oil pipeline intended to open up additional global markets for Alberta crude oil (Department of Finance Canada, 2022a; Natural Resources Canada, 2020).

Government support for international fossil fuel production

Canada has historically been one of the largest international public financiers of fossil fuels, primarily through Export Development Canada, providing at least USD 2.6 billion from 2018 to 2021 for fossil fuel production and related transportation projects (EDC, 2018, 2019, 2020, 2021; OCI, 2023). At COP26, the federal government signed the Glasgow Statement committing to end international public financing for unabated fossil fuel projects by the end of 2022 and redirect investments into clean energy (UK Government, 2021a). Canada's related policy guidelines include exemptions (e.g. for gas power generation) along with conditions, including that any exempted project is aligned with a 1.5°C pathway (Natural Resources Canada, 2022).

Policies and discourses on a managed wind-down of fossil fuel production

The province of Quebec is a core member of BOGA, which advocates for a managed phase-out of oil and gas production (BOGA, n.d.-a). The Federal Minister of Environment and Climate Change has called for countries to commit to the phase-out of "unabated" fossil fuels at COP28 (ECCC, 2023b).

Policies and discourses supporting a just and equitable transition away from fossil fuel production

The federal government is investing CAD 150 million (USD 120 million) in 2019-2025 towards infrastructure projects in communities affected by the coal power transition (Government of Canada, 2023a). In early 2023, the federal government released an action plan that allocates CAD 960 million (USD 740 million) towards a programme including training and reskilling for jobs emerging from the decarbonization of oil and gas production and the growth of alternative energy sources. The plan also includes the creation of a Sustainable Jobs Secretariat for implementation, a Sustainable Jobs Training Centre, and a Partnership Council composed of diverse representatives, with CAD 250 million (USD 200 million) committed to the former two bodies so far (Government of Canada, 2023a). The government has tabled draft legislation that aims to enshrine just transition governance bodies and processes in law (Government of Canada, 2023b).

United Arab Emirates (UAE)

Announced climate ambitions

In July 2023, the UAE updated its NDC to set an absolute GHG emissions reduction target of 19% below 2019 levels by 2030, replacing its previous commitment to reduce emissions to 31% below a business-as-usual level for the year 2030 (Government of the United Arab Emirates, 2023a). In the run-up to COP26 in 2021, the UAE announced its intention to achieve net-zero emissions by 2050, a target that is reiterated in its updated NDC (Ibrahim & Hussein, 2021). At COP27 in 2022, UAE announced its net-zero roadmap, which includes a target of reducing emissions from 2019 levels by 60% by 2040 (UAE Ministry of Climate Change and Environment, 2022).

Government views on domestic fossil fuel production

While the government strives to diversify its economy and rely less on oil, with a focus on green and low-carbon development, it acknowledges that oil and gas will continue to play a key role in its socioeconomic development (Government of the United Arab Emirates, 2022, 2023b).

The war in Ukraine has reinforced UAE's approach of boosting domestic oil and gas production while promoting domestic development of renewables, nuclear power, and energy efficiency resources (Ministry of Energy & Infrastructure, 2023; Sim, 2023).

The state-owned Abu Dhabi National Oil Company (ADNOC) set targets of reaching zero methane emissions by 2030 and net-zero emissions by 2045, though only for its operational emissions (ADNOC, 2023a).

Plans and projections for domestic fossil fuel production

ADNOC aims to boost oil production capacity to 5 Mb/d by 2027 from the current 4 Mb/d as part of a USD 150 billion investment plan (Fogarty, 2023; ADNOC, 2022). The company also plans to increase LNG production capacity from the current 6 million tonnes (Mt) (equivalent to 8.2 Bcm) per year to 15.6 Mt (21.2 Bcm) by 2028, and is building a major LNG facility capable of exporting 9.6 Mt (13.1 Bcm) per year, to feed growing demand in Asia and Europe, and to reach national self-sufficiency by 2030 (ADNOC, 2022; Di Paola & Ratcliffe, 2022).

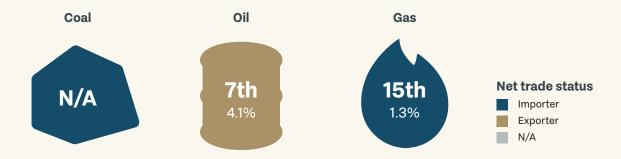
Government support for domestic fossil fuel production

- As noted above, ADNOC and the UAE have made significant investments in the energy sector and expect to continue doing so, with ADNOC announcing in late 2022 its five-year USD 150 billion investment programme (ADNOC, 2022).
- No other information is publicly available on tax expenditures or other measures that support fossil fuel production in the UAF

Government support for international fossil fuel production

Abu Dhabi's sovereign wealth fund, Mubadala, invests in oil and gas fields abroad, including the USD 1 billion purchase of a 22% stake in Israel's Tamar gas field in 2019 (Glover, 2021).

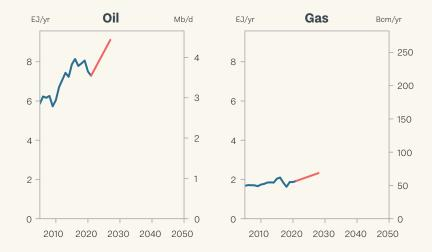
Rank of country in, and share of, global production, and net trade status



Fossil fuel transition capacity and dependence indicators

Income level Coal direct employment Coal economic dependence Share of GDP from oil & gas production **High income** N/A N/A

Historical (2005-2021) and projected oil and gas production for the UAE (no coal is produced). Sources: 2027 oil production is estimated by assuming that it will scale with the target increase in oil production capacity; 2028 gas production is estimated from the target increase in LNG production (ADNOC, 2022; Di Paola & Ratcliffe, 2022). Historical data are from the IEA (2023a).



Policies and discourses on a managed wind-down of fossil fuel production

While the UAE has made significant investments and set ambitious targets for clean energy (Silverstein, 2023), it has no concrete policies intended to support a managed wind-down of fossil fuel production.

Policies and discourses supporting a just and equitable transition away from fossil fuel production

As integral elements of the UAE's National Climate Change Plan 2017–2050, the government has various human capacity programmes that support sustainability, green growth, and climate goals, though none are specifically oriented to transitioning away from fossil fuels (Al-Sarihi & Mason, 2020).

Qatar

Announced climate ambitions

Qatar submitted a revised NDC in 2021, pledging a 25% reduction in GHG emissions by 2030 relative to a business-as-usual baseline (Ministry of Municipality and Environment, 2021). Qatar has not announced a net-zero strategy.

Government views on domestic fossil fuel production

Qatar holds the third-largest proven reserves of fossil gas, after the Russian Federation and Iran (OPEC, 2022), and in 2022 had the world's second-largest LNG export capacity, after Australia and just ahead of the US (Statista, 2022). In 2005, the Government of Qatar placed a moratorium on new gas projects in the North Field, the world's largest gas field, to allow for technical assessment and in 2017 laid out plans to resume development and significantly expand gas production and exports (Munro, 2017).

The Government of Qatar views LNG exports as the mainstay of its economy and a key element of its international relationships. Earnings from the fossil fuel sector amounted to 80.5% of total government revenues in 2021 (EIA, 2023b, p. 1; IMF, 2022, pp. 28-29). The CEO of QatarGas has stated that "while some see natural gas as a transition fuel, we believe it is a 'destination fuel'." (QatarGas, 2023)

Qatar's oil production has fallen from a 2008 peak of 852,000 barrels per day to 616,000 barrels per day in 2022 (EIA, 2023b). Qatar's withdrawal from OPEC in January 2019 signalled an intent to focus on its standing as a global gas giant rather than a relatively small regional oil producer (Wright, 2019, p. 11).

State-owned QatarEnergy has committed to reducing the GHG intensity of its operations and eliminate routine flaring by 2030 (QatarEnergy, 2022a).

Plans and projections for domestic fossil fuel production

QatarEnergy, which controls all oil and gas operations in the country, is implementing a decade-long expansion of its gas production that will raise liquefaction capacity from 77 Mt/ yr in 2021 to 110 Mt/yr by 2025 and 126 Mt/yr by 2027 (ITA, 2021; QatarEnergy, 2022b). Six new LNG trains will be developed at a cost of USD 30 billion (ITA, 2021). This increased capacity will cater to projected demand growth from Europe as well as existing supply agreements in Asia, which took on added geopolitical significance after the outbreak of war in Ukraine in February 2022 (EIA, 2023b). In late 2022, QatarEnergy signed long-term deals with Germany and China to supply them with LNG (15 years for Germany and 27 years for China). Since then, QatarEnergy has made deals with China and Bangladesh (Al Jazeera, 2023; Mills, 2023), with more expected as the production ramp-up nears completion (QatarEnergy, 2022c; Al Jazeera, 2022). Energy officials anticipate that the new supply agreements will lock in international demand for Qatari LNG into mid-century (Dargin, 2022).

Government support for domestic fossil fuel production

No other information is publicly available on tax expenditures or other measures to support fossil fuel production in Qatar.

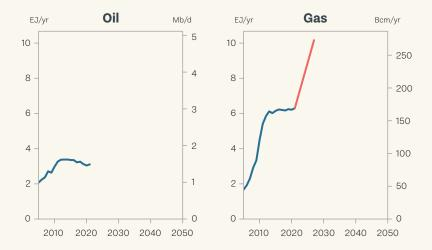
Rank of country in, and share of, global production, and net trade status



Fossil fuel transition capacity and dependence indicators

Income level Coal direct employment Coal economic dependence Share of GDP from oil & gas production 40% **High income** N/A N/A

Historical (2005–2021) oil and gas and projected gas production for Qatar (no coal is produced, and oil projections are not available). Sources: 2027 gas production is estimated from the target increase in LNG production capacity (QatarEnergy, 2022b). Historical data are from the IEA (2023a).



Government support for international fossil fuel production

Since 2017, QatarEnergy has rapidly expanded and diversified its international portfolio of upstream assets and has acquired stakes in exploration blocks in Argentina, Brazil, Cyprus, Lebanon, Mexico, Mozambique, and Oman, in partnership with major international oil and gas companies (Ulrichsen, 2020).

No other information is publicly available on tax expenditures or other measures to support fossil fuel production outside Qatar.

Policies and discourses on a managed wind-down of fossil fuel production

No such government policies or discourses were identified.

Policies and discourses supporting a just and equitable transition away from fossil fuel production

Environmental development is listed as one of the four pillars of Qatar National Vision 2030, alongside human, social, and economic development (GCO, 2008). However, Qatar has not articulated any policy toward a just and equitable transition away from fossil fuels.

South Africa

Announced climate ambitions

In 2021, South Africa submitted an updated NDC, in which the country tightened its 2030 emissions target from 614 MtCO2eq to a new target range of 350-420 MtCO2eq (Government of South Africa, 2021); the country's 2020 emissions were 474 MtCO₂eq (DFFE, 2022).

In its LT-LEDS, South Africa mentioned that it will "ultimately mov[e] towards a goal of net-zero carbon emissions by 2050" (Government of South Africa, 2020). The Just Transition Framework, released by the Presidential Climate Commission in June 2022, also refers to reaching "net-zero greenhouse gas emissions by 2050" (Presidential Climate Commission, 2022).

Government views on domestic fossil fuel production

The Government of South Africa recognizes the socioeconomic risks of a coal phase-down for workers and communities (Presidency of Republic of South Africa, 2022). Coal is also still viewed by some ministries as central to energy security, stable and relatively well-paying jobs, and reliable "baseload" power (Mantashe, 2022). The coal industry advocates for CCS in support of ongoing coal extraction and use (Creamer, 2022; Peyper, 2023).

Offshore oil and gas production has been promoted by the Ministry of Mineral Resources and Energy and related SOEs as a major source of future economic growth (Burton et al., 2022; Comrie, 2022; DMRE, 2021). The government is also encouraging shale gas exploration in the Karoo region (Roelf, 2023).

Plans and projections for domestic fossil fuel production

To date, the government has not published national projections or targets for coal, oil, or gas production. Civil society legal action has compelled the government to announce a commitment to produce an Integrated Energy Plan by early 2024 (Omarjee, 2023).

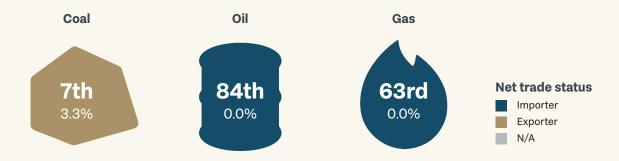
South Africa has over 70 active coal mines, the majority of which are privately owned. Falling exports due to rail logistics barriers and other factors led to a decline in annual coal production in 2022 to around 234 Mt from historical production levels of around 250 Mt (Minerals Council South Africa, 2023, 2021; Reuters, 2023a).

The South African Minerals Council has noted that "global sentiments against coal use have negatively affected longterm investment in the industry" (Minerals Council South Africa, 2023). However, as of May 2023, according to Global Energy Monitor, there are 36 proposed or planned projects in South Africa at different stages of development, of which half are new mines (Global Energy Monitor, 2023). If all are completed, they would account for at least 117 Mt per year of additional production capacity (Global Energy Monitor, 2023).

Government support for domestic fossil fuel production

■ The coal sector has historically received significant direct and indirect support via regulatory measures, SOEs, and subsidies to large users such as Eskom (a state-owned electricity utility) and Sasol (a coal-to-chemicals producer) (Bridle et al., 2022).

Rank of country in, and share of, global production, and net trade status



Fossil fuel transition capacity and dependence indicators

Income level **Upper-middle** income

Coal direct employment coal miners per

1,000 workers

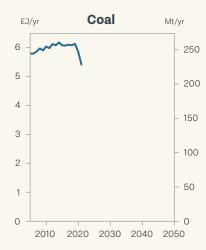
Low Medium High Very high

Coal economic dependence

Share of GDP from oil & gas production

No data

Historical (2005-2021) coal production for South Africa based on data from the IEA (2023a). Government projections are not available. Oil and gas production are small (<0.5 EJ/yr) and not shown.



- While indirect support remains substantial, direct subsidies for coal mining are now smaller than in the past (Burton et al., 2018; Pant et al., 2020). In 2021, the government provided direct budgetary transfers worth an estimated ZAR 760 million (USD 51 million) to projects that supply water to power stations and to coal mines (OECD, 2023b)
- State-owned development finance institutions, the Development Bank of Southern Africa (DBSA), and the Industrial Development Corporation of South Africa (IDC) have supported coal production through their investment holdings as recently as 2019 (Halim & Omar, 2020), but no recent mining investments were identified.

Government support for international fossil fuel production

South Africa has supported gas liquefaction in Mozambique through investments by DBSA and IDC (USD 270 million in 2020) and export guarantees through Export Credit Insurance Company (USD 800 million) (OCI, 2023).

Policies and discourses on a managed wind-down of fossil fuel production

No policies or discourses to support a managed wind-down of fossil fuel production were identified.

Policies and discourses supporting a just and equitable transition away from fossil fuel production

South Africa has a rich and well-developed discourse on just transitions, accompanied by several policy and investment initiatives. The Department of Mineral Resources and Energy in late 2021 released a Framework for the Just Energy Transition in the Minerals and Energy sectors, noting that managing the risks of asset closures for coal regions is a priority (DMRE, 2021).

Coal has been the most successful mining sub-sector in terms of economic transformation of ownership in post-apartheid South Africa (Burton et al., 2022). Its political salience and high contribution to emissions has meant substantial focus on coal as a major sector in just transition policy. Eskom, the monopoly utility that accounts for around 40% of national coal use, created a Just Energy Transition Office in 2020 to manage the transition to net-zero carbon emissions by 2050 while creating sustainable jobs in the power sector, and has started to close some of its oldest units (Eskom, 2023). Sasol, the second-largest user of coal, has created a Just Energy Transition office (Sasol, 2023). Coal mining is explicitly recognized as a priority area in the National Just Transition Framework, released in August 2022, given the extensive potential impacts on livelihoods of an unplanned and unjust transition (Presidential Climate Commission, 2022).

At COP26, South Africa, alongside a group of international partners comprising the European Union, France, Germany, the UK, and the US, announced the first-of-its-kind JETP, with initial financial support of USD 8.5 billion (see Box 3.2). In 2022, South Africa developed the Just Energy Transition Investment Plan that outlines total investment of USD 98 billion from 2023 to 2027, focusing largely on clean energy, but also including support for coal mine closure planning, mine closure, rehabilitation, and land repurposing, coal worker transition support, and community revitalization (Presidency of Republic of South Africa, 2022).

Norway

Announced climate ambitions

In 2021, Norway established by law a target of reducing total GHG emissions, relative to 1990 levels, by 50-55% by 2030, and by 90-95% by 2050 (MCE, 2021). The Government has since updated the 2030 target to "by at least 55%"; and has proposed to amend its Climate Act to reflect this change (Government of Norway, 2022; MCE, 2023).

Government views on domestic fossil fuel production

The government views the oil and gas industry as playing "a vital role in the Norwegian economy and the financing of the Norwegian welfare state", especially in terms of providing employment, export value, and government revenues (NPD & MPE, 2023b). The industry is highly regulated, and a large share of the sector's revenue is directly channelled into the government's sovereign wealth fund (Lahn, 2019). Despite increasing political controversy, a broad political majority continues to support expanding Norway's offshore exploration and production (Harrison & Bang, 2022). The war in Ukraine has foregrounded Norway's role as a secure provider of gas for Europe, and the Government of Norway has therefore sought to secure EU support for increased oil and gas exploration and production (Melgård, 2022). Both government and industry justify their position by citing the sector's relatively low production-related GHG emissions and future decarbonization plans (KonKraft, 2022; MPE, 2023, p. 59). Additionally, the majority state-owned company Equinor aims to achieve net-zero (including Scope 3 or full lifecycle) emissions by 2050 (Equinor, 2022).

Plans and projections for domestic fossil fuel production

As shown in Figure 3.13, Norway's oil and gas production are projected to peak in 2026 and decline over the next decades,

by a combined 67% between 2026 and 2050, as resources in the large North Sea fields are depleted (Norwegian Ministry of Finance, 2021). However, the rate of decline is uncertain and depends heavily on possible new discoveries and thus on government policy for exploration (NPD, 2022). The Norwegian Petroleum Directorate (NPD) notes that official forecasts tend to underestimate resource growth (NPD, 2022, p. 58). To complement their official central forecast previously published in 2021, the NPD published a new scenario under "high resource growth with considerable and fast technology development" in 2022 (NPD, 2022, p. 58). In this scenario, decline is considerably slower, with 2050 production about 50% higher than in the central forecast (see Figure 3.13).

Government support for domestic fossil fuel production

- The government's oil and gas exploration policy plays a major role in influencing domestic production. While some specific offshore less-explored or frontier areas have been closed off to exploration for political and environmental reasons (Buli & Adomaitis, 2022; Lahn, 2019), licenses are still awarded annually in so-called "mature" areas, with 47 licenses awarded in 2022 (MPE, 2023, p. 56). The government also intends to substantially increase the areas designated as "mature", especially in the Arctic (MPE, 2023).
- Although Norway's tax system ensures a 78% effective tax rate on oil and gas production profits, the government effectively acts as a co-investor that shoulders a large share of risk in all new investments (Lahn, 2019).
- To support the industry during the fall in oil price in early 2020, the government introduced a special tax scheme in which all new developments approved by the end of 2023 will benefit from special provisions. A recent estimate suggests this temporary scheme may amount to a tax subsidy of around NOK 26 billion (USD 2.7 billion) (Rydje & Holter, 2022; cf. Norwegian Ministry of Finance, 2022).

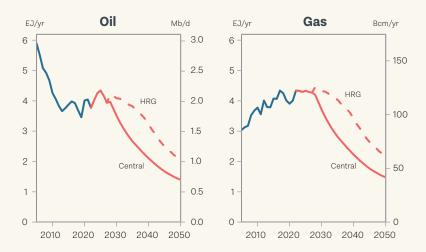
Rank of country in, and share of, global production, and net trade status



Fossil fuel transition capacity and dependence indicators

Income level **Coal direct employment** Coal economic dependence Share of GDP from oil & gas production **14% High income** No data No data

Historical (2005–2022) and projected oil and gas production for Norway. Coal production is small (<0.5 EJ/yr) and not shown. Sources: Historical data and 2023–2027 projections are from the Norwegian Petroleum Directorate (2023a); 2028–2050 projections are from the Norwegian Ministry of Finance (2021). The 2028–2050 oil and gas projections are estimated from the source document's reported total, assuming the liquids-to-gas ratio remains constant at average 2022–2027 values. To complement their official central forecast, a new scenario under "high resource growth with considerable and fast technology development" (HRG) was also published in 2022.



■ The government provided further tax breaks and budget expenditures for oil and gas production (primarily for research, development, and demonstration) worth NOK 656 million (USD 76 million) in 2021, according to OECD estimates (OECD, 2023b).

Government support for international fossil fuel production

Norway has generally wound down its international support for fossil fuels after adopting the Paris Agreement: for example, by reorienting aid programmes from oil to renewable energy (Norwegian Ministry of Finance, 2021). In addition, the Norwegian sovereign wealth fund decided to exclude upstream oil and gas companies from its investment portfolio in 2019 (Norwegian Ministry of Finance, 2019). The government has stressed that this divestment should not be seen as a climate policy measure, but as a diversification strategy to make the Norwegian economy less exposed to oil price fluctuations (Norwegian Ministry of Finance, 2019). Equinor operates on a commercial basis and continues to invest in new oil and gas developments globally, including in recent controversial projects in Argentina (Vaca Muerta) and the UK (Rosebank) (Helgesen, 2020; Searancke, 2023).

Policies and discourses on a managed wind-down of fossil fuel production

Norway has no official strategy for winding down oil and gas production, and the government emphasizes that it wants to "develop, not dismantle" the industry (MPE, 2023). There have, however, been recent moves to incorporate climate concerns into the regulatory process for approving new oil and gas fields. As of 2022, companies are required to undertake a climate risk assessment for the economic viability of

the field, and, following a decision in the Norwegian Supreme Court, the Ministry of Petroleum and Energy (MPE) has begun to assess the expected GHG emissions of new fields, including from the eventual combustion of produced fuels (MPE, 2023). The MPE commissioned Rystad Energy, an independent consultancy, to develop a methodology for determining the net GHG effects of additional Norwegian oil production. The resulting methodology and assessment concluded that new oil and gas production by Norway would result in a net emissions reduction globally due to substitution effects (Rystad Energy, 2023). However, the methods and assumptions diverge from similar analyses by other researchers, who come to the opposite conclusion (Fæhn et al., 2017; Prest et al., 2023; Riekeles, 2023).

Policies and discourses supporting a just and equitable transition away from fossil fuel production

The need to prepare for an eventual transition away from oil and gas production is widely accepted, and government strategies generally emphasize the importance of diversifying current offshore activities into new areas such as offshore wind, CCS, and blue hydrogen production (e.g. MPE, 2023), in parallel with initiatives to reduce GHG emissions from oil and gas production (Jordhus-Lier et al., 2022, pp. 9–10). In 2022, the government established a tripartite²⁴ Just Transition Advisory Council in the context of achieving a "zero-emissions future" (MCE, 2022). However, in line with the government's commitment to encourage further oil and gas production, the council does not have a specific mandate related to fossil fuels (MCE, 2022), and there is generally a lack of specific policies to advance a just transition agenda (Jordhus-Lier et al., 2022, p. 7).

²⁴ Norway has a well-established tradition for tripartite cooperation between government, unions, and employers' associations, including for the petroleum sector (see, e.g., https://www.ptil.no/en/tripartite-cooperation/responsibility/tripartite-collaboration-explained/).

Brazil

Announced climate ambitions

Brazil updated its NDC in March 2022, maintaining the earlier target of reducing GHG emissions by 37% from 2005 levels by 2025, while increasing ambition to 50% below 2005 levels by 2030, and including the objective of climate neutrality by 2050 (Federative Republic of Brazil, 2022). Petrobras, a stateowned company that accounts for a majority of Brazil's oil and gas production, has also set a goal of net-zero operational emissions by 2050 (Petrobras, 2023).

Government views on domestic fossil fuel production

With significant reserves of crude oil in "pre-salt" offshore basins with upstream GHG emissions intensity less than half of the global average (Bello et al., 2023; Draeger et al., 2022), the government views oil production and exports as critical for the country's development (MME, 2023c). National laws and regulatory changes enacted in recent years, along with improving financial conditions, have played critical roles in attracting investment and driving the expansion of Brazil's oil and gas industry (Barboza Mariano et al., 2023). The current administration continues to count on economic and regional development from the exploration of new petroleum frontiers, extension of the production period of mature fields, and tax revenues from fossil fuel production (Petrobras, 2023; MME, 2023c).

Plans and projections for domestic fossil fuel production

As shown in Figure 3.14, Brazil's 10-Year Energy Expansion Plan 2032 and the longer-term National Energy Plan 2050 both indicate an expanded role for oil and gas, with the

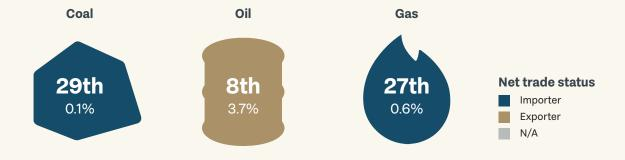
production of both types of fossil fuels set to increase in the coming decades (MME & EPE, 2020, 2023). (The small reduction between 2032 and 2033 in gas are due to a disconnect between the two plans, given their different release dates.) The 2032 Plan foresees production of oil and gas increasing by 63% and 124%, respectively, between 2022 and 2032. These projections were derived based on the Petrobras business plan (Petrobras, 2023), investment expectations generated by auctions announced by the Brazilian National Agency of Petroleum, Natural Gas and Biofuels (ANP) for the coming years, and the New Natural Gas Market programme announced by the Ministry of Mines and Energy (MME) in 2021 (Federative Republic of Brazil, 2021).

The current administration also recently announced its intention to launch a new initiative to guarantee investments in exploration and "transform Brazil into the fourth-largest oil producer in the world" (MME, 2023c).

Government support for domestic fossil fuel production

- Tax expenditures and direct budgetary transfers to incentivize oil and gas production totalled USD 8.6 billion in 2021, much of this from a tax exemption for the import and manufacture of equipment used for oil and gas exploration and production ("Repetro") that was set to expire in 2020, but was renewed until 2040 (Inesc, 2022).
- The "Open Acreage" programme, a continuous offer of exploration blocks (MME, 2021b), was introduced in 2019 to attract private investments, expand exploration and production, and increase government revenues from the hydrocarbon sector (Barboza Mariano et al., 2022). As of 2022, permanent offering replaced regular bidding rounds for areas

Rank of country in, and share of, global production, and net trade status



Fossil fuel transition capacity and dependence indicators

Income level **Upper-middle** income

Coal direct employment

No data

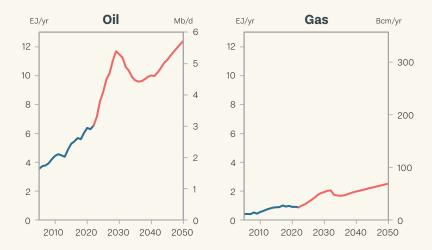
Coal economic dependence

No data

Share of GDP from oil & gas production

10%

Historical (2005-2022) and projected oil and gas production for Brazil. Coal production is small (<0.5 EJ/yr) and not shown. Sources: 2023-2032 projections are from the 10-Year Energy Expansion Plan 2032 (MME & EPE, 2023); 2033-2050 projections are from the National Energy Plan 2050 (MME & EPE, 2020). Historical coal and oil data are from the Brazilian National Agency of Petroleum, Natural Gas and Biofuels (ANP, n.d.-b), and from the IEA (2023a) for gas. Brazil's gas production (as shown) does not include fractions that are re-injected, self-consumed, and flared, which accounts for around 50% of total production historically and is expected to account for 52% of total production in 2023-2027 on average (ANP, n.d.-a); this average is applied to subsequent years.



with exploratory risks, enabling an acceleration of activity in the pre-salt region that accounts for a majority of Brazil's oil production (Diário Oficial da União, 2021).

■ In 2021, the prior administration launched the New Natural Gas Market Program to spur the production, transport, and use of gas, with expected investments of about USD 10 billion, largely in pipelines to connect users with offshore fields, where gas is currently reinjected to enhance oil recovery (Barboza Mariano et al., 2023).

Government support for international fossil fuel production

No support was identified.

Policies and discourses on a managed wind-down of fossil fuel production

State-controlled Petrobras stated that the company must prepare for an inevitable energy transition and will lead Brazil's shift to renewable energy, while keeping its oil and gas expansion on track (Frontini & Nogueira, 2023). Petrobras recently set up a new division responsible for energy transition and sustainability, which has raised expectations of a major pivot towards renewables (Chetwynd, 2023).

The government has recently begun preparing for the decommissioning of end-of-life oil and gas infrastructure through new regulations that provide guarantees and stimulate investments to remediate abandoned wells and other exploration and production facilities (Barboza Mariano et al., 2023).

Policies and discourses supporting a just and equitable transition away from fossil fuel production

While Brazil has relatively limited coal production, the coal mining and consumption industry still accounts for nearly USD 1 billion in annual revenues and 20,000 direct and indirect jobs in the state of Santa Catarina (SIECESC, 2022). A legal framework issued in 2022 encompasses a just transition policy while also extending the lifetime of the region's coal power generation from 2025 to 2040 (Diário Oficial da União, 2022).

There are currently no official policies or discourses related to just transition in the oil and gas industry. The significant contribution to federal, state, and municipal government budgets, reaching USD 21.4 billion including royalties and windfall profit tax in 2022, highlights Brazil's fiscal dependency on fossil fuels (MME, 2020a, 2020b). The United Federation of Oil Workers is actively championing investments in new oil refining capacity and gas power as a means to generate high-quality jobs (FUP, 2021).

Kazakhstan

Announced climate ambitions

In 2016, Kazakhstan set an unconditional NDC target to reduce GHG emissions to 15% below 1990 levels by 2030, and a conditional target of 25% below 1990 levels by 2030, subject to international investment (Ministry of Ecology and Natural Resources, 2023). In 2020, the government announced a goal of achieving carbon neutrality by 2060 (Government of the Republic of Kazakhstan, 2021). In February 2023, the government approved a strategy document that identified the transformations needed to achieve the carbon-neutrality goal (Government of the Republic of Kazakhstan, 2023b).

Government views on domestic fossil fuel production

Kazakhstan is a net exporter of fossil fuels (IEA, 2023a). The oil and gas sector is a significant part of Kazakhstan's economy, contributing nearly 20% of GDP in 2021 (National Bureau of Statistics Kazakhstan, 2023). The government seeks to increase domestic production and processing of gas and petrochemicals (Haidar, 2022). The country's carbon-neutrality strategy states that the "decarbonization of the energy sector requires the use of natural gas as an intermediate fuel" and encourages the exploration of new gas fields (Government of the Republic of Kazakhstan, 2023b). The government has announced plans to increase shale gas production (Vladimirskaya, 2022). Additionally, the government is exploring the possibility of developing other unconventional reserves, such as shale oil (KAZENERGY, 2022; Official Information Source of the Prime Minister, 2022).

Kazakhstan has the 10th-largest coal reserves in the world, estimated at about 29.4 billion tonnes across 49 deposits (KAZENERGY, 2021), and the government's carbon-neutrality strategy foresees continued production of coal (Govern-

ment of the Republic of Kazakhstan, 2023b). Due to its high ash and sulfur content and low calorific value, Kazakh coal exports are not financially competitive, especially in markets with stringent emission controls or coal standards, like the European Union (KAZENERGY, 2021; Ministry of Energy, 2020). Instead, there are plans to invest in the production of high-value-added coal-based products and technologies, and in exploring alternative uses of coal such as in building materials or products to clean contaminated soil and water (Kuzekbay, 2021; Mannapbekov & Hampel-Milagrosa, 2021; Government of the Republic of Kazakhstan, 2023b).

Plans and projections for domestic fossil fuel production

The 2021 National Energy Report, produced by a consortium of government agencies, projects oil and gas production to increase slightly in the near term before gradually declining after 2025, while coal production is projected to decline from 2020 onwards, as shown in Figure 3.15 (KAZENERGY, 2021). These projections are broadly consistent with government production targets for 2026 of 115 million tonnes of coal, 99 million tonnes of oil, and 35 Bcm of commercial gas (Government of the Republic of Kazakhstan, 2022).

The government plans to achieve a near-term increase in oil production by expanding production in mature fields and developing new fields. This involves significant investment in infrastructure and technology, including enhanced oil recovery techniques, as well as collaboration with foreign partners (Official Information Source of the Prime Minister, 2021). Kazakhstan exports nearly 80% of its oil via the Caspian Pipeline Consortium pipeline through the Russian Federation (KAZEN-ERGY, 2021; Reuters, 2023c). New plans focus on diversifying oil export routes across the Caspian Sea and China (Government of the Republic of Kazakhstan, 2023b).

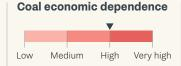
Rank of country in, and share of, global production, and net trade status



Fossil fuel transition capacity and dependence indicators

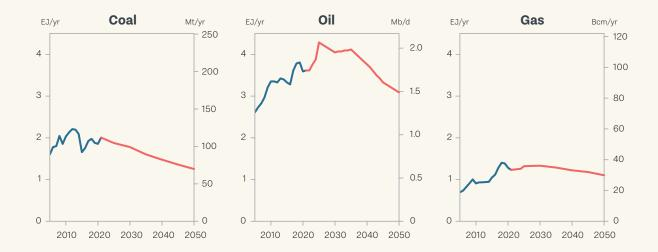
Income level **Upper-middle** income

Coal direct employment coal miners per 1,000 workers



Share of GDP from oil & gas production

Historical (2005-2021) and projected coal, oil, and gas production for Kazakhstan. Sources: Projections are from the National Energy Report 2021 (KAZENERGY, 2021). The projected gas production (as shown) does not include fractions that are re-injected and used by producers, which is expected to account for around 50% of total gas production. Historical coal and gas data are from the IEA (2023a); historical oil data are from National Energy Report 2021.



Kazakhstan also plans to increase its gas exports to neighbouring countries such as China, though rapidly increasing domestic demand may see export volumes diverted to the local market (Satubaldina, 2023). Several investments in pipelines and processing facilities are planned by the national gas company, QazaqGaz, to support this growth, including the Beineu-Zhanaozen second line with a capacity of 5.8 Bcm, and the Makat-Northern Caucasus gas pipeline with a capacity of 13.1 Bcm (Turan Times, 2023).

Government support for domestic fossil fuel production

- The government provides incentives and direct subsidies for companies engaged in coal, oil, and gas production, including exemptions from value-added, income, and property taxes and other direct financial support such as accelerated depreciation and low-interest loans and grants. The government also provides indirect subsidies such as access to infrastructure and social services (KAZENERGY, 2023; State Revenue Committee, 2023).
- In 2023, the government introduced an enhanced model contract for hydrocarbon production that grants a package of fiscal and regulatory preferences designed to stimulate investment, including exemptions from taxes and export customs duties (Ministry of Energy, 2023b; Satubaldina, 2023).
- The government invests in research and development to improve the efficiency and competitiveness of the fossil fuel industry (Government of the Republic of Kazakhstan, 2023a). Companies are obliged to put 3% of production costs

towards oil and gas research and development projects, including education and training programmes (Government of the Republic of Kazakhstan, 2017, 2018).

Government support for international fossil fuel production

No support was identified.

Policies and discourses on a managed wind-down of fossil fuel production

No such government policies or discourses were identified.

Policies and discourses supporting a just and equitable transition away from fossil fuel production

Kazakhstan's carbon-neutrality strategy notes that "the most important priorities for low-carbon development should be a just transition and job creation" (Government of the Republic of Kazakhstan, 2021). The strategy supports social protection measures and retraining programmes for workers who have lost their jobs in the fossil fuel industry and proposes retraining in green jobs or assistance with developing green businesses (Government of the Republic of Kazakhstan, 2023b).

Kuwait

Announced climate ambitions

Kuwait submitted a revised NDC in 2021, which included a pledge to cut GHG emissions to 7.4% below business-as-usual levels by 2035 (State of Kuwait, 2021a). At COP27 in November 2022, the Government of Kuwait pledged to achieve carbon neutrality in the oil and gas sector by 2050, and the rest of the economy by 2060 (Kuwait News Agency, 2022).

Government views on domestic fossil fuel production

Oil is central to Kuwait's economy and the energy sector is under full state ownership. Kuwait holds around 7% of the world's current proven reserves of oil (ITA, 2022). The oil industry accounts for about 90% of government revenue and 95% of total exports (ITA, 2022). Kuwait's oil fields are aging and have struggled to attract investment (EIA, 2023a; Gnana, 2022). Foreign investment in the oil and gas sector is prohibited by Kuwaiti Law (WTO, 2012). Kuwait Vision 2035, launched in 2017, does not necessarily seek to reduce or move beyond oil dependence, but rather aims to diversify economic activity into non-oil sectors (State of Kuwait, 2021b). A priority for the Kuwait Oil Company — a subsidiary of state-owned Kuwait Petroleum Corporation (KPC) — is to increase gas production to meet local demand and reduce reliance on imported LNG (Al-Abdullah et al., 2020, pp. 8-9; Mohamed, 2022). KPC also aspires to achieve operational net-zero emissions by 2050 (KPC, n.d.-b).

Plans and projections for domestic fossil fuel production

KPC plans to raise oil production capacity to 3.5 Mb/d by 2025 and 4 Mb/d by 2035, maintaining the latter up to 2040 (Gnana, 2022; KPC, n.d.-a). The KPC strategy also states a target for non-associated (but not total) gas production of 2 billion cubic feet per day by 2040 (approximately 21 Bcm/yr) (KPC, n.d.-a). According to the 2019 Kuwait Energy Outlook published by the Kuwait Institute for Scientific Research, total gas production is expected to increase by 57% between 2017 and 2035, reaching around 27 Bcm/yr (KISR, 2019, p. 48). Officials in 2022 announced plans to accelerate spending on oil production, exploration, and other projects, including new gas developments, between 2022 and 2025 as part of the Kuwait National Development Plan 2020-25 (State of Kuwait, 2019; Zawya Projects, 2022).

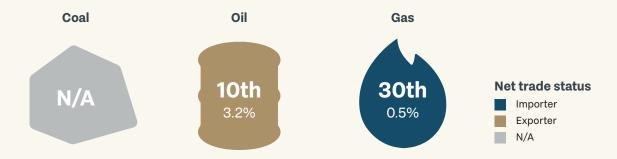
Government support for domestic fossil fuel production

No information is publicly available on tax expenditures or other measures to support fossil fuel production in Kuwait.

Government support for international fossil fuel production

The Kuwait Foreign Petroleum Company (KUFPEC), a subsidiary of KPC, is engaged in the exploration, development, and production of crude oil and fossil gas outside Kuwait. In 2021, KUFPEC was involved in 49 projects in 13 countries, produced its first oil from fields in Malaysia and Norway, and announced its largest-ever hydrocarbon discovery, a gas find in Malaysia (KUFPEC, 2021, pp. 10-19).

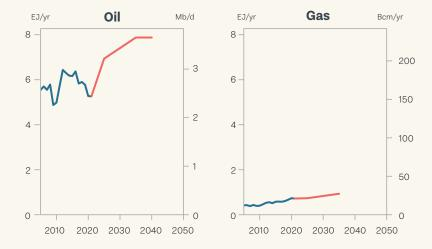
Rank of country in, and share of, global production, and net trade status



Fossil fuel transition capacity and dependence indicators

Income level Coal direct employment Coal economic dependence Share of GDP from oil & gas production 40% **High income** N/A N/A

Historical (2005-2021) and projected oil and gas production for Kuwait. No coal is produced. Sources: 2025, 2035, and 2040 oil production are assumed to scale with the respective increases in production capacity targets (Gnana, 2022; KPC, n.d.-a). 2025 and 2035 gas production projections are from the 2019 Kuwait Energy Outlook published by the Kuwait Institute for Scientific Research (KISR, 2019, p. 48). Historical data are from the IEA (2023a).



Policies and discourses on a managed wind-down of fossil fuel production

No such government policies or discourses were identified.

Policies and discourses supporting a just and equitable transition away from fossil fuel production

No such government policies or discourses were identified.

Mexico

Announced climate ambitions

At COP27 in 2022, Mexico updated its NDC targets to a 35% unconditional, and 40% conditional GHG emissions reduction by 2030 relative to its baseline scenario, up from 22% and 36%, respectively, in its prior NDC (INECC, 2020, 2022). For the unconditional pledge, a 30% reduction is to be achieved with national resources and the other 5% with already-agreed international finance for clean energy.

Government views on domestic fossil fuel production

The current Mexican administration has stated that it wants to expand oil and gas production in order to end fossil fuel imports and guarantee "energy sovereignty" for Mexico (Galeana, 2023). Since 2018, government investment and infrastructure packages have aimed at reversing declining production trends at Pemex (Calles Almeida et al., 2023), an SOE that accounts for 97% of Mexico's oil and gas production. During the Major Economies Forum on Energy and Climate 2022, the government announced that Pemex would invest a total of USD 2 billion to reduce methane emissions from exploration and production by up to 98% by 2024 (Obrador, 2022).

Plans and projections for domestic fossil fuel production

The Ministry of Energy has not updated its longer-term oil and gas production projections last published in 2018, which are shown in Figure 3.17 (SENER, 2018a, 2018b). However, the National Commission for Hydrocarbons (CNH), an independent regulator, has provided quarterly nearer-term projections (Comisión Nacional de Hidrocarburos, 2022). Based on existing reserves and development plans, CNH

has continuously revised its oil production projections downwards, and gas production upwards, out to 2028.

Government support for domestic fossil fuel production

- Starting in 2022, the government reduced Pemex's shared utility tax from 52% to 40%, a further decrease from 65% prior to 2020 (SHCP, 2021). The tax reduction amounts to an estimated subsidy of MXN 83 billion in 2021 (USD 4.1 billion) (OECD, 2023b).
- Overall, tax expenditures for oil and gas production totalled MXN 158 billion (USD 7.8 billion) in 2021 (OECD, 2023b).
- In 2021, the federal government injected capital of USD 3.5 billion to strengthen Pemex's finances (SHCP, 2021).

Government support for international fossil fuel production

No data were found to suggest support for production in other countries. Pemex does, however, invest in midstream activity, and spent USD 596 million to purchase ownership in the Deer Park refinery in Houston, US in 2022 (EIA, 2023c).

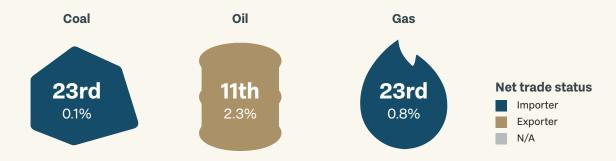
Policies and discourses on a managed wind-down of fossil fuel production

No such government policies or discourses were identified.

Policies and discourses supporting a just and equitable transition away from fossil fuel production

No such government policies or discourses were identified.

Rank of country in, and share of, global production, and net trade status



Fossil fuel transition capacity and dependence indicators

Income level
Upper-middle
income

Coal direct employment

No data

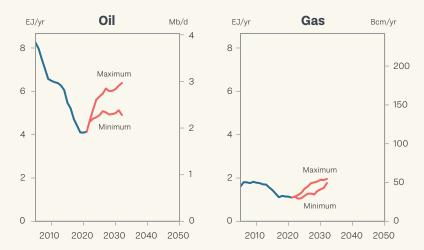
Coal economic dependence

No data

Share of GDP from oil & gas production

4%

Historical (2005-2021) and projected oil and gas production for Mexico. Coal production is small (<0.5 EJ/yr) and not shown. Sources: 2018-2032 production projections under two scenarios, "maximum" and "minimum", are reported in the 2018 outlook (SENER, 2018a, p. 71, 2018b, p. 60). Since these documents have not been updated since 2018, we apply the projected changes under each scenario to the 2021 historical oil and gas production values to estimate 2022-2032 production projections. Historical data are from the IEA (2023a).



Nigeria

Announced climate ambitions

Nigeria's updated NDC, submitted in 2021, targets an unconditional GHG emission reduction of 20% below a business-as-usual baseline projection by 2030, and a 47% reduction conditional on international support (Federal Ministry of Environment, 2021). The 2021 Climate Change Act of Nigeria sets a target for net-zero GHG emissions between 2050 and 2070 (Government of Nigeria, 2021). Later in 2021, at COP26, the President of Nigeria committed to achieving net-zero emissions by 2060 (The State House, 2021).

Government views on domestic fossil fuel production

Nigeria has long been Africa's largest oil producer and has the second-largest oil reserves in Africa, after Libya (OPEC, 2022). The Government of Nigeria considers oil and gas a mainstay of the economy, as it contributes approximately 40% of the federal government's revenue and 85-90% of export earnings (Central Bank of Nigeria, 2023a). However, the petroleum industry represents only 6% of GDP (Central Bank of Nigeria, 2023b).

With significant gas reserves amounting to 209 trillion cubic feet as of January 2023 (Addeh & Uzoho, 2023), the government declared 2020-2030 as the "decade of gas", during which gas would serve as a major generator of revenue and jobs (GECF, 2021). Nigeria's Energy Transition Plan (ETP) "recognizes the role natural gas must play as a transition fuel on the path to net zero" (ETP, 2022). Government initiatives aim to reduce the GHG emissions intensity of oil and gas production, including though the implementation of regulations to reduce flaring and industry guidelines on reducing fugitive methane emissions (Federal Government of Nigeria, 2018; NUPRC, 2022).

There is growing interest in exporting coal to Europe as a result of the war in Ukraine (Ezeugwu, 2022). The government signalled a return to coal exploration in 2023 through the sale of new coal blocks held by state-owned Nigerian Coal Corporation (New Telegraph, 2023).

Plans and projections for domestic fossil fuel production

Nigeria's crude oil production declined between 2020 and 2022 due to oversupply in the industry and damage to oil infrastructure in the Niger Delta, with daily production falling below 1 Mb/d, the lowest level since 1983 (Addeh, 2023; IEA, 2023a). Following the adoption of new security measures by the federal government, official production increased to 1.4 Mb/d in the first quarter of 2023 (Akpan, 2023; Elumoye et al., 2023). According to Nigeria Agenda 2050, a national development plan released in May 2023, oil production is projected to reach 2.4 Mb/d by 2025, decline to 2 Mb/d by 2030 and then to 1 Mb/d by 2050 (Federal Government of Nigeria, 2023). However, the government has also signalled a more ambitious oil production target of 4 Mb/d by 2030 (Ndwaru, 2022).

Nigeria Agenda 2050 also foresees a ramp-up of domestic gas production, approximately doubling by 2030 and increasing fourfold by 2050, compared to 2020 levels (Federal Government of Nigeria, 2023). The Ajaokuta-Kaduna-Kano gas pipeline from Nigeria's gas-rich east to the north of the country is under construction, and is part of a proposed trans-Saharan pipeline, which, if built, would enable gas exports to Europe (Mojjido, 2023).

Rank of country in, and share of, global production, and net trade status



Fossil fuel transition capacity and dependence indicators

Income level Lower-middle income

Coal direct employment

No data

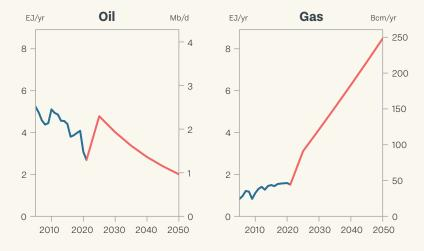
Coal economic dependence

No data

Share of GDP from oil & gas production

10%

Historical (2005–2021) and projected oil and gas production for Nigeria. Coal production is small (<0.5 EJ/yr) and not shown. Projections are from the Nigeria Agenda 2050 plan (Federal Government of Nigeria, 2023). The projected gas production (as shown) does not include fractions that are re-injected and used by producers and flared, which accounted for around 25% of total production in 2020 and is expected to reduce to 20% by 2050 according to Nigeria Agenda 2050. Historical data are from the IEA (2023a).



Government support for domestic fossil fuel production

- In 2021, the government signed the Petroleum Industry Act (PIA) into law (Federal Government of Nigeria, 2021) to reform the governance and regulation of the petroleum industry and encourage investment in fossil fuels. The PIA commercializes the Nigerian National Petroleum Corporation (NNPC), codifies transparency, accountability, and good governance over fossil fuel resources, and allocates funds towards developing host communities where fossil fuels are produced. The PIA also establishes a fund to support exploration in frontier basins using a portion of leasing rents and NNPC's profits (Federal Government of Nigeria, 2021). It also provides tax holidays of up to 10 years for midstream gas operations and lowers the maximum tax rate on profits from upstream oil and gas operations from 85% to 60%. For companies operating in deep offshore areas, the maximum tax rate is even lower at 30% (PwC Nigeria, 2021).
- No other information is publicly available on tax expenditures or other measures to support fossil fuel production in Nigeria.

Government support for international fossil fuel production

No support was identified.

Policies and discourses on a managed wind-down of fossil fuel production

No such government policies or discourses were identified.

Policies and discourses supporting a just and equitable transition away from fossil fuel production

A key objective of Nigeria's ETP is to promote a "fair, inclusive and equitable energy transition in Africa that will include gas as a 'transitionary fuel'" (ETP, 2022). The Initiative for Climate Action Transparency in partnership with Nigeria's Federal Ministry of Labour and Productivity seeks to implement the Just Transition and Gender Initiative that includes a focus on the energy sector (ICAT, 2023).

Colombia

Announced climate ambitions

Colombia's updated NDC, submitted in 2020, pledged not to emit more than 169.44 MtCO2eq by 2030 (Government of Colombia, 2020). This is equivalent to a 51% emissions reduction from a revised 2030 reference scenario, compared to a 20% reduction in the first NDC (UNDP, 2022). In December 2021, Colombia enshrined a 2050 net-zero GHG emissions target into law (Congreso de Colombia, 2021b).

Government views on domestic fossil fuel production

The extractive sector, which is dominated by fossil fuels, accounts for almost 11% of government revenues and over 50% of the country's export earnings (EITI, 2020; Moloney, 2022; Portafolio, 2023). Colombia generally exports more than 90% of its produced coal, which accounted for about 13% of total exports in 2020 (NMA, 2022). In 2022, Colombia's newly elected administration announced that it will not approve any new oil and gas exploration licenses (Taylor, 2023). However, there is some uncertainty about the country's future energy policy direction (Moloney, 2023; Paula Rubiano A., 2022). For example, the Ministry of Finance has stated that the country remains open to new oil and gas projects, and the government's strategy for advancing a just and sustainable energy transition includes plans for continued exploration and production of oil and gas to ensure energy self-sufficiency (MME, 2023b; Taylor, 2023). However, the Ministry of Mines and Energy has reaffirmed the exploration ban and indicated that pilot fracking projects would also be halted (Forbes, 2023).

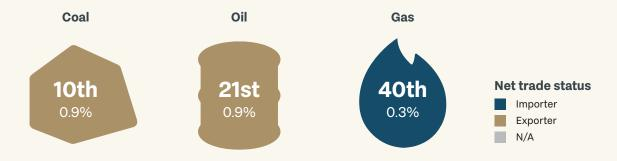
Plans and projections for domestic fossil fuel production

Colombia's draft 2022-2052 National Energy Plan, which was being finalized as of August 2023, presents scenarios of coal, oil, and gas production based on varying estimates of reserves and resources, with Scenario 1 having the "greatest certainty" (UPME, 2023). These production scenarios are one of many elements that inform five different energy scenarios presented in the plan. As shown in Figure 3.19, under the "Actualización" (updated) energy scenario featuring fossil fuel production Scenario 1, coal production is projected to more than double between 2021 and 2035, before declining by around 70% by 2050. Oil and gas production are expected to decline by 67% and 45%, respectively, between 2021 and 2050. Colombia's oil and gas production have fallen steadily since 2013 due to a combination of factors, including low success rates in exploration, instability in oil-producing regions, and reduced oil demand during the COVID-19 pandemic (ACI-PET, 2016; Smith, 2020; Tarazona, 2022).

Government support for domestic fossil fuel production

- Colombia provides subsidies through tax expenditures and budgetary transfers to coal, oil, and gas production that totalled COP 2.3 billion (USD 610 million) in 2021 (OECD, 2023b). About 52% of this value goes toward public funding of Colombia's National Hydrocarbons Agency (OECD, 2023a).
- Colombia provides tax incentives for non-conventional energy projects, including blue hydrogen, which indirectly provides tax benefits for coal and gas production (Congreso de Colombia, 2021a; MME, 2021a).
- State ownership of Ecopetrol, Colombia's largest oil company, is 88.49% (Ecopetrol, 2022a). Ecopetrol has committed to investing USD 17-20 billion between 2022 and 2024, with 69% of this investment going towards domestic and international oil and gas exploration and production projects, and annual investments of about USD 5.2-6 billion continuing until at least 2040 (Ecopetrol, 2022b).

Rank of country in, and share of, global production, and net trade status

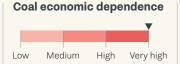


Fossil fuel transition capacity and dependence indicators

Income level **Upper-middle** income

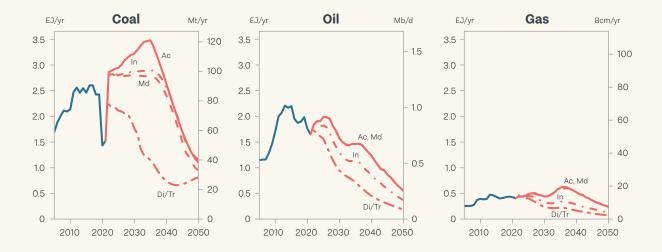
Coal direct employment

coal miners per 1,000 workers



Share of GDP from oil & gas production

Historical (2005–2021) and projected coal, oil, and gas production for Colombia. Sources: Projections are from the draft 2022–2052 National Energy Plan (UPME, 2023). Five different energy scenarios are presented: Actualización (Ac); Modernization (Md); Inflection (In); Disruption (Di); and Transition (Tr). (The Ac and Md scenarios overlap for oil and gas, while the Di and Tr scenarios have the same fossil fuel production projections.) Historical data are from the IEA (2023a).



Government support for international fossil fuel production

Ecopetrol's planned investments include USD 1.87 billion by 2024 in the US's Permian basin and an unspecified amount in Brazil (Ecopetrol, 2022b, 2022c).

Policies and discourses on a managed wind-down of fossil fuel production

As of August 2023, the current administration's pledge to ban new oil and gas exploration projects was not yet reflected in adopted policy or legislation (Forbes, 2023). Instead, recent efforts have focused on reviewing existing contracts and implementing measures to improve resource recovery efficiency (MME & ANH, 2022). The Congress of Colombia recently dropped a proposal to ban new open-pit coal mines from the country's latest National Development Plan (DNP, 2023). In May 2023, the Senate of Colombia approved a bill to ban fracking; this bill is currently pending review and approval by Congress (Congreso de Colombia, 2022).

The Colombian administration has called for multinational banks to stop financing fossil fuels (Echeverria, 2022). In August 2023, Colombia signed on to the Beyond Oil and Gas Alliance (BOGA) as a "Friend of BOGA", making it the largest fossil fuel producer to join BOGA to date, and the only country out of the 20 profiled here to sign on to an international initiative focused on phasing out fossil fuel production (MME, 2023d).²⁵

Ecopetrol has committed to reaching net-zero emissions in 2050 from its oil and gas production activities and aims to reduce its total emissions (including those from the combustion of its produced fossil fuels) by 50% by 2050 (Ecopetrol, 2023). However, none of these commitments translate to a planned reduction in production.

Policies and discourses supporting a just and equitable transition away from fossil fuel production

In recent years, the concept of a just energy transition has appeared in many government discourses. For example, Colombia's updated NDC included a commitment to develop a just energy transition for workers (Government of Colombia, 2020), and the latest four-year National Development Plan aims to accelerate a just energy transition by using financial surpluses from coal and oil production to fund alternative sectors leading to a greener economy (DNP, 2023). The concept of a just energy transition is also reiterated throughout the draft 2022-2052 National Energy Plan (UPME, 2023). However, concrete policies and implementation are still lacking. According to the Ministry of Mines and Energy, a detailed just energy transition roadmap will be released in February 2024 (MME, 2023a). The roadmap is keenly anticipated by civil society, especially in light of the country's high fiscal and economic dependency on fossil fuels and the socioeconomic and environmental impacts resulting from the abrupt closure of two major coal mines in 2020 (Paula Rubiano A., 2022; Tarazona, 2023; Yanguas-Parra et al., 2021).

²⁵ There are three BOGA membership levels: Core Members, Associate Members, and Friends of BOGA (see https://beyondoilandgasalliance.org/who-we-are/).

United Kingdom of Great Britain and Northern Ireland (UK)

Announced climate ambitions

In its latest NDC, the UK committed to reducing GHG emissions to at least 68% below 1990 levels by 2030 (UK Government, 2022, p. 1). The country has also established legally binding targets of reducing GHG emissions by around 77% by 2035 and achieving net-zero by 2050 (UK BEIS, 2019; UK Government, 2021b).26

Government views on domestic fossil fuel production

The UK's oil and gas policy is governed by a statutory duty to "maximise economic recovery" (UK Public General Acts, 1998). To meet this principal objective, the relevant authority, the Oil and Gas Authority — now known as the North Sea Transition Authority (NSTA) — develops a strategy on a fouryear cycle, including obligations for the oil and gas industry. In its latest strategy, the NSTA placed, alongside the principal objective, a requirement for the industry to assist the government in meeting the 2050 net-zero target (OGA, 2021). This includes halving production-based emissions by 2030 compared to a 2018 baseline, and broader initiatives to support CCUS and the development of hydrogen production (UK BEIS & OGA, 2021). The government considers continued domestic oil and gas production as key to its energy security (UK DESNZ, 2023), and consistent with its net-zero ambition (Environmental Audit Committee, 2023, p. 14; UK BEIS, 2022a). However, the government's own Climate Change Committee has stated that "Expansion of fossil fuel production is not in line with Net Zero" (UK CCC, 2023, p. 15).

Coal production in the UK has been in decline for many years; demand has plummeted as the UK government aims to phase out unabated coal use in power generation by October 2024 (UK BEIS, 2021c). Nevertheless, the government approved a major new coal mine in 2022, the first in over 40 years, which

is intended to supply coal for the steel industry in the UK and abroad (UK DLUHC, 2022). This project has faced significant opposition by civil society on climate grounds (BBC News, 2023; Friends of the Earth, 2023).

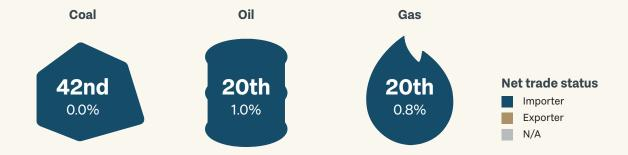
Plans and projections for domestic fossil fuel production

The NSTA's oil and gas production projections as of February 2023 are shown in Figure 3.20 (NSTA, 2023). Compared to prior projections (NSTA, 2021), UK oil and gas production are now projected to drop faster between 2021 and 2040, by 69% and 82%, respectively (compared to 58% and 70% previously). However, previous projections by the NSTA have underestimated actual production in subsequent years (Hall, 2019, pp. 18–22), and there are limited details on how these projections are developed (NSTA, 2022a).27 The UK government has argued that the NSTA's estimated annual decline rates in oil and gas production are consistent with the country's net-zero goal and with 1.5°C-aligned global reduction pathways as estimated in the 2021 Production Gap Report and other studies (UK BEIS, 2022c, pp. 464-465).

Government support for domestic fossil fuel production

- In 2021, the UK provided tax expenditures for oil and gas production totalling GBP 2 billion (USD 2.8 billion) (OECD, 2023b).
- In recent years, profits from oil and gas production have been subject to a "ring fence corporation tax" at an effective rate of 40% (Seely, 2023). This constitutes one of the lowest oil and gas tax and royalty regimes in the world, with the global average at 70% (Graham, 2022).
- In 2022, the government brought in an Energy Profits Levy of 25%. This additional but temporary windfall tax on oil and gas company profits was then increased to 35% in January

Rank of country in, and share of, global production, and net trade status



Fossil fuel transition capacity and dependence indicators

Income level

High income

Coal direct employment

coal miners per 1,000 workers

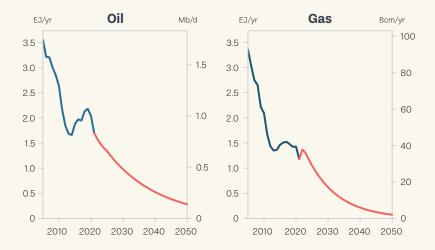
Coal economic dependence

No data

Share of GDP from oil & gas production

1%

Historical (2005-2022) and projected oil and gas production for the UK. Coal production is small (<0.5 EJ/yr) and not shown. Sources: Historical data and projections are from the North Sea Transition Authority's February 2023 oil and gas production projections (NSTA, 2023).



2023, and was set to remain in place until 2028 (UK HMRC, 2022). However, the levy comes with a generous tax relief for investments in new oil and gas fields; for every British pound invested, just over 91% is returned in tax relief (Graham, 2022).

- In 2022–2023, the UK opened new licensing rounds for oil and gas exploration and expansion in the North Sea with more than 100 awards expected (NSTA, 2022b). The government argued that this would boost the country's energy security and economy, and is not in conflict with the country's net-zero goal (NSTA, 2022b).
- Between 2023 and 2063, the UK will provide an estimated GBP 12.7 billion (USD 15.6 billion) in tax relief to oil and gas companies for the GBP 40 billion (USD 49 billion) cost of decommissioning offshore infrastructure (UK Government, 2023).

Government support for international fossil fuel production

Effective from March 2021, the UK government issued a policy of no longer providing "new direct financial or promotional support for the fossil fuel energy sector overseas", including support provided by UK Export Finance (UKEF) (UK BEIS, 2021a, p. 4). Unabated gas generation and associated infrastructure may still receive support if certain conditions are met (UK BEIS, 2021a, p. 7). The UKEF financing of up to USD 1.15 billion for the Mozambique LNG project was approved in 2020 (UK Export Finance, 2021). The UK also signed onto the Glasgow Statement pledging to end international public financing for unabated fossil fuel projects at COP26 (UK Government, 2021a).

Policies and discourses on a managed wind-down of fossil fuel production

The current government's position is that "continued oil and gas licensing is not inherently incompatible with the UK's climate objectives" (UK BEIS, 2022a, p. 3). This position was established following a review in late 2020 (UK BEIS, 2020), and again following a public consultation on designing a "climate compatibility checkpoint" launched in late 2021 (UK BEIS, 2021b). The initially proposed checkpoints included emissions from both production- and consumption-based activities, as well as a consideration of the "global production gap" (UK BEIS, 2021b, p. 24). Ultimately, the checkpoint tests focused on production-based emissions only and became an "informative" rather than a "deterministic" process, meaning a licensing round could be permitted even if the tests were not met (UK BEIS, 2022a, 2022b). Therefore, this report has found no evidence that the UK government is actively winding down oil and gas production.

Policies and discourses supporting a just and equitable transition away from fossil fuel production

The North Sea Transition Deal, a partnership between the UK government and the oil and gas sector published in March 2021, highlighted that it will invest in skills and job training oriented around CCS and hydrogen, complementing continued oil and gas production (UK BEIS & OGA, 2021). The devolved government for Scotland, where most of the UK's oil and gas sector is located, established a Just Transition Commission in 2018 to support "a net zero and climate resilient economy in a way that delivers fairness and tackles inequality and injustice" (Scottish Government, n.d.).

²⁶ The UK's Sixth Carbon Budget codified a target to reduce GHG emissions to 965 MtCO2eq between 2033–2037. This means that emissions (including from international aviation and shipping) will be about 77% lower in 2035 than in 1990.

²⁷ The NSTA publishes projections of domestic oil and gas production out to 2050 twice a year to inform the Office for Budget Responsibility's fiscal forecasts. The extent to which new licensing rounds, such as that launched in 2022 (NSTA, 2022a), and other fiscal measures that have been considered in the projections are unclear. The NSTA's description notes that "projections are not modelled but, instead, are based on informed judgement"; production projections for the next five years are more carefully developed, after which compound annual decline rates of 6% and 9% are applied to oil and gas respectively.

Germany

Announced climate ambitions

The Government of Germany amended its Climate Change Act to establish legally binding targets of carbon neutrality by 2045 and GHG emission reductions of at least by 65% by 2030, relative to 1990 levels, following a ruling by Germany's Federal Constitutional Court in 2021 (IEA, 2022d).

Government views on domestic fossil fuel production

Germany closed down its last hard coal mine in 2018, but remains the world's second-largest producer of lignite, the most carbon-intensive type of coal, after China (BGR, 2022). It is a relatively marginal producer of oil and gas (IEA, 2023a), with modest and dwindling reserves (OECD, 2023b). Hydraulic fracturing ("fracking") of unconventional oil and gas deposits was banned in 2017 (Government of Germany, 2017).

The 2020 Coal Phase-out Act states that coal-fired power generation will end in 2038 at the latest (Government of Germany, 2020); in 2021, the current government agreed to "ideally" bring this date forward to 2030 (Government of Germany, 2021). In response to the 2022–2023 global energy crisis, the government amended certain laws to temporarily delay some short-term coal generation phase-out deadlines, but did not change its long-term goals. For example, the Replacement Power Plant Availability Act allowed for a delayed closure of certain hard-coal-fired power plants and the re-activation of both hard-coal- and lignite-powered power plants from the grid reserve until 31 March 2024 (Government of Germany, 2022). An amendment to the Coal Phase-out Act delayed the retirement of 1.2 gigawatts (GW) of lignite-fired power plants from 2022 until 31 March 2024 and, at the same time, brought the coal phase-out in the western lignite mining

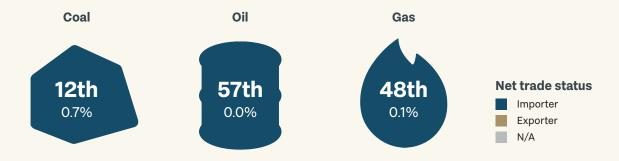
region forward from 2038 to 2030 (for 3 GW of lignite-fired power plants) (Enerdata, 2022). These measures helped to replace some Russian gas imports; nevertheless, Germany's domestic coal consumption remains in structural decline.

Although Germany's Coal Phase-out Act does not explicitly address production, it has strong implications for lignite mining, given that the country consumes all of its produced lignite (IEA, 2023a) and that Germany's open-pit lignite mines and power plants work in tandem (BMWK, 2023a). It is also worth noting that in response to the energy crisis, the government took steps to accelerate the energy transition, including raising the target for the share of renewables in the power sector from 65% to 80% by 2030 (Government of Germany, 2022a). This will structurally reduce the share of fossil fuels in the energy mix, and thus the need for their production, especially in the case of lignite.

Plans and projections for domestic fossil fuel production

Figure 3.21 shows the projected declines in Germany's lignite coal, oil, and gas production to 2030 based on the "climate action plan" scenario consistent with Germany achieving carbon neutrality by 2050, as published in the Integrated National Energy and Climate Plan (NECP) adopted in June 2020 (BMWK, 2020). These do not yet reflect recent policies, such as more ambitious climate and energy targets in Germany and the EU. For example, reforms of the EU Emissions Trading Scheme are likely to significantly increase the price of coal beyond 2030 (European Council, 2023), creating enabling conditions for an earlier coal phase-out. A final version of the new NECP is expected in 2024.

Rank of country in, and share of, global production, and net trade status



Fossil fuel transition capacity and dependence indicators

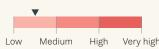
Income level

High income

Coal direct employment

coal miners per 1,000 workers

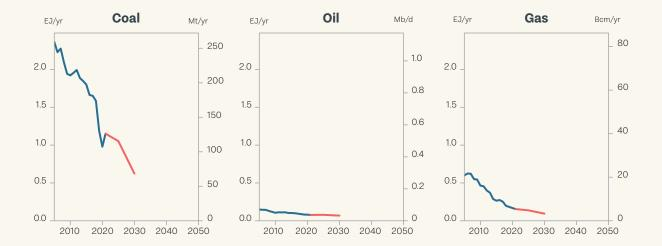
Coal economic dependence



Share of GDP from oil & gas production

No data

Historical (2005–2021) and projected coal, oil, and gas production for Germany. Sources: Projections are from the "climate action plan scenario" from the 2020 Integrated National Energy and Climate Plan (BMWK, 2020). Historical data are from the IEA (2023a).



Government support for domestic fossil fuel production

- Lignite coal producers benefit from mining royalty and water fee exemptions, amounting to EUR 49.5 million (USD 58.5 million) in 2021 (OECD, 2023b).
- The rehabilitation and clean-up of abandoned open-pit coal mines is an expensive and long-term process, and these financial liabilities have often fallen to the state and federal governments of Germany, including for mines that were closed over a century ago (Öko-Institut, 2022; rbb24, 2023). The federal government is spending around EUR 266 million (USD 306 million) annually to help rehabilitate lignite mining sites in Eastern Germany (OECD, 2023b).
- The government is also financing early retirement payments for hard coal miners and other assistance in North-Rhine Westphalia, home to most of Germany's traditional coal-mining areas; the total value in 2021 is estimated to be EUR 606 million (USD 697 million) (OECD, 2023b).

Government support for international fossil fuel production

- Germany's export credit agency (Hermes Cover), the German development bank (KfW), and the German Investment and Development Corporation jointly invested USD 2.8 billion a year in public finance for fossil fuels in 2019–2021 (O'Manique et al., 2022). It is unclear how much of this investment went towards upstream projects. KfW does not invest in coal projects and limits investment in upstream oil and gas, but has stated that up to one-third of its energy investment may go to fossil gas until 2030 (E3G, 2022). Hermes Cover's latest policies exclude new coal plants and oil production with routine flaring (BMWK, 2023b).
- At COP26 in 2021, Germany signed onto the Glasgow Statement pledging to end international public financing for unabated fossil fuel projects by the end of 2022 (UK Government, 2021a). However, a draft policy released by Germany's export credit agency in July 2023 indicates that the agency

plans to continue supporting the development of new gas fields and related transport facilities until 2025 when justified by national security and in compliance with the Paris Agreement targets (BMWK, 2023b; Civillini, 2023b).

■ In light of Europe's efforts to phase out gas imports from the Russian Federation and given Germany's high gas dependency, the government views ensuring the short- to medium-term availability of gas on the global market as crucial for energy security, and has recently pushed for continued public investment in the gas sector by the G7 countries (Mooney et al., 2023). The government also plans to build more LNG import terminals than any other EU country, spending at least EUR 9.8 billion (USD 11.3 billion) between 2022 and 2038 (Kędzierski, 2023). Along with seeking long-term supply contacts, this buildout of new terminals indirectly encourages international gas production, as it signals long-term demand to producers.

Policies and discourses on a managed wind-down of fossil fuel production

Germany's Coal Phase-out Act commits to ending coal-fired power generation by 2038 at the latest. The government is supporting the affected regions (see below).

Policies and discourses supporting a just and equitable transition away from fossil fuel production

In 2019, the Commission for Growth, Structural Change and Employment made a proposal to phase out coal by 2035 or 2038 along with conditions for a just transition, with minimal socioeconomic fallout and based on collective agreements and societal acceptance. Upon its recommendation, the government committed EUR 40 billion (USD 42 billion) to managing the transition of coal regions, targeting employment (supporting workers through training and early retirements) and a move towards a more sustainable economy, as well as compensating operators (Government of Germany, 2023).



References: Chapter 1

Al Jaber, S. A. (2023). COP28 UAE Letter to Parties. https://www.cop28.com/en/letter-to-parties

Alkousaa, R. (2023, June 8). COP28 president says fossil fuels phasedown is inevitable. Reuters. https://www.reuters.com/ business/environment/cop28-president-says-fossil-fuelsphasedown-is-inevitable-2023-06-08/

Bousso, R., & Adomaitis, N. (2023, July 3). Oil giants drill deep as profits trump climate concerns. Reuters.

https://www.reuters.com/sustainability/climate-energy/oilgiants-drill-deep-profits-trump-climate-concerns-2023-07-03/

Brower, D. (2022, March 7). Oil price rises to highest level since 2008 on talk of Russia oil sanctions. Financial Times. https://www.ft.com/content/30b22986-85fd-450f-9e62-22b4fc61122c

Civillini, M. (2023, July 24). G20 divisions over key climate goals pile pressure on Cop28 hosts. Climate Home News. https://www.climatechangenews.com/2023/07/24/g20divisions-over-key-climate-goals-piles-pressure-on-cop28-hosts/

Clark, C. J., Johnson, N. P., Soriano, M., Warren, J. L., Sorrentino, K. M., Kadan-Lottick, N. S., Saiers, J. E., Ma, X., & Deziel, N. C. (2022). Unconventional Oil and Gas Development Exposure and Risk of Childhood Acute Lymphoblastic Leukemia: A Case-Control Study in Pennsylvania, 2009–2017. Environmental Health Perspectives, 130(8), 087001. https://doi.org/10.1289/EHP11092

CSO Equity Review. (2021). A Fair Shares Phase Out: A Civil Society Equity Review on an Equitable Global Phase Out of Fossil Fuels. http://civilsocietyreview.org/report2021/

Cushing, L. J., Vavra-Musser, K., Chau, K., Franklin, M., & Johnston, J. E. (2020). Flaring from Unconventional Oil and Gas Development and Birth Outcomes in the Eagle Ford Shale in South Texas. Environmental Health Perspectives, 128(7), 077003. https://doi.org/10.1289/EHP6394

Donaghy, T. Q., Healy, N., Jiang, C. Y., & Battle, C. P. (2023). Fossil fuel racism in the United States: How phasing out coal, oil, and gas can protect communities. Energy Research & Social Science, 100, 103104. https://doi.org/10.1016/j.erss.2023.103104

Dubash, N. K. (2023). The G20 should forge a pact to support nations' shifts to a low-carbon future. Nature, 619, 9. https://doi.org/10.1038/d41586-023-02208-1

Erickson, P., & Lazarus, M. (2018). Would constraining US fossil fuel production affect global CO_2 emissions? A case study of US leasing policy. Climatic Change, 150, 29-42. https://doi.org/10.1007/s10584-018-2152-z

Forster, P. M., Smith, C. J., Walsh, T., Lamb, W. F., Lamboll, R., Hauser, M., Ribes, A., Rosen, D., Gillett, N., Palmer, M. D., Rogelj, J., von Schuckmann, K., Seneviratne, S. I., Trewin, B., Zhang, X., Allen, M., Andrew, R., Birt, A., Borger, A., ... Zhai, P. (2023). Indicators of Global Climate Change 2022: Annual update of largescale indicators of the state of the climate system and human influence. Earth System Science Data, 15(6), 2295-2327. https://doi.org/10.5194/essd-15-2295-2023

Friedlingstein, P., O'Sullivan, M., Jones, M. W., Andrew, R. M., Gregor, L., Hauck, J., Le Quéré, C., Luijkx, I. T., Olsen, A., Peters, G. P., Peters, W., Pongratz, J., Schwingshackl, C., Sitch, S., Canadell, J. G., Ciais, P., Jackson, R. B., Alin, S. R., Alkama, R., ... Zheng, B. (2022). Global Carbon Budget 2022. Earth System Science Data, 14(11), 4811-4900. https://doi.org/10.5194/essd-14-4811-2022

Frynas, J. G., & Buur, L. (2020). The presource curse in Africa: Economic and political effects of anticipating natural resource revenues. The Extractive Industries and Society, 7(4), 1257-1270. https://doi.org/10.1016/j.exis.2020.05.014

Gaventa, J. (2021). The failure of "gas for development" - Mozambique case study. E3G. https://www.e3g.org/publications/thefailure-of-gas-for-development-mozambique-case-study/

Global Witness. (2022). Decade of defiance: Ten years of reporting land and environmental activism worldwide. https://www.globalwitness.org/en/campaigns/environmentalactivists/decade-defiance/

Gonzalez, D. J. X., Nardone, A., Nguyen, A. V., Morello-Frosch, R., & Casey, J. A. (2023). Historic redlining and the siting of oil and gas wells in the United States. Journal of Exposure Science & Environmental Epidemiology, 33, 76-83. https://doi.org/10.1038/s41370-022-00434-9

IEA. (2022). World Energy Outlook 2022. International Energy Agency. https://www.iea.org/reports/world-energy-outlook-2022

IEA. (2023a). CCUS Projects Explorer [dataset]. International Energy Agency https://www.iea.org/data-and-statistics/data-tools/ccus-projects-explore

IEA. (2023b). Global EV Outlook 2023. International Energy Agency. https://www.iea.org/reports/global-ev-outlook-2023

IEA. (2023c). Russia's War on Ukraine. International Energy Agency. https://www.iea.org/topics/russias-war-on-ukraine

IEF & S&P Global. (2023). IEF Upstream Oil and Gas Investment Outlook Report. International Energy Forum & S&P Global Commodity Insights. https://www.ief.org/focus/ief-reports/ upstream-investment-report-2023

IPCC (Ed.). (2022). Climate Change 2022—Mitigation of Climate Change: Working Group III Contribution to the Sixth Assessment Report of the Intergovernmental Panel on Climate Change. Cambridge University Press.

https://doi.org/10.1017/9781009157926

IPCC. (2023). IPCC AR6 Synthesis Report: Summary for Policymakers. Intergovernmental Panel on Climate Change. https://report.ipcc.ch/ar6syr/pdf/IPCC_AR6_SYR_SPM.pdf

Kartha, S., Caney, S., Dubash, N. K., & Muttitt, G. (2018). Whose carbon is burnable? Equity considerations in the allocation of a "right to extract." Climatic Change, 150, 117-129. https://doi.org/10.1007/s10584-018-2209-z

Liu, Z., Deng, Z., Davis, S., & Ciais, P. (2023). Monitoring global carbon emissions in 2022. Nature Reviews Earth & Environment, 4, 205-206. https://doi.org/10.1038/s43017-023-00406-z

Mei, D., Prasad, S., O'Malia, K., & Behrsin, I. (2023). *A Race to the Top: China 2023*. Global Energy Monitor. https://globalenergy-monitor.org/wp-content/uploads/2023/06/GEM-RTTT-China-2023-report-English.pdf

Mercure, J.-F., Pollitt, H., Viñuales, J. E., Edwards, N. R., Holden, P. B., Chewpreecha, U., Salas, P., Sognnaes, I., Lam, A., & Knobloch, F. (2018). Macroeconomic impact of stranded fossil fuel assets. *Nature Climate Change, 8*.

https://doi.org/10.1038/s41558-018-0182-1

Net Zero Tracker. (2023). *Net Zero Tracker.* https://zerotracker.net

Nwosisi, M. C., Oguntoke, O., Taiwo, A. M., Agbozu, I. E., & Noragbon, E. J. (2021). Spatial patterns of gas flaring stations and the risk to the respiratory and dermal health of residents of the Niger Delta, Nigeria. *Scientific African*, 12, e00762. https://doi.org/10.1016/j.sciaf.2021.e00762

Paris Agreement, (2015).

https://unfccc.int/files/essential_background/convention/application/pdf/english_paris_agreement.pdf

Prest, B. C., Fell, H., Gordon, D., & Conway, T. (2023). *Estimating the Emissions Reductions from Supply-side Fossil Fuel Interventions* (Working Paper 23–12). Resources for the Future. https://www.rff.org/publications/working-papers/estimating-the-emissions-reductions-from-supply-side-fossil-fuel-interventions/

Pye, S., Bradley, S., Hughes, N., Price, J., Welsby, D., & Ekins, P. (2020). An equitable redistribution of unburnable carbon. *Nature Communications*, *11*, 3968. https://doi.org/10.1038/s41467-020-17679-3

Reed, S. (2023, February 7). BP, in a Reversal, Says It Will Produce More Oil and Gas. *The New York Times*. https://www.nytimes.com/2023/02/07/business/bp-oil-gas-profits.html

REN21. (2023). Renewables 2023 Global Status Report. REN21. https://www.ren21.net/gsr-2023/

Reuters & Lo, J. (2023, July 13). UAE's Cop28 president plans "brutally honest" climate summit. *Climate Home News*. https://www.climatechangenews.com/2023/07/13/cop28-presidency-brutally-honest/

Ross, M. L. (2012). The Oil Curse: How Petroleum Wealth Shapes the Development of Nations. Princeton University Press.

Sokona, Y., Mulugetta, Y., Tesfamichael, M., Kaboub, F., Niclas Hällström, Stilwell, M., Adow, M., & Besaans, C. (2023). *Just Transition: A Climate, Energy and Development Vision for Africa*. https://www.justtransitionafrica.org

Steadman, S., Gençsü, I., Mustapha, S., Colenbrander, S., & Tyson, J. (2023). *Indebted: How to support countries heavily reliant on oil and gas revenues to secure long-term prosperity.* Overseas Development Institute. https://odi.org/en/publications/indebted-how-to-support-countries-heavily-reliant-on-oil-and-gas-revenues-to-secure-long-term-prosperity/

Tong, D., Zhang, Q., Zheng, Y., Caldeira, K., Shearer, C., Hong, C., Qin, Y., & Davis, S. J. (2019). Committed emissions from existing energy infrastructure jeopardize 1.5 °C climate target. *Nature*, 572, 373–377. https://doi.org/10.1038/s41586-019-1364-3

Trout, K., Muttitt, G., Lafleur, D., Van de Graaf, T., Mendelevitch, R., Mei, L., & Meinshausen, M. (2022). Existing fossil fuel extraction would warm the world beyond 1.5 °C. *Environmental Research Letters*, *17*(6), 064010.

https://doi.org/10.1088/1748-9326/ac6228

US Department of State. (2022, November 17). Global Methane Pledge: From Moment to Momentum. United States Department of State. https://www.state.gov/global-methane-pledge-frommoment-to-momentum/

Visavadia, H. (2023). Shell abandons plans to limit oil production despite previous pledge. *IR Magazine*.

https://www.irmagazine.com/esg/shell-abandons-plans-limit-oil-production-despite-previous-pledge

Wang, N., Akimoto, K., & Nemet, G. F. (2021). What went wrong? Learning from three decades of carbon capture, utilization and sequestration (CCUS) pilot and demonstration projects. *Energy Policy*, 158, 112546. https://doi.org/10.1016/j.enpol.2021.112546

Winkler, H., Lecocq, F., Lofgren, H., Vilariño, M. V., Kartha, S., & Portugal-Pereira, J. (2022). Examples of shifting development pathways: Lessons on how to enable broader, deeper, and faster climate action. *Climate Action, 1.*

https://doi.org/10.1007/s44168-022-00026-1

References: Chapter 2

Achakulwisut, P., Calles Almeida, P., & Arond, E. (2022, March 28). It's time to move beyond "carbon tunnel vision". *Stock-holm Environment Institute*. https://www.sei.org/perspectives/move-beyond-carbon-tunnel-vision/

Achakulwisut, P., Erickson, P., Guivarch, C., Schaeffer, R., Brutschin, E., & Pye, S. (2023). Global fossil fuel reduction pathways under different climate mitigation strategies and ambitions. *Nature Communications*, *14*, 5425. https://doi.org/10.1038/s41467-023-41105-z

Achakulwisut, P., Erickson, P., & Koplow, D. (2021). Effect of subsidies and regulatory exemptions on 2020–2030 oil and gas production and profits in the United States. *Environmental Research Letters*, *16*(8), 084023.

https://doi.org/10.1088/1748-9326/ac0a10

Aghion, P., Hepburn, C., Teytelboym, A., & Zenghelis, D. (2019). Path dependence, innovation and the economics of climate change. In *Handbook on Green Growth* (pp. 67–83). Edward Elgar Publishing. https://doi.org/10.4337/9781788110686

Amnesty International. (2017). A criminal enterprise? Shell's involvement in human rights violations in Nigeria in the 1990s. Amnesty International. https://www.amnesty.org/en/documents/AFR44/7393/2017/en/

Armstrong, C. (2020). Decarbonisation and world poverty: A just transition for fossil fuel exporting countries? *Political Studies*, 68(3), 671–688. https://doi.org/10.1177/0032321719868214

Baylin-Stern, A., & Berghout, N. (2021, February 17). Is carbon capture too expensive? *International Energy Agency*. https://www.iea.org/commentaries/is-carbon-capture-too-expensive

Blondeel, M., Bradshaw, M. J., Bridge, G., & Kuzemko, C. (2021). The geopolitics of energy system transformation: A review. *Geography Compass*, 15(7). https://doi.org/10.1111/gec3.12580

Buonocore, J. J., Reka, S., Yang, D., Chang, C., Roy, A., Thompson, T., Lyon, D., McVay, R., Michanowicz, D., & Arunachalam, S. (2023). Air pollution and health impacts of oil & gas production in the United States. *Environmental Research: Health*, *1*(2), 021006. https://doi.org/10.1088/2752-5309/acc886

Byers, E., Krey, V., Kriegler, E., Riahi, K., Schaeffer, R., Kikstra, J., Lamboll, R., Nicholls, Z., Sanstad, M., Smith, C., van der Wijst, K.-I., Al Khourdajie, A., Lecocq, F., Portugal-Pereira, J., Saheb, Y., Strømann, A., Winkler, H., Auer, C., Brutschin, E., ... van Vuuren, D. (2022). *AR6 Scenarios Database* [dataset]. In Climate Change 2022: Mitigation of Climate Change (1.1). Intergovernmental Panel on Climate Change. https://doi.org/10.5281/zenodo.7197970

Calverley, D., & Anderson, K. (2022). Phaseout Pathways for Fossil Fuel Production Within Paris-compliant Carbon Budgets.

Tyndall Centre, University of Manchester.

https://research.manchester.ac.uk/en/publications/phaseout-pathways-for-fossil-fuel-production-within-paris-complia Calvin, K., Cowie, A., Berndes, G., Arneth, A., Cherubini, F., Portugal-Pereira, J., Grassi, G., House, J., Johnson, F. X., Popp, A., Rounsevell, M., Slade, R., & Smith, P. (2021). Bioenergy for climate change mitigation: Scale and sustainability. *GCB Bioenergy*, *13*(9), 1346–1371. https://doi.org/10.1111/gcbb.12863

Caney, S. (2016). *Climate change, equity, and stranded assets.* Oxfam America.

http://www.oxfamamerica.org/explore/research-publications/climate-change-equity-and-stranded-assets/

Creutzig, F., Erb, K.-H., Haberl, H., Hof, C., Hunsberger, C., & Roe, S. (2021). Considering sustainability thresholds for BECCS in IPCC and biodiversity assessments. *GCB Bioenergy*, *13*(4), 510–515. https://doi.org/10.1111/gcbb.12798

Diluiso, F., Walk, P., Manych, N., Cerutti, N., Chipiga, V., Workman, A., Ayas, C., Cui, R. Y., Cui, D., Song, K., Banisch, L. A., Moretti, N., Callaghan, M. W., Clarke, L., Creutzig, F., Hilaire, J., Jotzo, F., Kalkuhl, M., Lamb, W. F., ... Minx, J. C. (2021). Coal transitions—part 1: A systematic map and review of case study learnings from regional, national, and local coal phase-out experiences. *Environmental Research Letters*, *16*(11), 113003. https://doi.org/10.1088/1748-9326/ac1b58

Donaghy, T. Q., Healy, N., Jiang, C. Y., & Battle, C. P. (2023). Fossil fuel racism in the United States: How phasing out coal, oil, and gas can protect communities. *Energy Research & Social Science*, 100, 103104. https://doi.org/10.1016/j.erss.2023.103104

Friedlingstein, P., O'Sullivan, M., Jones, M. W., Andrew, R. M., Gregor, L., Hauck, J., Le Quéré, C., Luijkx, I. T., Olsen, A., Peters, G. P., Peters, W., Pongratz, J., Schwingshackl, C., Sitch, S., Canadell, J. G., Ciais, P., Jackson, R. B., Alin, S. R., Alkama, R., ... Zheng, B. (2022). Global Carbon Budget 2022. *Earth System Science Data*, *14*(11), 4811–4900. https://doi.org/10.5194/essd-14-4811-2022

Fuss, S., Lamb, W. F., Callaghan, M. W., Hilaire, J., Creutzig, F., Amann, T., Beringer, T., de Oleveira Garcia, W., Hartmann, J., Khanna, T., Luderer, G., Nemet, G. F., Rogelj, J., Smith, P., Vicente Vicente, J. L., Wilcox, J., del Mar Zamora Dominguez, M., & Minx, J. C. (2018). Negative emissions—Part 2: Costs, potentials and side effects. *Environmental Research Letters*, *13*(6), 063002. https://doi.org/10.1088/1748-9326/aabf9f

Gaventa, J. (2021). The failure of 'gas for development' – Mozambique case study. E3G. https://www.e3g.org/publications/the-failure-of-gas-for-development-mozambique-case-study/

Grant, N., Gambhir, A., Mittal, S., Greig, C., & Köberle, A. C. (2022). Enhancing the realism of decarbonisation scenarios with practicable regional constraints on CO2 storage capacity. *International Journal of Greenhouse Gas Control, 120*, 103766. https://doi.org/10.1016/j.ijggc.2022.103766

Grant, N., Hawkes, A., Mittal, S., & Gambhir, A. (2021a). Confronting mitigation deterrence in low-carbon scenarios. *Environmental Research Letters*, *16*(6), 064099. https://doi.org/10.1088/1748-9326/ac0749

Grant, N., Hawkes, A., Mittal, S., & Gambhir, A. (2021b). The policy implications of an uncertain carbon dioxide removal potential. Joule, 5(10), 2593-2605.

https://doi.org/10.1016/j.joule.2021.09.004

Green, F., & Denniss, R. (2018). Cutting with both arms of the scissors: The economic and political case for restrictive supply-side climate policies. Climatic Change, 150, 73-87. https://doi.org/10.1007/s10584-018-2162-x

Grubb, M., Wieners, C., & Yang, P. (2021). Modeling myths: On DICE and dynamic realism in integrated assessment models of climate change mitigation. WIREs Climate Change, 12(3), e698. https://doi.org/10.1002/wcc.698

Grubert, E., & Hastings-Simon, S. (2022). Designing the mid-transition: A review of medium-term challenges for coordinated decarbonization in the United States. WIREs Climate Change, 13(3), e768. https://doi.org/10.1002/wcc.768

Grubler, A., Wilson, C., Bento, N., Boza-Kiss, B., Krey, V., McCollum, D. L., Rao, N. D., Riahi, K., Rogelj, J., De Stercke, S., Cullen, J., Frank, S., Fricko, O., Guo, F., Gidden, M., Havlík, P., Huppmann, D., Kiesewetter, G., Rafaj, P., ... Valin, H. (2018). A low energy demand scenario for meeting the 1.5°C target and sustainable development goals without negative emission technologies. Nature Energy, 3, 515-527. https://doi.org/10.1038/s41560-018-0172-6

Harfoot, M. B. J., Tittensor, D. P., Knight, S., Arnell, A. P., Blyth, S., Brooks, S., Butchart, S. H. M., Hutton, J., Jones, M. I., Kapos, V., Scharlemann, J. P. W., & Burgess, N. D. (2018). Present and future biodiversity risks from fossil fuel exploitation. Conservation Letters, 11(4), e12448. https://doi.org/10.1111/conl.12448

Harmsen, M., Kriegler, E., van Vuuren, D. P., van der Wijst, K.-I., Luderer, G., Cui, R., Dessens, O., Drouet, L., Emmerling, J., Morris, J. F., Fosse, F., Fragkiadakis, D., Fragkiadakis, K., Fragkos, P., Fricko, O., Fujimori, S., Gernaat, D., Guivarch, C., Iyer, G., ... Zakeri, B. (2021). Integrated assessment model diagnostics: Key indicators and model evolution. Environmental Research Letters, 16(5), 054046. https://doi.org/10.1088/1748-9326/abf964

Heede, R. (2014). Tracing anthropogenic carbon dioxide and methane emissions to fossil fuel and cement producers, 1854-2010. Climatic Change, 122, 229-241. https://doi.org/10.1007/s10584-013-0986-y

Huppmann, D., Kriegler, E., Krey, V., Riahi, K., Rogelj, J., Calvin, K., Humpenoeder, F., Popp, A., Rose, S. K., Weyant, J., Bauer, N., Bertram, C., Bosetti, V., Doelman, J., Drouet, L., Emmerling, J., Frank, S., Fujimori, S., Gernaat, D., ... Zhang, R. (2019). IAMC 1.5°C scenario explorer and data hosted by IIASA (release 2.0) [dataset]. Zenodo. https://doi.org/10.5281/ZENODO.3363345

IEA. (2021). Net zero by 2050: A roadmap for the global energy sector. International Energy Agency. https://www.iea.org/reports/net-zero-by-2050

IEA. (2022a). An Energy Sector Roadmap to Net Zero Emissions in Indonesia. International Energy Agency. https://www.iea.org/reports/an-energy-sector-roadmap-tonet-zero-emissions-in-indonesia

IEA. (2022b). Carbon capture, utilisation and storage—Fuels & Technologies. International Energy Agency. https://www.iea.org/fuels-and-technologies/carbon-capture-utilisation-and-storage

IEA. (2022c). World Energy Outlook 2022. International Energy Agency. https://www.iea.org/reports/world-energy-outlook-2022

IEA. (2023a). CCUS Projects Explorer [dataset]. International Energy Agency https://www.iea.org/data-and-statistics/ data-tools/ccus-projects-explorer

IEA. (2023b). Greenhouse Gas Emissions from Energy (2022 edition) [dataset]. Organisation for Economic Cooperation and Development. https://doi.org/10.1787/co2-data-en

IEA. (2023c). Net zero roadmap: A global pathway to keep the 1.5°C goal in reach. International Energy Agency. https://www.iea.org/reports/net-zero-roadmap-a-globalpathway-to-keep-the-15-0c-goal-in-reach

IEA. (2023d). World energy statistics and balances (2022 edition) [dataset]. Organisation for Economic Cooperation and Development. https://doi.org/10.1787/data-00512-en

IMF. (2023). Economic Consequences of Large Extraction Declines: Lessons for the Green Transition. International Monetary Fund. https://www.imf.org/en/Publications/WP/ Issues/2023/05/08/Economic-Consequences-of-Large-Extraction-Declines-Lessons-for-the-Green-Transition-533196

IPCC. (2018). Global Warming of 1.5°C: An IPCC Special Report on the impacts of global warming of 1.5°C above pre-industrial levels and related global greenhouse gas emission pathways, in the context of strengthening the global response to the threat of climate change, sustainable development, and efforts to eradicate poverty. Cambridge University Press. https://doi.org/10.1017/9781009157940

IPCC. (2021). Climate Change 2021: The Physical Science Basis. Contribution of Working Group I to the Sixth Assessment Report of the Intergovernmental Panel on Climate Change. Cambridge University Press. https://doi.org/10.1017/9781009157896

IPCC (Ed.). (2022). Climate Change 2022—Mitigation of Climate Change: Working Group III Contribution to the Sixth Assessment Report of the Intergovernmental Panel on Climate Change. Cambridge University Press.

https://doi.org/10.1017/9781009157926

IPCC. (2023). IPCC AR6 Synthesis Report: Summary for Policymakers. Intergovernmental Panel on Climate Change. https://report.ipcc.ch/ar6syr/pdf/IPCC_AR6_SYR_SPM.pdf

Kartha, S., Caney, S., Dubash, N. K., & Muttitt, G. (2018). Whose carbon is burnable? Equity considerations in the allocation of a "right to extract". Climatic Change, 150, 117-129. https://doi.org/10.1007/s10584-018-2209-z

Kartha, S., Lazarus, M., & Tempest, K. (2016). Fossil fuel production in a 2°C world: The equity implications of a diminishing carbon budget [SEI Discussion Brief]. Stockholm Environment Institute. https://www.sei.org/publications/equity-carbon-budget/

Kemfert, C., Präger, F., Braunger, I., Hoffart, F. M., & Brauers, H. (2022). The expansion of natural gas infrastructure puts energy transitions at risk. *Nature Energy*, 7, 582–587.

https://doi.org/10.1038/s41560-022-01060-3

Kikstra, J. S., Nicholls, Z. R. J., Smith, C. J., Lewis, J., Lamboll, R. D., Byers, E., Sandstad, M., Meinshausen, M., Gidden, M. J., Rogelj, J., Kriegler, E., Peters, G. P., Fuglestvedt, J. S., Skeie, R. B., Samset, B. H., Wienpahl, L., van Vuuren, D. P., van der Wijst, K.-l., Al Khourdajie, A., ... Riahi, K. (2022). The IPCC Sixth Assessment Report WGIII climate assessment of mitigation pathways: From emissions to global temperatures. *Geoscientific Model Development*, *15*(24), 9075–9109. https://doi.org/10.5194/gmd-15-9075-2022

Lane, J., Greig, C., & Garnett, A. (2021). Uncertain storage prospects create a conundrum for carbon capture and storage ambitions. *Nature Climate Change*, *11*, 925–936. https://doi.org/10.1038/s41558-021-01175-7

Le Billon, P., & Kristoffersen, B. (2019). Just cuts for fossil fuels? Supply-side carbon constraints and energy transition. *Environment and Planning A: Economy and Space, 52*(6), 1072–1092. https://doi.org/10.1177/0308518X18816702

Lenferna, G. A. (2018). Can we equitably manage the end of the fossil fuel era? *Energy Research & Social Science, 35, 217–223*. https://doi.org/10.1016/j.erss.2017.11.007

Luderer, G., Madeddu, S., Merfort, L., Ueckerdt, F., Pehl, M., Pietzcker, R., Rottoli, M., Schreyer, F., Bauer, N., Baumstark, L., Bertram, C., Dirnaichner, A., Humpenöder, F., Levesque, A., Popp, A., Rodrigues, R., Strefler, J., & Kriegler, E. (2022). Impact of declining renewable energy costs on electrification in low-emission scenarios. *Nature Energy*, 7(1), 32–42.

https://doi.org/10.1038/s41560-021-00937-z

McLaren, D., & Markusson, N. (2020). The co-evolution of technological promises, modelling, policies and climate change targets. *Nature Climate Change*, *10*, 392–397. https://doi.org/10.1038/s41558-020-0740-1

Mercure, J.-F., Pollitt, H., Bassi, Andrea. M., Viñuales, Jorge. E., & Edwards, N. R. (2016). Modelling complex systems of heterogeneous agents to better design sustainability transitions policy. *Global Environmental Change, 37*, 102–115.

https://doi.org/10.1016/j.gloenvcha.2016.02.003

Muttitt, G., & Kartha, S. (2020). Equity, climate justice and fossil fuel extraction: Principles for a managed phase out. *Climate Policy*, 20(8), 1024–1042.

https://doi.org/10.1080/14693062.2020.1763900

OECD. (2022). Global Plastics Outlook: Economic Drivers, Environmental Impacts and Policy Options. Organisation for Economic Co-operation and Development.

https://doi.org/10.1787/de747aef-en

Paris Agreement, (2015). https://unfccc.int/files/essential_back-ground/convention/application/pdf/english_paris_agreement.pdf

Pye, S., Bradley, S., Hughes, N., Price, J., Welsby, D., & Ekins, P. (2020). An equitable redistribution of unburnable carbon. *Nature Communications*, *11*, 3968.

https://doi.org/10.1038/s41467-020-17679-3

Raimi, M. O., Sawyerr, H. O., Ezekwe, C. I., & Opasola, A. O. (2022). Quality Water, Not Everywhere: Assessing the Hydrogeochemistry of Water Quality Across Ebocha-Obrikom Oil and Gas Flaring Area in the Core Niger Delta Region of Nigeria. *Pollution,* 8(3), 751–778. https://doi.org/10.2139/ssrn.4124546

Riahi, K., Schaeffer, R., Arango, J., Calvin, K., Guivarch, C., Hasegawa, T., Jiang, K., Kriegler, E., Matthews, R., Peters, G. P., Rao, A., Robertson, S., Sebbit, A. M., Steinberger, J., Tavoni, M., & van Vuuren, D. P. (2022). Chapter 3: Mitigation pathways compatible with long-term goals. In *Climate Change 2022—Mitigation of Climate Change: Working Group III Contribution to the Sixth Assessment Report of the Intergovernmental Panel on Climate Change.* Cambridge University Press.

https://www.ipcc.ch/report/ar6/wg3

Rogelj, J., Fransen, T., den Elzen, M. G. J., Lamboll, R. D., Schumer, C., Kuramochi, T., Hans, F., Mooldijk, S., & Portugal-Pereira, J. (2023). Credibility gap in net-zero climate targets leaves world at high risk. *Science*, *380*(6649), 1014–1016. https://doi.org/10.1126/science.adg6248

Rogelj, J., Schleussner, C.-F., & Hare, W. (2017). Getting It Right Matters: Temperature Goal Interpretations in Geoscience Research. *Geophysical Research Letters*, *44*(20), 10,662-10,665. https://doi.org/10.1002/2017GL075612

Sanchez, F., Björn, N., Olle, O., & Linde, L. (2023). Lessons from oil and gas transitions in the North Sea. Stockholm Environment Institute. https://doi.org/10.51414/sei2023.041

Schleussner, C.-F., Ganti, G., Rogelj, J., & Gidden, M. J. (2022). An emission pathway classification reflecting the Paris Agreement climate objectives. *Communications Earth & Environment*, *3*, 135. https://doi.org/10.1038/s43247-022-00467-w

Schleussner, C.-F., Rogelj, J., Schaeffer, M., Lissner, T., Licker, R., Fischer, E. M., Knutti, R., Levermann, A., Frieler, K., & Hare, W. (2016). Science and policy characteristics of the Paris Agreement temperature goal. *Nature Climate Change, 6,* 827–835. https://doi.org/10.1038/nclimate3096

SEI, IISD, ODI, Climate Analytics, CICERO, & UNEP. (2019). The Production Gap: The discrepancy between countries' planned fossil fuel production and global production levels consistent with limiting warming to 1.5°C or 2°C. Stockholm Environment Institute, International Institute for Sustainable Development, Overseas Development Institute, Climate Analytics, CICERO Center for International Climate Research, and United Nations Environment Programme. http://productiongap.org/2019report/

SEI, IISD, ODI, E3G, & UNEP. (2020). *The Production Gap: Special Report 2020*. Stockholm Environment Institute, International Institute for Sustainable Development, Overseas Development Institute, E3G, and United Nations Environment Programme. http://productiongap.org/2020report

SEI, IISD, ODI, E3G, & UNEP. (2021). The Production Gap: Governments' planned fossil fuel production remains dangerously out of sync with Paris Agreement limits. Stockholm Environment Institute, International Institute for Sustainable Development, Overseas Development Institute, E3G and United Nations Environment Programme. https://productiongap.org/2021report/

Semieniuk, G., Holden, P. B., Mercure, J.-F., Salas, P., Pollitt, H., Jobson, K., Vercoulen, P., Chewpreecha, U., Edwards, N. R., & Viñuales, J. E. (2022). Stranded fossil-fuel assets translate to major losses for investors in advanced economies. Nature Climate Change, 12, 532-538.

https://doi.org/10.1038/s41558-022-01356-y

Seto, K. C., Davis, S. J., Mitchell, R. B., Stokes, E. C., Unruh, G., & Ürge-Vorsatz, D. (2016). Carbon lock-in: Types, causes, and policy implications. Annual Review of Environment and Resources, 41, 425-452.

https://doi.org/10.1146/annurev-environ-110615-085934

Smith, S., Geden, O., Nemet, G. F., Gidden, M., Lamb, W. F., Powis, C., Bellamy, R., Callaghan, M., Cowie, A., Cox, E., Fuss, S., Gasser, T., Grassi, G., Greene, J., Lueck, S., Mohan, A., Müller-Hansen, F., Peters, G., Pratama, Y., ... Minx, J. C. (2023). State of Carbon Dioxide Removal—1st Edition. https://osf.io/w3b4z/

Soergel, B., Kriegler, E., Weindl, I., Rauner, S., Dirnaichner, A., Ruhe, C., Hofmann, M., Bauer, N., Bertram, C., Bodirsky, B. L., Leimbach, M., Leininger, J., Levesque, A., Luderer, G., Pehl, M., Wingens, C., Baumstark, L., Beier, F., Dietrich, J. P., ... Popp, A. (2021). A sustainable development pathway for climate action within the UN 2030 Agenda. Nature Climate Change, 11, 656-664. https://doi.org/10.1038/s41558-021-01098-3

Stern, N., Stiglitz, J., & Taylor, C. (2022). The economics of immense risk, urgent action and radical change: Towards new approaches to the economics of climate change. Journal of Economic Methodology, 29(3), 181-216.

https://doi.org/10.1080/1350178X.2022.2040740

Stoddard, I., Anderson, K., Capstick, S., Carton, W., Depledge, J., Facer, K., Gough, C., Hache, F., Hoolohan, C., Hultman, M., Hällström, N., Kartha, S., Klinsky, S., Kuchler, M., Lövbrand, E., Nasiritousi, N., Newell, P., Peters, G. P., Sokona, Y., ... Williams, M. (2021). Three Decades of Climate Mitigation: Why Haven't We Bent the Global Emissions Curve? Annual Review of Environment and Resources, 46(1), 653-689.

https://doi.org/10.1146/annurev-environ-012220-011104

Temper, L., Demaria, F., Scheidel, A., Del Bene, D., & Martinez-Alier, J. (2018). The Global Environmental Justice Atlas (EJAtlas): Ecological distribution conflicts as forces for sustainability. Sustainability Science, 13, 573-584. https://doi.org/10.1007/s11625-018-0563-4

Tong, D., Zhang, Q., Zheng, Y., Caldeira, K., Shearer, C., Hong, C., Qin, Y., & Davis, S. J. (2019). Committed emissions from existing energy infrastructure jeopardize 1.5 °C climate target. Nature, 572, 373-377. https://doi.org/10.1038/s41586-019-1364-3

Trout, K., Muttitt, G., Lafleur, D., Van de Graaf, T., Mendelevitch, R., Mei, L., & Meinshausen, M. (2022). Existing fossil fuel extraction would warm the world beyond 1.5 °C. Environmental Research Letters, 17(6), 064010.

https://doi.org/10.1088/1748-9326/ac6228

UNEP. (2022). Emissions Gap Report 2022. United Nations Environment Programme.

http://www.unep.org/resources/emissions-gap-report-2022

UNEP & CCAC. (2021). Global methane assessment: Benefits and costs of mitigating methane emissions. United Nations Environment Programme & Climate and Clean Air Coalition. https://www.unep.org/resources/report/global-methane-assessment-benefits-and-costs-mitigating-methane-emissions

UNFCCC. (2021). Glasgow Climate Pact. https://unfccc.int/documents/310475

UNFCCC. (2022). Sharm el-Sheikh Implementation Plan. https://unfccc.int/sites/default/files/resource/cop27_auv_2_ cover%20decision.pdf?download

United Nations. (1992). United Nations Framework Convention on Climate Change.

https://unfccc.int/resource/docs/convkp/conveng.pdf

van Beek, L., Hajer, M., Pelzer, P., van Vuuren, D., & Cassen, C. (2020). Anticipating futures through models: The rise of Integrated Assessment Modelling in the climate science-policy interface since 1970. Global Environmental Change, 65, 102191. https://doi.org/10.1016/j.gloenvcha.2020.102191

Vohra, K., Vodonos, A., Schwartz, J., Marais, E. A., Sulprizio, M. P., & Mickley, L. J. (2021). Global mortality from outdoor fine particle pollution generated by fossil fuel combustion: Results from GEOS-Chem. Environmental Research, 195, 110754. https://doi.org/10.1016/j.envres.2021.110754

Wang, N., Akimoto, K., & Nemet, G. F. (2021). What went wrong? Learning from three decades of carbon capture, utilization and sequestration (CCUS) pilot and demonstration projects. Energy Policy, 158, 112546. https://doi.org/10.1016/j.enpol.2021.112546

Way, R., Ives, M. C., Mealy, P., & Farmer, J. D. (2022). Empirically grounded technology forecasts and the energy transition. Joule, 6(9), 2057-2082. https://doi.org/10.1016/j.joule.2022.08.009

Wilson, C., Guivarch, C., Kriegler, E., van Ruijven, B., van Vuuren, D. P., Krey, V., Schwanitz, V. J., & Thompson, E. L. (2021). Evaluating process-based integrated assessment models of climate change mitigation. Climatic Change, 166, 3. https://doi.org/10.1007/s10584-021-03099-9

World Bank. (2022). World Bank country classifications by income level: 2022-2023 [dataset]. https://blogs.worldbank.org/opendata/new-world-bankcountry-classifications-income-level-2022-2023

References: Chapter 3

117th Congress. (2022). *H.R. 5376—Inflation Reduction Act of 2022*. United States Congress. https://www.congress.gov/bill/117th-congress/house-bill/5376

118th Congress. (2023). H.R. 3746—Fiscal Responsibility Act of 2023. United States Congress.

http://www.congress.gov/bill/118th-congress/house-bill/3746

Achakulwisut, P., Erickson, P., & Koplow, D. (2021). Effect of subsidies and regulatory exemptions on 2020–2030 oil and gas production and profits in the United States. *Environmental Research Letters*, *16*(8), 084023.

https://doi.org/10.1088/1748-9326/ac0a10

ACIPET. (2016). Éxito exploratorio en Colombia. Asociación Colombiana de Ingenieros de Petróleos.

https://acipet.com/nuevobem/model/archs/2016/EXITO%20 EXPLORATORIO%20EN%20COLOMBIA%20FINAL.pdf

ADB. (2022a). *African Economic Outlook 2022*. African Development Bank. https://www.afdb.org/en/documents/african-economic-outlook-2022

ADB. (2022b, November 14). ADB and Indonesia Partners Sign Landmark MOU on Early Retirement Plan for First Coal Power Plant Under Energy Transition Mechanism. *Asian* Development Bank.

https://www.adb.org/news/adb-and-indonesia-partners-sign-landmark-mou-early-retirement-plan-first-coal-power-plant

Addeh, E. (2023, May 11). Apprehension as Nigeria's Oil Production Hits Seven-month Low. *This Day Live*.

https://www.thisdaylive.com/index.php/2023/05/11/apprehension-as-nigerias-oil-production-hits-seven-month-low/

Addeh, E., & Uzoho, P. (2023, April 21). NUPRC: Nigeria's oil reserves fell by 0.22%, gas pool rose 0.10% in 2022. *This Day Live*. https://www.thisdaylive.com/index.php/2023/04/21/nuprc-nigerias-oil-reserves-fell-by-0-22-gas-pool-rose-0-10-in-2022/

Adler, B. (2022, November 17). In a first, U.S. signals support for U.N. agreement to phase down use of fossil fuels. *Yahoo News*. https://news.yahoo.com/in-a-first-us-signals-support-for-un-agreement-to-phase-down-use-of-fossil-fuels-000125333.html

ADNOC. (2022, November 28). *UAE President Chairs ADNOC Board of Directors Meeting.*

https://adnocgas.ae/en/news-and-media/press-releases/2023/uae-president-chairs-adnoc-board-of-directors-meeting

ADNOC. (2023a). Advancing Towards Net Zero. Abu Dhabi National Oil Company. https://www.adnoc.ae/-/media/Adnoc-v2/Sub-Brands/Sustainability-and-Energy-Transition/Files/Advancing-TowardsNetZero---Delivering-Progress--JULY2023.ashx

ADNOC. (2023b). *Role of Natural Gas*. https://www.adnoc.ae/en/sustainability-and-energy-transition/energy-transition/role-of-natural-gas

Aklin, M., & Urpelainen, J. (2022, August 2). Enable a just transition for American fossil fuel workers through federal action. *The Brookings Institution*.

https://www.brookings.edu/research/enable-a-just-transition-for-american-fossil-fuel-workers-through-federal-action/

Akpan, U. (2023, April 10). Nigeria's oil production drops 2% to 1.517million bpd. *Vanguard News*.

https://www.vanguardngr.com/2023/04/nigerias-oil-production-drops-2-to-1-517million-bpd/

Al Jazeera. (2022, November 29). QatarEnergy, ConocoPhillips sign LNG deal for Germany.

https://www.aljazeera.com/news/2022/11/29/qatarenergy-conocophillips-sign-Ing-deal-for-germany

Al Jazeera. (2023, June 20). *Qatar secures second major LNG supply deal with China*. https://www.aljazeera.com/news/2023/6/20/qatar-secures-second-major-lng-supply-deal-with-china

Al-Abdullah, Y. M., Shehabi, M., & Sreekanth, K. J. (2020). 2020 Kuwait Energy Outlook: Current Policies and Necessity of Reform. Kuwait Institute for Scientific Research. https://www.kisr.edu.kw/media/filer_public/52/a7/52a7faac-837d-44dd-8f05-d78f6e6b2335/keo_2020_web_version_new.pdf

Alifirova, E. (2021, May 17). The Government of the Russian Federation approved the general scheme for the development of the gas and oil industries until 2035. *Neftegaz.Ru*. https://neftegaz.ru/news/gosreg/680394-pravitelstvo-rf-utverdilo-genskhemy-razvitiya-gazovoy-i-neftyanoy-otrasley-do-2035-g/

Almheiri, M. bint M. S. H. (2023, February 17). *Power shifts: Geo-politics of the green transition* [Munich Security Conference]. https://securityconference.org/en/msc-2023/agenda/event/power-shifts-geopolitics-of-the-green-transition/

Al-Sarihi, A., & Mason, M. (2020). Challenges and opportunities for climate policy integration in oil-producing countries: The case of the UAE and Oman. *Climate Policy*, *20*(10), 1226–1241. https://doi.org/10.1080/14693062.2020.1781036

ANP. (n.d.-a). Painel Dinâmico: Consulta das Previsões de Atividade, Investimento e Produção na Fase de Produção. Agência Nacional do Petróleo, Gás Natural e Biocombustíveis. Retrieved June 18, 2023, from https://www.gov.br/anp/pt-br/centrais-de-conteudo/paineis-dinamicos-da-anp/paineis-dinamicos-sobre-exploracao-e-producao-de-petroleo-e-gas/paineis-dinamicos-de-producao-de-petroleo-e-gas-natural

ANP. (n.d.-b). *Produção de petróleo e gás natural nacional*. Agência Nacional do Petróleo, Gás Natural e Biocombustíveis. Retrieved June 18, 2023, from https://www.gov.br/anp/pt-br/centrais-de-conteudo/dados-abertos/producao-de-petroleo-e-gas-natural-nacional

APRA. (2021, April 22). APRA releases guidance on managing the financial risks of climate change. Australian Prudential Regulation Authority. https://www.apra.gov.au/news-and-publications/apra-releases-guidance-on-managing-financial-risksof-climate-change

Aramco. (2021a). Base prospectus. https://www.rns-pdf.londonstockexchange.com/rns/0904B_1-2021-6-7.pdf

Aramco. (2021b). Who we are: Global presence. https://www. aramco.com/en/who-we-are/overview/global-presence

Aramco. (2021c, October 23). Aramco expands climate goals, stating ambition to reach operational net-zero emissions by 2050. https://www.aramco.com/en/news-media/news/2021/ambition-to-reach-operational-net-zero-emissions-by-2050

Aramco. (2023a). Annual report 2022. https://www.aramco.com/-/media/publications/corporatereports/saudi-aramco-ara-2022-english.pdf?la=en&hash=6BC-0409B50ECFF4A4C743307DF2FF7BDBCEC8B43

Aramco. (2023b, March 12). Aramco announces record full-year 2022 results. https://www.aramco.com/en/news-media/ news/2023/aramco-announces-full-year-2022-results

Aramco Ventures. (2022). Sustainability Fund. https://aramcoventures.com/programs-fund/sustainability-fund/

ARTC. (2022). Hunter Valley [Map]. Australian Rail Track Corporation. https://www.artc.com.au/customers/maps/system/ hunter-valley/

Atlantic Council. (2023, January 14). Why accessible and affordable gas plays a role in helping countries reach climate goals and expand renewable energy [Global Energy Forum]. https://www.atlanticcouncil.org/news/transcripts/whyaccessible-and-affordable-gas-plays-a-role-in-helpingcountries-reach-cop-goals-and-expand-renewable-energy/

Australian Taxation Office. (2021, June 1). Fuel tax credits— Business. Australian Government; Australian Taxation Office. https://www.ato.gov.au/Business/Fuel-schemes/Fuel-taxcredits---business/

Barboza Mariano, J., Hernández, M., Szklo, A., Santos, T., & Cunha, B. S. L. (2023). Addendum OGEL 5 (2022)—Brazilian Policies and Regulations in the Offshore Energy Generation Chain: Implications for Short and Mid-Term Investments. Oil, Gas & Energy Law, 5(2022). https://www.ogel.org/journal-advance-publication-article.asp?key=748

Barboza Mariano, J., Szklo, A., & Draeger, R. (2022). Permanent Offering: A New Way of Accessing Brazilian Petroleum Resources. Oil, Gas & Energy Law, 3(2022). https://www.ogel.org/article.asp?key=4029

BBC News. (2023, April 12). Whitehaven coal mine legal challenge rejected. https://www.bbc.com/news/uk-englandcumbria-65253462

Bello, A., Lyro, B., Paiva, G., Gonzalez, G., Araújo, G., Lima, H., Sampaio, L., Guimarães, P., Guedes, R., Rafaela, T., & Telles, Y. (2023). Neutralidade de carbono até 2050: Cenários para uma transição eficiente no Brasil (IDB-CEBRI-EPE Energy Transition Program). Centro Brasileiro de Relações Internacionais. https://cebri.org/media/documentos/arquivos/ PTE_RelatorioFinal_PT_Digital_645a72bc36da1.pdf

BGR. (2022). Deutschland Rohstoffsituation 2021. Bundesanstalt für Geowissenschaften und Rohstoffe. https://www.bgr.bund.de/DE/Themen/Min_rohstoffe/ Downloads/rohsit-2021.pdf?__blob=publicationFile&v=4

Birol, F., & Kant, A. (2022, January 10). India's clean energy transition is rapidly underway, benefiting the entire world. IEA Commentary. https://www.iea.org/commentaries/india-s-cleanenergy-transition-is-rapidly-underway-benefiting-the-entire-world

Bloomberg News. (2022). China Signals Coal Reliance to Continue With Three New Mines. https://www.bloomberg.com/news/ articles/2022-02-21/china-signals-coal-reliance-to-continuewith-three-new-mines

BloombergNEF. (2023, January 24). US to See Dramatic Growth in LNG Export Capacity. https://about.bnef.com/blog/us-to-seedramatic-growth-in-Ing-export-capacity/

BMWK. (2020). Nationaler Energie- und Klimaplan (NECP). Bundesministerium für Wirtschaft und Klimaschutz. https://www.bmwk.de/Redaktion/DE/Textsammlungen/ Energie/necp.html

BMWK. (2023a). Coal. Bundesministerium für Wirtschaft und Klimaschutz. https://www.bmwk.de/Redaktion/EN/Artikel/ Energy/coal.html

BMWK. (2023b, July 24). Climate policy sector guidelines for export credit guarantees — BMWK is aligning foreign trade promotion more closely with climate protection. Bundesministerium für Wirtschaft und Klimaschutz. https://www.bmwk.de/ Redaktion/DE/Pressemitteilungen/2023/07/20230724-klimapolitische-sektorleitlinien-fur-exportkreditgarantien.html

BOGA. (n.d.-a). Who We Are. Beyond Oil & Gas Alliance. Retrieved October 14, 2022, from https://beyondoilandgasalliance.com/who-we-are/

BOGA. (n.d.-b). Why BOGA. Beyond Oil & Gas Alliance. https://beyondoilandgasalliance.org/why-boga/

Bowen, C. (2023, March 27). Safeguard mechanism one step closer to parliamentary passage. Department of Climate Change, Energy, the Environment and Water. https://minister. dcceew.gov.au/bowen/media-releases/safeguard-mechanism-one-step-closer-parliamentary-passage

Bowen, C., & McAllister, J. (2022, October 25). Delivering Australia's climate and energy transformation [Joint media release]. Department of Climate Change, Energy, the Environment and Water. https://minister.dcceew.gov.au/mcallister/mediareleases/joint-media-release-delivering-australias-climateand-energy-transformation

Brady, W. J., & Crannell, J. P. (2012). Hydraulic fracturing regulation in the United States: The laissez-faire approach of the federal government and varying state regulations. *Vermont Journal of Environmental Law, 1,* 39–70.

Bridle, R., Muzondo, C., Laan, T., Viswamohanan, A., & Geddes, A. (2022). South Africa's Energy Fiscal Policies: An inventory of subsidies, taxes, and policies impacting the energy transition. International Institute for Sustainable Development. https://www.iisd.org/publications/south-africa-energy-subsidies

Bruce, M. (2019, July 17). The LNG industry is booming. So why are we not getting the royalties? *The New Daily.* https://thenew-daily.com.au/finance/finance-news/2019/07/17/lng-industry-booming-no-royalties/

Buli, N., & Adomaitis, N. (2022, November 3). Norway to postpone oil and gas licensing round. *Reuters*. https://www.reuters. com/business/energy/norway-postpones-oil-gas-licencinground-media-reports-2022-11-29/

Burton, J. (2022, January 13). Coal in 2022: South Africa's Just Energy Transition Partnership. *E3G.* https://www.e3g.org/news/coal-in-2022-south-africa-s-just-energy-transition-partnership/

Burton, J., Baker, L., Marquard, A., & Lehmann-Grube, P. (2022). From MEC to net-zero: The role of the energy sector in the just transition. In N. Xaba & S. Fakir (Eds.), *A Just Transition to a Low Carbon Future in South Africa*. African Books Collective. https://mistra.org.za/mistra-publications/a-just-transition-to-a-low-carbon-future-in-south-africa/

Burton, J., Lott, T., & Rennkamp, B. (2018). Sustaining carbon lock-in: Fossil fuel subsidies in South Africa. In J. Skovgaard & H. van Asselt (Eds.), *The Politics of Fossil Fuel Subsidies and their Reform* (1st ed., pp. 229–245). Cambridge University Press. https://doi.org/10.1017/9781108241946.015

Butler, B. (2021, April 11). Shell expects to pay Australia no resource tax on gas drawn from Gorgon project. *The Guardian*. http://www.theguardian.com/business/2021/apr/12/shell-expects-to-pay-australia-no-resource-tax-on-gas-drawn-from-gorgon-project

Calles Almeida, P., Vega Araújo, J., Arond, E., Muñoz Cabré, M., Guerrero, R., Valle Riestra, E., Mariño, H., Fonseca, R., & Tamborrel, A (2023). *Transición energética en Latinoamérica: ¿hacia dónde vamos?* Stockholm Environment Institute. https://doi.org/10.51414/sei2023.002

Calverley, D., & Anderson, K. (2022). Phaseout Pathways for Fossil Fuel Production Within Paris-compliant Carbon Budgets. Tyndall Centre, University of Manchester. https://research.manchester.ac.uk/en/publications/phaseout-pathways-for-fossil-fuel-production-within-paris-complia

Campbell, R. (2020). Fracking and slacking: NT Government subsidies to onshore oil and gas. The Australia Institute. https://australiainstitute.org.au/wp-content/uploads/2020/12/P886-Fracking-and-slacking-NT-government-assistance-to-onshoregas-Web.pdf



Campbell, R., Ogge, M., & Verstegan, P. (2023). New fossil fuel projects in Australia 2023. The Australia Institute. https://australiainstitute.org.au/report/new-fossil-fuel-projects-in-australia-2023/

Canada Energy Regulator. (2023). Canada's Energy Future 2023. Government of Canada. https://www.cer-rec.gc.ca/en/ data-analysis/canada-energy-future/2023/

Caney, S. (2016). Climate change, equity, and stranded assets [Research Backgrounder]. Oxfam America. https://policy-practice.oxfamamerica.org/static/media/files/climate_change_equity_and_stranded_assets_backgrounder.pdf

Carbon Brief. (2022, November 17). Draft COP27 agreement fails to call for 'phase-down' of all fossil fuels. Carbon Brief. https:// www.carbonbrief.org/daily-brief/draft-cop27-agreement-failsto-call-for-phase-down-of-all-fossil-fuels/

CAT. (2022, October 26). Indonesia: Policies & action. Climate Action Tracker. https://climateactiontracker.org/countries/indonesia/policies-action/

CCIA. (2021). Guiding Opinions on High-Quality Development of the Coal Industry during the "14th Five-Year Plan." China Coal Industry Association. http://www.coalchina.org.cn/uploadfile/2021/0603/20210603114439221.pdf

Central Bank of Nigeria. (2023a). Central Bank of Nigeria Economic Report Fourth Quarter 2022. https://www.cbn.gov. ng/Out/2023/RSD/FOURTH%20QUARTER%202022%20ECO-NOMIC%20REPORT.pdf

Central Bank of Nigeria. (2023b). Real Gross Domestic Product [dataset]. https://www.cbn.gov.ng/rates/RealGDP.asp

Central Dispatch Department of the Fuel and Energy Complex. (2021, September 30). General Scheme for the Development of the Oil Industry. https://www.cdu.ru/tek_russia/ issue/2021/7/930/

Chakraborty, S. (2023, February 7). India Energy Week: PM Modi seeks more investments in oil & gas, refineries. Business Standard. https://www.business-standard.com/article/current-affairs/india-energy-week-pm-modi-seeks-more-investments-inoil-gas-refineries-123020600830_1.html

Chetwynd, G. (2023, May 19). Petrobras turns to Tolmasquim for energy transition. Upstream Online. https://www.upstreamonline.com/people/petrobras-turns-to-tolmasquim-for-energy-transition/2-1-1452506

CIL. (2021). About us. Coal India Limited. https://www.coalindia. in/about-us/

Civillini, M. (2023a, June 26). What does "unabated" fossil fuels mean? Climate Home News. https://www.climatechangenews. com/2023/06/26/what-does-unabated-fossil-fuels-mean/

Civillini, M. (2023b, July 27). Germany plans to keep funding new gas projects overseas despite pledge. Climate Home News. https://www.climatechangenews.com/2023/07/27/germanyplans-to-keep-funding-new-gas-projects-overseas-despitepledge/

Climate Analytics. (2021). Why gas is the new coal. https://climateanalytics.org/publications/2021/why-gas-is-the-new-coal/

CNN Indonesia. (2023, February 6). Pengamat persoalkan sumber energi baru dalam RUU EBET. https://www.cnnindonesia. com/ekonomi/20230206165126-85-909566/pengamat-persoalkan-sumber-energi-baru-dalam-ruu-ebet

CNPC. (2021). 2020 Corporate social responsibility report: Sustainable energy supply. China National Petroleum Corporation. https://www.cnpc.com.cn/en/csr2020enhmshn/202105 /031c7f9dff8140e9b403d26db8c9fbb6/files/bfe6a34a1b7f-44d1a11c4b2ddaf7530e.pdf

CNPC. (2022). 2021 Annual Report. China National Petroleum Corporation. https://www.cnpc.com.cn/en/2021enbvfgrme/202208/9f9800629f2b49e1bb7108eed28d1a30/files/1e 36341535874a608d0b17b82df9d429.pdf

CNPC ETRI. (2022). 2060 World and China Energy Outlook (2022) Edition). China National Petroleum Corporation. https://mp.weixin.qq.com/s/u7AJ9FsJVxvCXJ98ZshyHA

Comisión Nacional de Hidrocarburos. (2022). Prospectiva de Producción 2022-2028: Actualización Tercer Trimestre de 2022. https://hidrocarburos.gob.mx/estadisticas/

Commonwealth of Australia. (2023). Budget, 2023-24: Budget Strategy and Outlook, Budget Paper No. 1. https://budget.gov.au/ content/bp1/index.htm

Comrie, S. (2022, January 27). Gwede Mantashe's vision for South Africa's energy future is powered by gas. Daily Maverick. https://www.dailymaverick.co.za/article/2022-01-27-gwedemantashes-vision-for-south-africas-energy-future-is-poweredby-gas/

Congreso de Colombia. (2021a). Ley no. 2099 de 2021. https:// dapre.presidencia.gov.co/normativa/normativa/LEY%20 2099%20DEL%2010%20DE%20JULIO%20DE%202021.pdf

Congreso de Colombia. (2021b). Ley no. 2169 de 2021. https:// acmineria.com.co/sitio/wp-content/uploads/2022/01/Ley-N0002169-de-2021-1.pdf

Congreso de Colombia. (2022). Proyecto de Ley 114 de 2022. https://leyes.senado.gov.co/proyectos/index.php/textos-radicados-senado/p-ley-2022-2024/2674-proyecto-de-ley-114de-2022

Congressional Research Service. (2020). Methane and Other Air Pollution Issues in Natural Gas Systems (R42986). https://fas.org/sgp/crs/misc/R42986.pdf

Connolly, K. (2022, September 1). 5 Lessons from South Africa's Just Transition Journey. World Resources Institute. https://www.wri.org/technical-perspectives/5-lessons-southafricas-just-transition-journey

Creamer, M. (2022, May 5). World Coal Association favours just energy transition to net zero future. Mining Weekly. https:// www.miningweekly.com/article/world-coal-association-favours-just-energy-transition-to-net-zero-future-2022-05-05

Dargin, J. (2022). What's at Stake in the Massive China-Qatar Gas Deal. Carnegie Endowment for International Peace. https:// carnegieendowment.org/2022/12/29/what-s-at-stake-in-massive-china-qatar-gas-deal-pub-88696

DCCEEW. (2022). Australia's emissions projections 2022. Department of Climate Change, Energy, the Environment and Water. https://www.dcceew.gov.au/sites/default/files/documents/ australias-emissions-projections-2022.pdf

DCCEEW. (2023a). Australia's National Greenhouse Accounts (ANGA) (Emissions inventories > National inventory by economic sector > obtain total fossil fuel supply chain emissions by summing sectors B 06, B 07, C 17, and D 27.) [dataset]. Department of Climate Change, Energy, the Environment and Water. https:// greenhouseaccounts.climatechange.gov.au/

DCCEEW. (2023b). Safeguard Mechanism Reforms. Department of Climate Change, Energy, the Environment and Water. https:// www.dcceew.gov.au/sites/default/files/documents/safeguard-mechanism-reforms-factsheet-2023.pdf

Department of Finance Canada. (2021, June 7). Investment Tax Credit for Carbon Capture, Utilization, and Storage. Government of Canada. https://www.canada.ca/en/department-finance/ programs/consultations/2021/investment-tax-credit-carbon-capture-utilization-storage.html

Department of Finance Canada. (2022a, May 11). Update on Trans Mountain Expansion Project [Statements]. Government of Canada. https://www.canada.ca/en/department-finance/ news/2022/05/update-on-trans-mountain-expansion-project.html

Department of Finance Canada. (2022b, August 9). Additional Design Features of the Investment Tax Credit for Carbon Capture, Utilization and Storage: Recovery Mechanism, Climate Risk Disclosure, and Knowledge Sharing [Backgrounders]. Government of Canada. https://www.canada.ca/en/department-finance/ news/2022/08/additional-design-features-of-the-investment-tax-credit-for-carbon-capture-utilization-and-storage-recovery-mechanism-climate-risk-disclosure-and-k.html

Department of Industry, Science and Resources. (2022a). Commonwealth of Australia resources and energy major projects 2022 [Data and analysis]. Office of the Chief Economist. https:// www.industry.gov.au/publications/resources-and-energy-major-projects-2022

Department of Industry, Science and Resources. (2022b). National Reconstruction Fund: Diversifying and transforming Australia's industry and economy. Commonwealth of Australia. https://www.industry.gov.au/news/national-reconstruction-fund-diversifying-and-transforming-australias-industry-and-economy

Department of Industry, Science and Resources. (2023). Commonwealth of Australia resources and energy quarterly: March 2023. Office of the Chief Economist. https://www.industry.gov. au/publications/resources-and-energy-quarterly-march-2023

Department of the Prime Minister and Cabinet. (2023, May 5). A new national Net Zero Authority. Commonwealth of Australia. https://www.pmc.gov.au/news/new-national-net-zero-authority

Depledge, J. (2008). Striving for no: Saudi Arabia in the climate change regime. Global Environmental Politics, 8(4), 9-35. https:// doi.org/10.1162/glep.2008.8.4.9

DFC. (2021). Public Information Summary—Rovuma LNG. US International Development Finance Corporation. https://www.dfc. gov/sites/default/files/media/documents/9000093392.pdf

DFFE. (2022). National GHG inventory report South Africa 2000-2020. Department of Forestry, Fisheries and the Environment. https://www.dffe.gov.za/sites/default/files/reports/8nationalgreenhousegasreport2022.pdf

Di Paola, A., & Ratcliffe, V. (2022, May 17). UAE to more than double LNG export capacity with fujairah plant. Bloomberg. https:// www.bloomberg.com/news/articles/2022-05-17/uae-to-morethan-double-Ing-export-capacity-with-fujairah-plant

Diário Oficial da União. (2021). N. 83, de 10 de dezembro de 2021 Resolução n. 27, de 9 de Dezembro 2021 do Conselho Nacional de Política Energética. Presidência da República. https://www. gov.br/mme/pt-br/assuntos/conselhos-e-comites/cnpe/resolucoes-do-cnpe/resolucoes-2021/Res_CNPE272021.pdf

Diário Oficial da União. (2022). Lei no 14.299, de 5 de janeiro de 2022—DOU - Imprensa Nacional. https://www.gov.br/casacivil/ pt-br/assuntos/colegiados/conselho-do-programa-de-transicao-energetica-justa/decreto-11124_2022-conselho-do-tej.pdf

Disavino, S. (2021, December 21). U.S. to be world's biggest LNG exporter in 2022. Reuters. https://www.reuters.com/business/ energy/us-be-worlds-biggest-lng-exporter-2022-2021-12-21/

DMRE. (2021). South African gas master plan: Basecase report (v01) (Gas Master Plan 2022: Stakeholder Consultation). Department of Mineral Resources and Energy. https://www.energy.gov. za/files/media/explained/Gas_Master_Plan_Basecase_Report.pdf

DNP. (2023). Colombia, potencia mundial de la vida: Bases del plan nacional de desarrollo 2022-2026. Departamento Nacional de Planeación. https://colaboracion.dnp.gov.co/CDT/portalD-NP/PND-2023/2023-02-23-bases-plan-nacional-de-desarrolloweb.pdf

Draeger, R., Cunha, B. S. L., Müller-Casseres, E., Rochedo, P. R. R., Szklo, A., & Schaeffer, R. (2022). Stranded crude oil resources and just transition: Why do crude oil quality, climate ambitions and land-use emissions matter. *Energy, 255*, 124451. https://doi.org/10.1016/j.energy.2022.124451

Dyatel, T. (2023, April 24). Taxes evaporate from ammonia. Kommersant. https://www.kommersant.ru/doc/5952375

E3G. (2022). Fossil fuel exclusion policies. https://www.e3g.org/bank-metrics-2/fossil-fuel-exclusion-policies-kfw/

ECCC. (2021). Canada's Enhanced Nationally Determined Contribution. Environment and Climate Change Canada. https://www.canada.ca/en/environment-climate-change/news/2021/04/canadas-enhanced-nationally-determined-contribution.html

ECCC. (2022). Reducing methane emissions from Canada's oil and gas sector: discussion paper. Environment and Climate Change Canada. https://www.canada.ca/en/environment-climate-change/services/canadian-environmental-protection-act-registry/consultation-reducing-methane-emissions-oil-gas-sector.html

ECCC. (2023a). Government of Canada delivers on key climate commitment to phase out inefficient fossil fuel subsidies. Environment and Climate Change Canada. https://www.canada.ca/en/environment-climate-change/news/2023/07/government-of-canada-delivers-on-key-climate-commitment-to-phase-out-inefficient-fossil-fuel-subsidies.html

ECCC. (2023b). Speech for the Honourable Steven Guilbeault, Minister of Environment and Climate Change, Appearance at the Indian Institute of Technology Madras. Environment and Climate Change Canada. https://www.canada.ca/en/environment-climate-change/news/2023/07/speech-for-the-honourable-steven-guilbeault-minister-of-environment-and-climate-change-appearance-at-the-indian-institute-of-technology-madras.html

Echeverria, J. (2022, November 7). Cop27: Colombia calls for political solutions. *Argus*. https://www.argusmedia.com/en/news/2388656-cop-27-colombia-calls-for-political-solutions

Ecopetrol. (2022a). *Composición accionaria* [dataset]. https://www.ecopetrol.com.co/wps/portal/Home/es/Inversionistas/informacion/Composicionaccionaria

Ecopetrol. (2022b). *Estrategia 2040*. https://files.ecopetrol.com. co/web/esp/cargas/web/noticias/VCM/estrategia-2040.pdf

Ecopetrol. (2022c, December 9). El grupo ecopetrol invertirá entre cop 25.3 y cop 29.8 billones en 2023 para acelerar la senda de transición y soberanía energética. *Ecopetrol.* https://www.ecopetrol.com.co/wps/portal/Home/es/noticias/detalle/inversion-ge-2023-transicion-energetica#:~:text=Ecopetrol%20 S.A.%20(BVC%3A%20ECOPETROL%3B,29.8%20billones%20 para%20el%202023.

Ecopetrol. (2023, February 9). *Mitigación de gases efecto invernadero*. https://www.ecopetrol.com.co/wps/portal/Home/es/ResponsabilidadEtiqueta/Medio%20ambiente/cambio-climatico-et



EDC. (2018). 2018 Individual Transaction Information. Export Development Canada. https://www.edc.ca/content/dam/edc/en/corporate/disclosure/reporting/2018-individual-transactions.pdf

EDC. (2019). 2019 Individual Transaction Information. Export Development Canada. https://www.edc.ca/content/dam/edc/en/corporate/disclosure/reporting/2019-individual-transactions.pdf

EDC. (2020). 2020 Individual Transaction Information. Export Development Canada. https://www.edc.ca/content/dam/edc/en/corporate/disclosure/reporting/2020-individual-transactions.pdf

EDC. (2021). 2021 Individual Transaction Information. Export Development Canada. https://www.edc.ca/content/dam/edc/en/corporate/disclosure/reporting/2021-individual-transactions.pdf

Edovina, T. (2022, February 4). "We need to support not only current exports, but also future ones." *Kommersant.* https://www.kommersant.ru/doc/5195437

EIA. (2023a). Country analysis brief: Kuwait. U.S. Energy Information Administration. https://www.eia.gov/international/content/analysis/countries_long/Kuwait/kuwait.pdf

EIA. (2023b). Country analysis brief: Qatar. U.S. Energy Information Administration. https://www.eia.gov/international/content/analysis/countries_long/Qatar/qatar.pdf

EIA. (2023c). *Mexico*. U.S. Energy Information Administration. https://www.eia.gov/international/analysis/country/mex

EITI. (2020). *Colombia*. Extractive Industries Transparency Initiative. https://eiti.org/countries/colombia

Elumoye, D., Addeh, E., & Uzoho, P. (2023, February). Steady progress as Nigeria's oil production exceeds 1.6 million barrels per day, says Kyari. *This Day Live.* https://www.thisdaylive.com/index.php/2023/02/22/steady-progress-as-nigerias-oil-production-exceeds-1-6-million-barrels-per-day-says-kyari/

Enerdata. (2022, October 5). *Germany's RWE brings forward its coal phase-out plan from 2038 to 2030.* https://www.enerdata.net/publications/daily-energy-news/germanys-rwe-brings-forward-its-coal-phase-out-plan-2038-2030.html

Environmental and Energy Law Program. (2022). *Environmental Justice (EJ) Provisions of the 2022 Inflation Reduction Act.* Harvard University. http://eelp.law.harvard.edu/wp-content/uploads/EELP-IRA-EJ-Provisions-Table.pdf

Environmental Audit Committee. (2023). Accelerating the transition from fossil fuels and securing energy supplies: Government and regulator response to the committee's fourth report (Fourth Special Report of Session 2022–23). House of Commons. https://committees.parliament.uk/publications/34534/documents/190069/default/

Equinor. (2022). 2022 Energy transition plan. https://cdn.equinor.com/files/h61q9gi9/global/6a64fb766c58f70ef-37807deca2ee036a3f4096b.pdf?energy-transition-plan-2022-equinor.pdf

Eskom. (2023). *Just Energy Transition (JET)*. https://www.eskom.co.za/about-eskom/just-energy-transition-jet/

ETP. (2022). Nigeria energy transition plan. Nigeria Energy Transition Plan. https://www.energytransition.gov.ng/

European Commission. (2022, December 14). *Political Declaration on establishing the JETP with Viet Nam.* https://ec.europa.eu/commission/presscorner/detail/en/statement_22_7724

European Commission. (2023). The EU and the International Partners Group announced a Just Energy Transition Partnership with Senegal combining climate and development goals. https://ec.europa.eu/commission/presscorner/detail/en/IP_23_3448

European Council. (2023, April 25). "Fit for 55": Council adopts key pieces of legislation delivering on 2030 climate targets. https://www.consilium.europa.eu/en/press/press-releases/2023/04/25/fit-for-55-council-adopts-key-pieces-of-legislation-delivering-on-2030-climate-targets/

Evans, D. (2022, December 6). Zarubezhneft eyes giant East Natuna gas block in Indonesia. *Energy Voice*. https://www.energyvoice.com/oilandgas/asia/466597/zarubezhneft-eyes-giant-east-natuna-gas-block-in-indonesia/

EXIM. (2023a). *Authorizations From 10/01/2006 Thru 12/31/2022* [dataset]. data.exim.gov. https://catalog.data.gov/dataset/authorizations-from-10-01-2006-thru-12-31-2022

EXIM. (2023b). Export-Import Bank of the United States Board Approves Two Deals in Support of Thousands of U.S. Jobs in Transportation, Energy Sectors. *Export-Import Bank of the United States*. https://www.exim.gov/news/export-import-bank-united-states-board-approves-two-deals-support-thousands-jobs-transportation

Ezeugwu, S. (2022, November). Russia-Ukraine war raising europe's interest in Nigeria's coal. *Leadership*. https://leadership.ng/russia-ukraine-war-raising-europes-interest-in-nigerias-coal-adegbite/

Fæhn, T., Hagem, C., Lindholt, L., Mæland, S., & Rosendahl, K. E. (2017). Climate policies in a fossil fuel producing country: Demand versus supply side policies. *The Energy Journal, 38*(1), 77–102. https://doi.org/10.5547/01956574.38.1.tfae

Federal Government of Nigeria. (2018). Flare gas (prevention of waste and pollution) regulations. https://www.nuprc.gov.ng/wp-content/uploads/2020/06/Flare-Gas-Prevention-of-Waste-Pollution-Regulations-2018.pdf

Federal Government of Nigeria. (2021). *Petroleum Industry Act.* http://www.petroleumindustrybill.com/wp-content/uploads/2021/09/Official-Gazette-of-the-Petroleum-Industry-Act-2021.pdf

Federal Government of Nigeria. (2023). Nigeria Agenda 2050. https://nationalplanning.gov.ng/wp-content/uploads/2023/05/ Nigeria-Agenda-2050-Report-Corrected.pdf

Federal Ministry of Environment. (2021). Nigeria's first nationally determined contribution. Federal Government of Nigeria. https:// climatechange.gov.ng/wp-content/uploads/2021/08/NDC_ File-Amended-_11222.pdf

Federative Republic of Brazil. (2021). Lei nº 14.134, de 8 de abril de 2021. https://www.planalto.gov.br/ccivil_03/_ato2019-2022/2021/lei/l14134.htm

Federative Republic of Brazil. (2022). Nationally Determined Contribution. Nationally Determined Contributions Registry. https://unfccc.int/sites/default/files/NDC/2022-06/Updated%20 -%20First%20NDC%20-%20%20FINAL%20-%20PDF.pdf

FFNPT. (2023). Who has called for a Fossil Fuel Non-Proliferation Treaty? The Fossil Fuel Non-Proliferation Treaty. https://fossilfueltreaty.org/endorsements

Fogarty, D. (2023, January 17). Questions over impact on green agenda as oil boss set to lead UN climate talks. The Straits Times. https://www.straitstimes.com/opinion/an-oil-boss-willlead-un-climate-talks-will-he-really-push-the-green-agenda

Forbes. (2023, January 19). Ministra de Minas insiste que el Gobierno Petro no firmará nuevos contratos de exploración de petróleo y gas. Forbes Colombia. https://forbes.co/2023/01/19/ actualidad/ministra-de-minas-insiste-que-el-gobierno-petro-nofirmara-nuevos-contratos-de-exploracion-de-petroleo-y-gas/

Fransen, T., Henderson, C., O'Connor, R., Alayza, N., Caldwell, M., Chakrabarty, S., Dixit, A., Finch, M., Kustar, A., Langer, P., Stolle, F., Walls, G., & Welle, B. (2022). The State of Nationally Determined Contributions: 2022. World Resources Institute. https:// doi.org/10.46830/wrirpt.22.00043

Friends of the Earth. (2023, January 16). Legal challenge filed over Cumbrian coal mine. https://friendsoftheearth.uk/climate/ legal-challenge-filed-over-cumbrian-coal-mine

Frontini, P., & Nogueira, M. (2023, January 27). New Petrobras CEO says to drive energy shift while expanding oil and gas. Reuters. https://www.reuters.com/business/energy/newpetrobras-ceo-says-drive-energy-shift-while-expanding-oilgas-2023-01-27/

FUP. (2021). Carta dos petroleiros ao presidente Lula. Federação Única dos Petroleiros. https://fup.org.br/wp-content/ uploads/2022/03/Carta-ao-Lula-peb.pdf

G20. (2009). G20 Leaders Statement: The Pittsburgh Summit. Group of Twenty. http://www.g20.utoronto.ca/2009/2009communique0925.html

G20. (2022). G20 Bali leaders' declaration. Group of Twenty. https://www.g20.org/content/dam/gtwenty/gtwenty_new/ about g20/previous-summit-documents/2022-bali/G20%20 Bali%20Leaders%27%20Declaration,%2015-16%20November%202022.pdf

G20 Peer-review Team. (2016). China's efforts to phase out and rationalise its inefficient fossil-fuel subsidies: A report on the G20 peer review of inefficient fossil-fuel subsidies that encourage wasteful consumption in China. Report prepared by members of the peer-review team: Germany, Indonesia, the United States, the IMF, and the OECD (Chair of the peer review). https://www. oecd.org/fossil-fuels/publication/G20%20China%20Peer%20 Review_G20_FFS_Review_final_of_20160902.pdf

Galeana, E. (2023, March 21). Mexico will accomplish oil sovereignty in 2024: Amlo. Mexico Business News. https://mexicobusiness.news/energy/news/mexico-will-accomplish-oil-sovereignty-2024-amlo

Gaventa, J. (2021). The failure of "gas for development" – Mozambique case study. E3G. https://www.e3g.org/publications/thefailure-of-gas-for-development-mozambique-case-study/

GCO. (2008). Qatar National Vision 2030. Government Communications Office, State of Qatar. https://www.gco.gov.qa/ wp-content/uploads/2016/09/GCO-QNV-English.pdf

GECF. (2021, March 30). GECF member Nigeria heralds 'decade of gas' to transform its future. Gas Exporting Countries Forum. https://www.gecf.org/events/gecf-member-nigeria-heralds-%E2%80%98decade-of-gas%E2%80%99-to-transform-itsfuture

Geuskens, I., & Butijn, H. (2022). Locked out of a Just Transition: Fossil Fuel Financing in Africa. Bank Track et al. https://www. banktrack.org/news/at_least_132_billion_in_finance_for_fossil_fuels_is_locking_africa_out_of_a_just_transition_shows_ new_report

Gibson, J. (2022, December 28). Business case for Middle Arm Sustainable Development Precinct triggers climate concerns from critics. ABC News. https://www.abc.net.au/news/2022-12-29/nt-middle-arm-sustainable-development-precinct-climate-concerns/101809178

Global Development Policy Center. (2022). China's global energy finance database [dataset]. Boston University Global Development Policy Center. https://www.bu.edu/cgef/#/intro

Global Energy Monitor. (2023). Global Coal Mine Tracker (April 2023 release) [dataset]. https://globalenergymonitor.org/projects/global-coal-mine-tracker/

Global Methane Pledge. (n.d.). Fast action on methane to keep a 1.5°C future within reach. Retrieved June 19, 2023, from https://www.globalmethanepledge.org/

Glover, F. (2021, September 2). Mubadala Petroleum finalises \$1bn deal for 22% stake in Israel's Tamar gas field. The National. https://www.thenationalnews.com/business/2021/09/02/ mubadala-petroleum-finalises-1bn-deal-for-22-stake-in-israelstamar-gas-field/

Gnana, J. (2022, August 2). Kuwait nears maximum oil production, with politics, technical challenges stunting growth. S&P Global. https://www.spglobal.com/commodityinsights/en/ market-insights/latest-news/oil/080222-kuwait-nears-maximum-oil-production-with-politics-technical-challenges-stunting-growth

Goldman, G., Bailin, D., Rogerson, P., Agatstein, J., Imm, J., & Phartiyal, P. (2013). Toward an Evidence-Based Fracking Debate: Science, Democracy, and Community Right to Know in Unconventional Oil and Gas Development. The Center for Science and Democracy, Union of Concerned Scientists. https://www.ucsusa. org/sites/default/files/2019-09/fracking-report-full_0.pdf

Gordon, D., Reuland, F., Jacob, D. J., Worden, J. R., Shindell, D. T., & Dyson, M. (2023). Evaluating net life-cycle greenhouse gas emissions intensities from gas and coal at varying methane leakage rates. Environmental Research Letters, 18(8). https://doi. org/10.1088/1748-9326/ace3db

Government of Canada. (2021, February 25). Canadian Net-Zero Emissions Accountability Act. https://www.canada.ca/en/ services/environment/weather/climatechange/climate-plan/ net-zero-emissions-2050/canadian-net-zero-emissions-accountability-act.html

Government of Canada. (2022a). Chapter 3: Clean Air and a Strong Economy (Budget 2022). https://www.budget.canada. ca/2022/report-rapport/chap3-en.html

Government of Canada. (2022b). Draft guidance for best-in-class GHG emissions performance by oil and gas projects. https:// www.canada.ca/en/services/environment/weather/climatechange/climate-plan/oil-gas-emissions-cap/best-class-draftguidance.html

Government of Canada. (2022c, March 29). 2030 Emissions Reduction Plan: Clean Air, Strong Economy. https://www.canada. ca/en/services/environment/weather/climatechange/climate-plan/climate-plan-overview/emissions-reduction-2030. html

Government of Canada. (2022d, July 18). Oil and gas emissions cap. https://www.canada.ca/en/services/environment/weather/climatechange/climate-plan/oil-gas-emissions-cap.html

Government of Canada. (2023a). Sustainable Jobs Plan. https:// www.canada.ca/en/services/jobs/training/initiatives/sustainable-jobs/plan.html

Government of Canada. (2023b). Government Bill (House of Commons) C-50 (44-1)—Canadian Sustainable Jobs Act. https:// www.parl.ca/DocumentViewer/en/44-1/bill/C-50/first-reading

Government of China. (2021). China's Achievements, New Goals and New Measures for Nationally Determined Contributions. Nationally Determined Contributions Registry. https://unfccc. int/sites/default/files/NDC/2022-06/China%E2%80%99s%20 Achievements%2C%20New%20Goals%20and%20New%20 Measures%20for%20Nationally%20Determined%20Contributions.pdf

Government of Colombia. (2020). Actualización de la contribución determinada a nivel nacional de Colombia (NDC). https:// unfccc.int/sites/default/files/NDC/2022-06/NDC%20actualizada%20de%20Colombia.pdf

Government of Germany. (2017, February 13). No fracking in Germany. https://www.bundesregierung.de/breg-en/issues/ sustainability/no-fracking-in-germany-391340

Government of Germany. (2020). Coal Phase-out Act. http:// www.bgbl.de/xaver/bgbl/start.xav?startbk=Bundesanzeiger_ BGBl&jumpTo=bgbl120s1818.pdf

Government of Germany. (2021). Koalitionsvertrag zwischen SPD, Bündnis 90/Die Grünen und FDP. https://www.bundesregierung.de/breg-de/aktuelles/koalitionsvertrag-2021-1990800

Government of Germany. (2022a). Update to the long-term strategy for climate action of the Federal Republic of Germany. Nationally Determined Contributions Registry. https://unfccc. int/sites/default/files/resource/Anlage%202_Update%20 to%20the%20long-term%20strategy%20for%20climate%20 action%20of%20the%20Federal%20Republic%20of%20Germany_02Nov2022_0.pdf

Government of Germany. (2022b). Ersatzkraftwerkebereithaltungsgesetz. https://www.bundesnetzagentur.de/DE/Fachthemen/ElektrizitaetundGas/Kohleausstieg/EKBG/start.html

Government of Germany. (2023). What is the German government doing for the climate? https://www.bundesregierung. de/breg-en/issues/climate-action/government-climate-policy-1779414

Government of India. (2022). India's Updated First Nationally Determined Contribution Under Paris Agreement. Nationally Determined Contributions Registry. https://unfccc.int/sites/ default/files/NDC/2022-08/India%20Updated%20First%20 Nationally%20Determined%20Contrib.pdf

Government of Indonesia. (2021). Indonesia long-term strategy for low carbon and climate resilience 2050. https://unfccc.int/ sites/default/files/resource/Indonesia_LTS-LCCR_2021.pdf

Government of Indonesia. (2022). Enhanced Nationally Determined Contribution: Republic of Indonesia. Nationally Determined Contributions Registry. https://unfccc.int/sites/default/files/NDC/ 2022-09/23.09.2022_Enhanced%20NDC%20Indonesia.pdf

Government of Nigeria. (2021). Climate Change Act. https:// www.ilo.org/dyn/natlex/docs/ELECTRONIC/112597/140749/ F962932059/NGA112597.pdf

Government of Norway. (2022). Update of Norway's Nationally Determined Contribution. Nationally Determined Contributions Registry. https://unfccc.int/sites/default/files/NDC/2022-11/ NDC%20Norway_second%20update.pdf

Government of South Africa. (2020). South Africa's low emission development strategy 2050. Republic of South Africa. https://unfccc.int/documents/253724

Government of South Africa. (2021). South Africa updated first NDC September 2021. Nationally Determined Contributions Registry. https://unfccc.int/sites/default/files/NDC/2022-06/ South%20Africa%20updated%20first%20NDC%20September%202021.pdf Government of the Republic of Kazakhstan. (2017). Code on subsoil and subsoil use: 125-IV. https://adilet.zan. kz/eng/docs/K1700000125

Government of the Republic of Kazakhstan. (2018). Standard contracts for subsoil use: Code 233. https://adilet.zan.kz/kaz/ docs/V1800017140

Government of the Republic of Kazakhstan. (2021, November 2). Kazakh Prime-Minister Askar Mamin took part in the UN Climate Change Conference (COP26) in Glasgow, reaffirming the country's commitment to the global climate change agenda. Embassy of the Republic of Kazakhstan to the Republic of Croatia. https://www.gov.kz/memleket/entities/mfa-zagreb/press/ news/details/278599?lang=en#:~:text=In%20December%20 2020%2C%20the%20President,to%2015%20percent%20 by%202030

Government of the Republic of Kazakhstan. (2022). On amendments to the Decree of the Government of the Republic of Kazakhstan dated June 28, 2014 No. 724 "On approval of the Concept for the development of the fuel and energy complex of the Republic of Kazakhstan until 2030." https://adilet.zan.kz/rus/ docs/P2200000931

Government of the Republic of Kazakhstan. (2023a). On approval of the concept for the development of higher education and science in the Republic of Kazakhstan for 2023-2029. https://adilet.zan.kz/kaz/docs/P2300000248

Government of the Republic of Kazakhstan. (2023b). On approval of the strategy for achieving carbon neutrality of the Republic of Kazakhstan until 2060. https://adilet.zan.kz/kaz/ docs/U2300000121

Government of the Russian Federation. (2020a). Development of the Coal Industry in Russia until 2035. http://static.government. ru/media/files/OoKX6PriWgDz4CNNAxwIYZEE6zm6I52S.pdf

Government of the Russian Federation. (2020b). Energy Strategy: Russian Federation for the Period up to 2035. Russian Federation. http://static.government.ru/media/files/w4sigFOi-DjGVDYT4lgsApssm6mZRb7wx.pdf

Government of the Russian Federation. (2022a). Nationally Determined Contribution. Nationally Determined Contributions Registry. https://unfccc.int/sites/default/files/NDC/2022-06/ NDC_RF_eng.pdf

Government of the Russian Federation. (2022b). Strategy of socio-economic development of the Russian Federation with low GHG emissions until 2050. UNFCCC. https://unfccc.int/sites/default/files/resource/Strategy%20of%20Socio-Economic%20 Development%20of%20the%20Russian%20Federation%20 with%20Low%20GHG%20Emissions%20EN.pdf

Government of the Russian Federation. (2022c, October 7). Andrey Belousov took part in the International Coal Forum in Kuzbass. http://government.ru/news/46735/

Government of the Russian Federation. (2022d, November 3). The Government approved the creation of a new special economic zone in the Kemerovo region. Government of the Russian Federation. http://government.ru/news/46964/



Government of the United Arab Emirates. (2022). Updated second nationally determined contribution of the United Arab Emirates: A bridge to greater climate ambition. Nationally Determined Contributions Registry. https://unfccc.int/sites/default/ files/NDC/2022-09/UpdateNDC-EN-2022.pdf

Government of the United Arab Emirates. (2023a). Accelerating Action Towards a Green, Inclusive and Resilient Economy: Third Update of Second Nationally Determined Contribution for the UAE. Nationally Determined Contributions Registry. https://unfccc.int/sites/default/files/NDC/2023-07/Third%20Update%20 of%20Second%20NDC%20for%20the%20UAE_v15.pdf

Government of the United Arab Emirates. (2023b). UAE Centennial 2071. United Arab Emirates' Government Portal. https://u. ae/en/about-the-uae/strategies-initiatives-and-awards/strategies-plans-and-visions/innovation-and-future-shaping/uae-centennial-2071

Graham, E. (2022, May 30). Tax relief for oil and gas is trouble for UK bills and energy transition. E3G. https://www.e3g.org/ news/tax-relief-oil-gas-trouble-uk-household-bills-energy-transition/

Greco, E. (2020). Africa, extractivism and the crisis this time. Review of African Political Economy, 47(166), 511-521. https://doi. org/10.1080/03056244.2020.1859839

Green, F., & Denniss, R. (2018). Cutting with both arms of the scissors: The economic and political case for restrictive supply-side climate policies. Climatic Change, 150, 73-87. https://doi.org/10.1007/s10584-018-2162-x

Grubert, E., & Hastings-Simon, S. (2022). Designing the mid-transition: A review of medium-term challenges for coordinated decarbonization in the United States. WIREs Climate Change, 13(3), e768. https://doi.org/10.1002/wcc.768

Haidar, A. (2022, November 8). President Tokayev announces plans to turn Atyrau region into petrochemical center, addresses environmental issues. The Astana Times.

https://astanatimes.com/2022/11/president-tokayev-announces-plans-to-turn-atyrau-region-into-petrochemical-center-addresses-environmental-issues/

Halim, D., & Omar, Z. (2020). Financing Fairly: Assessing the Sustainability of Investment Policies for Development Finance Institutions in South Africa. Centre for Environmental Rights. https:// cer.org.za/wp-content/uploads/2020/05/Financing-Fairly-Report-and-Assessment-2020.pdf

Hall, M. (2019). Gas Production from the UK Continental Shelf: An Assessment of Resources, Economics and Regulatory Reform (OIES PAPER NG 148). Oxford Institute for Energy Studies. https://doi.org/10.26889/9781784671419

Hamilton, O., Nyberg, D., & Bowden, V. (2023). Elements of power: Material-political entanglements in Australia's fossil fuel hegemony. Environment and Planning E: Nature and Space. https://doi.org/10.1177/25148486231159305

Harrison, K., & Bang, G. (2022). Supply-Side Climate Policies in Major Oil-Producing Countries: Norway's and Canada's Struggles to Align Climate Leadership with Fossil Fuel Extraction. Global Environmental Politics, 22(4), 129-150. https://doi. org/10.1162/glep_a_00682

Helgesen, O. K. (2020, August 5). Equinor defies doubters on Vaca Muerta. Upstream. https://www.upstreamonline.com/ shale/equinor-defies-doubters-on-vaca-muerta/2-1-852867

Hodgson, C., & Kazmin, A. (2023, March 27). Italy's shift away from Russian gas clashes with its climate targets. Financial Times. https://www.ft.com/content/762e9d17-d5ab-41ca-9394d668b30fb072

House of Representatives. (2023). Safeguard Mechanism (Crediting) Amendment Bill 2023. The Parliament of the Commonwealth of Australia. https://parlinfo.aph.gov.au/parlInfo/ download/legislation/bills/r6957_aspassed/toc_pdf/22136b01. pdf;fileType=application%2Fpdf

Hughes, S. (2023, October 14). Corporate governance update: Climate change risk and disclosure [Speech]. Governance Institute of Australia Fellows Roundtable, Australian Securities & Investments Commission. https://asic.gov.au/about-asic/ news-centre/speeches/corporate-governance-update-climate-change-risk-and-disclosure/

IANS. (2022, October 15). India to produce 25 per cent of its oil demand by 2030: Hardeep Puri. ETEnergyworld.Com. https:// energy.economictimes.indiatimes.com/news/oil-and-gas/indiato-produce-25-per-cent-of-its-oil-demand-by-2030-hardeeppuri/94871275

Ibrahim, L., & Hussein, H. (2021, July 10). UAW announces Net Zero by 2050 strategic initiative. Emirates News Agency. https:// www.wam.ae/en/details/1395302978138

ICAT. (2023, April 4). Third ICAT project in Nigeria begins: MRV framework for a just and gender-inclusive transition. *Initiative for* Climate Action Transparency. https://climateactiontransparency. org/third-icat-project-in-nigeria-begins-mrv-framework-for-ajust-and-gender-inclusive-transition/

IEA. (2019). World Energy Outlook 2019. International Energy

https://www.iea.org/reports/world-energy-outlook-2019

IEA. (2021). Net zero by 2050: A roadmap for the global energy sector. International Energy Agency. https://www.iea.org/reports/net-zero-by-2050

IEA. (2022a). Africa Energy Outlook 2022 [World Energy Outlook Special Report]. International Energy Agency. https://www.iea.org/reports/africa-energy-outlook-2022

IEA. (2022b). An Energy Sector Roadmap to Net Zero Emissions in Indonesia. International Energy Agency. https://www.iea.org/reports/an-energy-sector-roadmap-to-net-zero-emissions-in-indonesia

IEA. (2022c). Coal 2022 - Analysis and forecast to 2025. International Energy Agency. https://iea.blob.core.windows.net/assets/91982b4e-26dc-41d5-88b1-4c47ea436882/Coal2022.pdf

IEA. (2022d). Federal Climate Change Act 2021 (IEA/IRENA Renewables Policies Database) [dataset]. https://www.iea.org/ policies/13518-federal-climate-change-act-2021

IEA. (2023a). World energy statistics and balances (2022 edition) [dataset]. International Energy Agency. https://doi.org/10.1787/data-00512-en

IEA. (2023b). World oil statistics (2023 edition) [dataset]. International Energy Agency. https://doi.org/10.1787/data-00474-en

IISD. (2022). Summary of the 56th session of the Intergovernmental Panel on Climate Change and the 14th session of Working Group III: 21 March - 4 April 2022. Earth Negotiations Bulletin. https://enb.iisd.org/sites/default/files/2022-04/enb12795e.pdf

IMF. (2022). Qatar: 2022 Article IV Consultation-Press Release; and Staff Report (22/175). International Monetary Fund. https://www.imf.org/en/Publications/CR/Issues/2022/06/16/ Qatar-2022-Article-IV-Consultation-Press-Release-and-Staff-Report-519679

Impact Assessment Agency of Canada. (2022, April 6). Government Accepts Agency's Recommendation on Bay du Nord Development Project, Subject to the Strongest Environmental GHG Condition Ever. Government of Canada.

https://www.canada.ca/en/impact-assessment-agency/news/ 2022/04/government-accepts-agencys-recommendationon-bay-du-nord-development-project-subject-to-thestrongest-environmental-ghg-condition-ever.html

Impact Assessment Agency of Canada. (2023, March 15). Federal Government Provides Concurring Decision to British Columbia on Cedar LNG. Government of Canada. https://www.canada.ca/en/impact-assessment-agency/ news/2023/03/federal-government-provides-concurringdecision-to-british-columbia-on-cedar-lng.html

INECC. (2020). Contribución determinada a nivel nacional: Actualización 2020. Instituto Nacional de Ecología y Cambio Climático. https://unfccc.int/sites/default/files/NDC/2022-06/ NDC-Esp-30Dic.pdf

INECC. (2022). Contribución determinada a nivel nacional: Actualización 2022. Instituto Nacional de Ecología y Cambio Climático. https://unfccc.int/sites/default/files/NDC/2022-11/ Mexico_NDC_UNFCCC_update2022_FINAL.pdf

Inesc. (2022). Fossil fuels subsidies in Brazil: Know, assess and reform. Institute of Socioeconomic Studies. https://www.inesc. org.br/wp-content/uploads/2022/11/INGLES_ESTUDO-COM-**BUSTIVEIS.pdf**

Infrastructure Australia. (2022). Connection between eastern gas markets and gas suppliers [dataset]. https://www.infrastructureaustralia.gov.au/map/connection-between-eastern-gas-markets-and-gas-suppliers

Interfax. (2022, April 8). Zarubezhneft decided to enter a new asset on the shelf of Vietnam. Interfax. https://www.interfax.ru/business/834004

ITA. (2021, May 20). Qatar - Oil & Gas North Field Expansion (NFE) Project. International Trade Administration. https://www. trade.gov/market-intelligence/qatar-oil-gas-north-field-expansion-nfe-project

ITA. (2022, September 13). Kuwait—Oil and Gas. International Trade Administration. https://www.trade.gov/country-commercial-guides/kuwait-oil-and-gas

Janda, M., Whitson, R., Robinson, K., & Hutchens, G. (2023, May 10). Do the PRRT changes in the budget go far enough to fix a "broken" Petroleum Resource Rent Tax? ABC News. https:// www.abc.net.au/news/2023-05-11/prrt-are-gas-companies-going-to-pay-enough/102328276

Jones, N., Verkuijl, C., Muñoz Cabré, M., & Piggot, G. (2023). Connecting the dots: Mapping references to fossil fuel production in national plans under the UNFCCC for the 2023 Global Stocktake. Stockholm Environment Institute. https://doi.org/10.51414/ sei2023.040

Jordhus-Lier, D., Houeland, C., Holmås, H. E., Szulecki, K., & Østring, P. R. (2022). Petroleum transition pathways in Norway. Oil and Gas Transitions. https://oilandgastransitions.org/ wp-content/uploads/2022/09/Petroleum-Transition-Pathways-in-Norway.pdf

KAZENERGY. (2021). National Energy Report 2021. Kazakhstan Association of Oil&Gas and Energy Sector Organizations. https://kazenergy.com/upload/document/energy-report/NationalReport21_en.pdf

KAZENERGY. (2022, June 9). Replenishment of the mineral resource base through the study of unconventional reservoirs. Kazakhstan Association of Oil&Gas and Energy Sector Organizations. https://kazenergy.com/ru/press-center/news/2768/

KAZENERGY. (2023). The key focus areas of the coordinating council for the development of the oil and gas industry. Kazakhstan Association of Oil&Gas and Energy Sector Organizations. https://www.kazenergy.com/en/operation/coordination/2181/

Kędzierski, M. (2023, April 28). At all costs. Germany shifts to LNG. OSW Centre for Eastern Studies.

https://www.osw.waw.pl/en/publikacje/osw-commentary/ 2023-04-28/all-costs-germany-shifts-to-lng

Kemfert, C., Präger, F., Braunger, I., Hoffart, F. M., & Brauers, H. (2022). The expansion of natural gas infrastructure puts energy transitions at risk. Nature Energy, 7, 582-587. https://doi.org/10.1038/s41560-022-01060-3

King, M. (2023, March 29). Resources Statement to Parliament. https://www.minister.industry.gov.au/ministers/king/speeches/ resources-statement-parliament

Kingdom of Saudi Arabia. (2021). Updated First Nationally Determined Contribution. Nationally Determined Contributions Registry. https://unfccc.int/sites/default/files/ resource/202203111154---KSA%20NDC%202021.pdf

KISR. (2019). 2019 Kuwait Energy Outlook: Sustaining Prosperity Through Strategic Energy Management. Kuwait Institute for Scientific Research.

https://www.kisr.edu.kw/media/filer_public/a7/d7/a7d7ecfa-242e-4c5f-a9bc-f971295b0a41/keo_report_english.pdf

KonKraft. (2022). Status Report 2022: The energy industry of tomorrow on the NCS climate strategy towards 2030 and 2050. https://offshorenorge.no/globalassets/konkraft/eng_klimarapport-ver020822-v2.pdf

Kozlov, D. (2021, April 8). Mining and thoughts: Russia is unlikely to repeat the oil record of 2019. Kommersant. https://www. kommersant.ru/doc/4763122

KPC. (n.d.-a). Our Strategy. Kuwait Petroleum Corporation. Retrieved July 14, 2023, from https://www-dev.kpc.com.kw/Strategy2040

KPC. (n.d.-b). Sustainability. Kuwait Petroleum Corporation. Retrieved September 4, 2023, from https://www-dev.kpc.com. kw/Sustainability

Kramer, K. (2022, December 7). Just Energy Transition Partnerships: An opportunity to leapfrog from coal to clean energy. International Institute for Sustainable Development. https://www. iisd.org/articles/insight/just-energy-transition-partnerships

Krane, J. (2022). Envisioning the Steps Towards a "Net Zero" Saudi Arabia (289; Insights). National University of Singapore and Middle East Institute Singapore. https://mei.nus.edu.sg/ wp-content/uploads/2022/10/Energy_text_merged.pdf

KUFPEC. (2021). Annual report 2021. Kuwait Foreign Petroleum Exploration Company. https://www.kufpec.com/en/publications/annual-reports

Kumar, M. (2023, February 22). Ajay Kumar Rastogi on leading India's first just transition task force. Mongabay. https://india. mongabay.com/2023/02/interview-ajay-kumar-rastogi-onleading-indias-first-just-transition-task-force/

Kusuma, N. (2023, March 2). What is Just Energy Transition Partnerships? Green Network Asia. https://greennetwork.asia/ news/what-is-just-energy-transition-partnerships/

Kuwait News Agency. (2022, July 11). FM: Kuwait committed to reaching carbon neutrality by 2050. https://www.kuna.net.kw/ ArticleDetails.aspx?id=3066905&language=en

Kuzekbay, A. (2021, February 13). The coal industry remains a socially significant industry for the economy—Nikolay Radostovets. Kazinform. https://www.inform.kz/ru/ ugol-naya-promyshlennost-ostaetsya-social-no-znachimoy-otrasl-yu-dlya-ekonomiki-nikolay-radostovec_a3752890 Lahn, B. (2019). Norwegian petroleum policy in a changing climate. CICERO Center for International Climate Research. http:// hdl.handle.net/11250/2607906

Landrin, S. (2023, May 6). India is acting as a hub for Russian oil. Le Monde. https://www.lemonde.fr/en/international/ article/2023/05/06/india-is-acting-as-a-hub-for-russianoil_6025598_4.html

Leke, A., Gaius-Obaseki, P., & Onyekweli, O. (2022, June 8). The future of African oil and gas: Positioning for the energy transition. McKinsey & Company. https://www.mckinsey.com/industries/oil-and-gas/our-insights/the-future-of-african-oil-and-gaspositioning-for-the-energy-transition

Li, K. (2023). Report on the Work of the Government. Xinhua. https://english.news.cn/20230315/3514323d06154e-2592c115e3495e59a1/c.html

Linde, L., Sanchez, F., Mete, G., & Lindberg, A. (2022). North Sea oil and gas transition from a regional and global perspective. Stockholm Environment Institute. https://doi.org/10.51414/ sei2022.012

Mannapbekov, N., & Hampel-Milagrosa, A. (2021, August 21). Kazakhstan: A Future Without Coal? Asian Development Blog. https://blogs.adb.org/blog/kazakhstan-future-without-coal

Mantashe, G. (2022, February 1). Remarks by the Honourable Minister of Mineral Resources and Energy Mr Gwede Mantashe on the occasion of the coal collogiuim. https://www.dmr.gov.za/ news-room/post/1946/remarks-by-the-honourable-ministerof-mineral-resources-and-energy-mr-gwede-mantashe-on-theoccasion-of-the-coal-colloqiuim

MCE. (2021). Act relating to Norway's climate targets (Climate Change Act). Norwegian Ministry of Climate and Environment. https://lovdata.no/dokument/NLE/lov/2017-06-16-60

MCE. (2022, May 30). Tar med arbeidslivet på råd om rettferdig omstilling. Regjeringen. https://www.regjeringen.no/no/aktuelt/ tar-med-arbeidslivet-pa-rad-om-rettferdig-omstilling/id2915888/

MCE. (2023). Foreslår å oppdatere klimamålet i klimaloven. Klima- og miljødepartementet. https://www.regjeringen.no/no/ aktuelt/oppdaterer-klimamalet-i-klimaloven/id2973621/

McGibbon, A., Tucker, B., van der Burg, L., O'Manique, C., Pušić, N., & Rodel, N. (2023). Promise breakers: Assessing the impact of compliance with the Glasgow Statement commitment to end international public finance for fossil fuels. Oil Change International. https://priceofoil.org/2023/03/15/promisebreakers-assessing-the-impact-of-compliance-with-theglasgow-statement-commitment-to-end-international-publicfinance-for-fossil-fuels/

Mei, D., Prasad, S., O'Malia, K., & Behrsin, I. (2023). A Race to the Top: China 2023. Global Energy Monitor. https://globalenergymonitor.org/wp-content/uploads/2023/06/GEM-RTTT-China-2023-report-English.pdf

Melgård, M. (2022, November 28). Norge og EU i klinsj om grønn industriavtale: Krangler om olje og Arktis. Dagens Næringsliv. https://www.dn.no/politikk/norge-og-eu-i-klinsj-om-gronn-industriavtale-krangler-om-olje-og-arktis/2-1-1359942

MEMR. (2021). Road Map Pengembangan dan Pemanfaatan Batubara. Ministry of Energy and Mineral Resources. https://www.esdm.go.id/assets/media/content/ content-buku-road-map-pengembangan-dan-pemanfaatan-batubara.pdf

MEMR. (2022a). Grand Strategy Mineral dan Batubara. Ministry of Energy and Mineral Resources. https://www.esdm.go.id/ assets/media/content/content-buku-grand-strategy-komoditas-minerba.pdf

MEMR. (2022b). Gasifikasi batubara ke dme ditargetkan beroperasi di 2027. Ministry of Energy and Mineral Resources. https:// www.esdm.go.id/id/media-center/arsip-berita/gasifikasi-batubara-ke-dme-ditargetkan-beroperasi-di-2027

Mills, A. (2023, June 1). QatarEnergy and PetroBangla sign 15year LNG supply deal, CEO says. Reuters. https://www.reuters. com/business/energy/qatarenergy-petrobangla-sign-15-year-Ing-supply-deal-ceo-says-2023-06-01/

Minerals Council South Africa. (2021). Facts and Figures 2020 Pocketbook [dataset]. Facts and figures. https://www.mineralscouncil.org.za/industry-news/publications/facts-and-figures

Minerals Council South Africa. (2023). Facts and Figures 2022 Pocketbook [dataset]. Facts and figures. https://www.mineralscouncil.org.za/industry-news/publications/facts-and-figures

Ministry of Coal. (2022a). Demand of coal forecasting / energy matters tracking. Government of India. https://coal.gov.in/en/ major-statistics/coal-demand-projections

Ministry of Coal. (2022b, November 3). Finance Minister Launches Biggest Ever Coal Mine Auction of 141 Mines. *Press* Information Bureau. https://www.pib.gov.in/PressReleasePage. aspx?PRID=1873522

Ministry of Coal. (2023, May 15). Ministry of Coal Organizes "Just Transition Roadmap" Seminar. https://coal.nic.in/sites/ default/files/2023-05/PIB1924239.pdf

Ministry of Ecology and Natural Resources. (2023). Updated Nationally Determined Contribution of the Republic of Kazakhstan to the global response to climate change. Republic of Kazakhstan; Nationally Determined Contributions Registry. https://unfccc. int/sites/default/files/NDC/2023-06/12updated%20NDC%20 KAZ_Gov%20Decree313_19042023_en_cover%20page.pdf

Ministry of Energy. (2020). Concept of development of the fuel and energy complex of the Republic of Kazakhstan until 2030. Republic of Kazakhstan. https://www.gov.kz/memleket/entities/ energo/documents/details/4506

Ministry of Energy. (2023a). Transcript of meetings March 15, 2023. State Duma - Federal Assembly of the Russian Federation. http://transcript.duma.gov.ru/node/6044/

Ministry of Energy. (2023b, February 6). First improved model contract for hydrocarbon production signed in Kazakhstan. Republic of Kazakhstan. https://www.gov.kz/memleket/entities/ energo/press/news/details/500600?lang=ru

Ministry of Energy & Infrastructure. (2023). UAE Energy Strategy 2050. Government of United Arab Emirates. https://u.ae/ en/about-the-uae/strategies-initiatives-and-awards/strategies-plans-and-visions/environment-and-energy/uae-energy-strategy-2050

Ministry of Municipality and Environment. (2021). Nationally determined contribution (NDC). State of Qatar; Nationally Determined Contributions Registry. https://unfccc.int/sites/default/ files/NDC/2022-06/Qatar%20NDC.pdf

MME. (2020a, August 6). Participação especial. Agência Nacional do Petróleo, Gás Natural e Biocombustíveis. https://www. gov.br/anp/pt-br/assuntos/royalties-e-outras-participacoes/ participacao-especial

MME. (2020b, August 6). Royalties. Agência Nacional do Petróleo, Gás Natural e Biocombustíveis. https://www.gov.br/ anp/pt-br/assuntos/royalties-e-outras-participacoes/royalties

MME. (2021a). Hoja de ruta del hidrógeno en Colombia. https:// www.minenergia.gov.co/documents/10192/24309272/Hoja+de+Ruta+del+Hidrogeno+Colombia.pdf

MME. (2021b, October 20). Regulatory changes related to the oil and natural gas sector. Agência Nacional Do Petróleo, Gás Natural e Biocombustíveis. https://www.gov.br/anp/en/roundsanp/about-the-bidding-rounds/regulatory-changes-related-to-the-oil-and-natural-gas-sector

MME. (2023a). Metodología para definir la Hoja de Ruta de la Transición Energética Justa en Colombia. Ministerio de Minas y Energía. https://www.minenergia.gov.co/documents/10143/ MetodologiaHojaRuta-TEJ-2023.pdf

MME. (2023b, March 15). Una transición energética justa y sostenible. Ministerio de Minas y Energía. https://www. minenergia.gov.co/es/sala-de-prensa/noticias-index/una-transici%C3%B3n-energ%C3%A9tica-justa-y-sostenible/

MME. (2023c, March 24). MME desenvolve projeto para elevar investimentos e tornar o Brasil o quarto maior produtor de petróleo do mundo. Ministério de Minas e Energia. https://www.gov.br/mme/pt-br/assuntos/noticias/mmedesenvolve-projeto-para-elevar-investimentos-e-tornar-obrasil-o-quarto-maior-produtor-de-petroleo-do-mundo

MME. (2023d, August 31). Colombia nuevo amigo de la alianza internacional "Más Allá del Petróleo y el Gas-BOGA". Ministerio de Minas y Energía. https://www.minenergia.gov.co/es/sala-de-prensa/noticias-index/colombia-nuevo-amigo-de-la-alianza-internacional-m%C3%A1s-all%C3%A1-del-petr%C3%B3leov-el-gas-boga/

MME & ANH. (2022). Balance de contratos de hidrocarburos y recursos disponibles para la transición energética justa. Ministerio de Minas y Energía. https://minenergia.gov.co/documents/9628/DIAGNOSTICO_GENERAL_DE_CONTRATOS_DE_ HIDROCARBUROS_2022.pdf

MME & EPE. (2020). Plano Nacional de Energia 2050. Ministério de Minas e Energia & Empresa de Pesquisa Energética. https:// www.epe.gov.br/pt/publicacoes-dados-abertos/publicacoes/ Plano-Nacional-de-Energia-2050

MME & EPE. (2023). Plano Decenal de Expansão de Energia 2032. Ministério de Minas e Energia & Empresa de Pesquisa Energética. https://www.epe.gov.br/pt/publicacoes-dados-abertos/publicacoes/plano-decenal-de-expansao-de-energia-2032

MOEFCC. (2022). India's Long-Term Low-Carbon Development Strategy. Ministry of Environment, Forest and Climate Change. https://unfccc.int/documents/623511

Mohamed, M. (2022, October 18). Kuwait Oil Company aims to increase natural gas production to meet local demand. Reuters. https://www.reuters.com/business/energy/kuwait-oil-company-aims-increase-natural-gas-production-meet-local-demand-acting-2022-09-18/

Mohanty, S., & Ratnajyoti, D. (2022, October 21). India unveils more oil blocks in upstream push but challenges ahead. S&P Global. https://www.spglobal.com/commodityinsights/en/ market-insights/latest-news/oil/102122-india-unveils-more-oilblocks-in-upstream-push-but-challenges-ahead

Mohanty, S., Sahu, S., & Dutta, R. (2023, February 6). India says future energy landscape will see growth in oil, gas and renewables. S&P Global. https://www.spglobal.com/commodityinsights/en/market-insights/latest-news/energy-transition/020623-india-says-future-energy-landscape-will-seegrowth-in-oil-gas-and-renewables

Mojjido, P. (2023, February 21). Akk Is 43% Done, with High Ambition for 2023 Commissioning. Africa Oil and Gas Report. https://africaoilgasreport.com/2023/02/gas-monetization/akkis-43-done-with-high-ambition-for-2023-commissioning/

Moloney, A. (2022, August 4). Can President Petro crack Colombia's reliance on oil and coal? | Context. Context. https://www. context.news/nature/can-president-petro-crack-colombias-reliance-on-oil-and-coal

Moloney, A. (2023, March 14). ANALYSIS-Can Colombia's green energy plan succeed without fossil fuel cash? Thomson Reuters Foundation. https://www.reuters.com/article/colombia-oil-renewables-idINL8N34W5WQ

Mooney, A., Chazan, G., Inagaki, K., & Foy, H. (2023, May 11). Germany sets stage for G7 clash with push to endorse gas. Financial Times. https://www.ft.com/content/4ccf9261-a4ea-4331-910d-362ed3d73ea7

Moore, W. G., & Moss, T. (2022, July 14). Europe to Africa: Gas for Me but Not for Thee. Foreign Policy. https://foreignpolicy. com/2022/07/14/europe-africa-energy-crisis-gas-oil-fossil-fuels-development-finance-hypocrisy-climate-summit-world-bank/

Morton, A. (2023, July 4). Australia resists Japan's lobbying for NT gas export project to be given special treatment. The Guardian. https://www.theguardian.com/australia-news/2023/ jul/04/australia-resists-japans-lobbying-for-nt-gas-export-project-to-be-given-special-treatment

MPE. (2023). Prop. 97 S (2022–2023): Utbygging og drift av Yggdrasil-området og Fenris, samt videreutvikling av Valhall, med status for olje- og gassvirksomheten mv. Norwegian Ministry of Petroleum and Energy. https://www.regjeringen.no/no/dokumenter/prop.-97-s-20222023/id2969299/

Mulugetta, Y., Sokona, Y., Trotter, P. A., Fankhauser, S., Omukuti, J., Somavilla Croxatto, L., Steffen, B., Tesfamichael, M., Abraham, E., Adam, J.-P., Agbemabiese, L., Agutu, C., Aklilu, M. P., Alao, O., Batidzirai, B., Bekele, G., Dagnachew, A. G., Davidson, O., Denton, F., ... Yussuff, A. (2022). Africa needs context-relevant evidence to shape its clean energy future. Nature Energy, 7, 1015–1022. https://doi.org/10.1038/s41560-022-01152-0

Munro, D. (2017, April 17). Qatar moves to ensure LNG dominance. Arab Gulf States Institute in Washington. https://agsiw. org/qatar-moves-ensure-lng-dominance/

Muttitt, G., & Kartha, S. (2020). Equity, climate justice and fossil fuel extraction: Principles for a managed phase out. Climate Policy, 20(8), 1024-1042. https://doi.org/10.1080/14693062.20 201763900

Nacke, L., Cherp, A., & Jewell, J. (2022). Phases of fossil fuel decline: Diagnostic framework for policy sequencing and feasible transition pathways in resource dependent regions. Oxford Open Energy, 1, oiac002. https://doi.org/10.1093/ooenergy/oiac002

Nandi, J. (2022, October 29). G7 countries urge India to join Just Energy Transition partnership. Hindustan Times. https://www. hindustantimes.com/india-news/g7-countries-urge-india-tojoin-just-energy-transition-partnership-101666982898901.html

National Bureau of Statistics Kazakhstan. (2023). Dynamics of oil and gas and raw materials sector [dataset]. https://stat.gov.kz/ api/iblock/element/5282/file/kk/

National Bureau of Statistics of China. (2023). Energy Production in December 2022. http://www.stats.gov.cn/english/Press-Release/202301/t20230118_1892302.html#:~:text=ln%20 2022%2C%204.5%20billion%20tons,of%20import%20 was%20slowed%20down.

National Energy Council. (2022). *Indonesia energy outlook 2021*. National Energy Council. https://den.go.id/index.php/publikasi/documentread?doc=Buku_Energi_Outlook_2022_Versi_Bhs_Inggris.pdf

Natural Resources Canada. (2020, September 28). *Trans Mountain Expansion Project*. Government of Canada. https://www.canada.ca/en/campaign/trans-mountain.html

Natural Resources Canada. (2022, December 8). *Guidelines for Canada's International Support for the Clean Energy Transition*. Government of Canada; Natural Resources Canada. https://natural-resources.canada.ca/home/guidelines-for-canadas-international-support-for-the-clean-energy-transition/24797

NDRC & NEA. (2022). Opinions of the National Development and Reform Commission and the National Energy Administration on improving the systems, mechanisms and policy measures for energy green and low-carbon transformation. The State Council of the People's Republic of China. http://www.gov.cn/zhengce/zhengceku/2022-02/11/content_5673015.htm

Ndwaru, J. (2022, October 25). Nigeria elections 2023: Bola Tinubu targets blockchain, taxation and oil. *The Exchange*. https://theexchange.africa/countries/nigeria-elections-2023-tinubu-blockchain-taxation-oil/

NEA. (2022). The job of energy must be in our own hands. National Energy Administration. http://www.nea.gov.cn/2022-01/07/c_1310413762.htm

NEA. (2023). Notice of the National Energy Administration on Printing and Distributing the "Guiding Opinions on Energy Work in 2023." National Energy Administration. http://zfxxgk.nea.gov.cn/2023-04/06/c_1310710616.htm

New Climate Institute & Climate Analytics. (2023). Countdown to COP28: Time for world to focus on oil and gas phase-out, renewables target – not distractions like CCS. https://climateactiontracker.org/publications/countdown-to-COP28/

New Telegraph. (2023, April 18). Nigeria moves to return to coal exploration. *New Telegraph*. https://newtelegraphng.com/nigeria-moves-to-return-to-coal-exploration/

NITI Aayog. (2022). Report of the inter-ministerial committee on just transition from coal. https://www.niti.gov.in/sites/default/files/2023-02/Report_Just-Transition-Committee_compressed.pdf

NMA. (2022). *Coal factsheet*. National Mining Agency of Colombia. https://mineriaencolombia.anm.gov.co/sites/default/files/2022-02/Fact%20Sheet%20Coal%2001%202022.pdf

Norwegian Ministry of Finance. (2019). *Energy stocks in the government pension fund global* [Report to the Storting (white paper)]. https://www.regjeringen.no/en/dokumenter/meld.st.-14-20182019/id2631532/

Norwegian Ministry of Finance. (2021). Long-term perspectives on the Norwegian economy 2021 [Report to the Storting (white paper)]. https://www.regjeringen.no/en/dokumenter/meld.st.-14-20202021/id2834218/

Norwegian Ministry of Finance. (2022). *Prop. 1LS (2022–2023):* For budsjettåret 2023—Skatter, avgifter og toll 2023. regjeringen.no. https://www.regjeringen.no/no/dokumenter/prop.-1-ls-20222023/id2931482/



NPD. (2022). Resource report 2022. Norwegian Petroleum Directorate. https://www.npd.no/globalassets/1-npd/publikasjoner/ rapporter/ressursrapporter/2022/en/resource-report-2022.pdf

NPD & MPE. (2023a, February 20). Norwegian Petroleum: Production forecasts. Norwegian Petroleum. https://www.norskpetroleum.no/en/production-and-exports/production-forecasts/

NPD & MPE. (2023b, May 11). Norwegian Petroleum: The government's revenues. Norwegian Petroleum. https://www.norskpetroleum.no/en/economy/governments-revenues/

NRGI. (2022). National Oil Company Database. Natural Resource Governance Institute. https://www.nationaloilcompanydata.org/

NSTA. (2021). Projections of UK oil and gas production and expenditure—February 2021 [dataset]. Oil & Gas Authority. https://www.ogauthority.co.uk/data-centre/data-downloads-and-publications/production-projections/

NSTA. (2022a). Process for Producing NSTA Production Projections. North Sea Transition Authority.

https://www.nstauthority.co.uk/media/8539/process-for-producing-nsta-production-projections-november-2022.pdf

NSTA. (2022b, October 7). NSTA launches 33rd offshore oil and gas licensing round. North Sea Transition Authority. https://www. nstauthority.co.uk/news-publications/news/2022/nsta-launches-33rd-offshore-oil-and-gas-licensing-round/

NSTA. (2023). NSTA February 2023 oil and gas production projections and latest DESNZ and CCC demand projections [dataset]. North Sea Transition Authority. https://www.nstauthority.co.uk/data-centre/data-downloads-and-publications/ production-projections/

NUPRC. (2022). Guidelines for management of fugitive methane and greenhouse gases emissions in the upstream oil and gas operations in Nigeria. Nigerian Upstream Petroleum Regulatory Commission. https://www.nuprc.gov.ng/wp-content/ uploads/2022/11/METHANE-GUIDELINES-FINAL-NOVEM-BER-10-2022.pdf

Obi, N., Akuirene, A., Bwititi, P., Adjene, J., & Nwose, E. (2021). Community health perspective of gas flaring on communities in Delta region of Nigeria: Narrative review. International Journal of Scientific Reports, 7(3), 180–185. https://doi.org/10.18203/ issn.2454-2156.IntJSciRep20210547

Obrador, A. M. L. (2022, June 7). Discurso del presidente Andrés Manuel López Obrador en el Foro de las Principales Economías sobre Energía y Acción Climática [Speech]. Major Economies Forum on Energy and Climate Action.

http://www.gob.mx/sre/documentos/discurso-del-presidenteandres-manuel-lopez-obrador-en-el-foro-de-las-principaleseconomias-sobre-energia-y-accion-climatica

OCI. (2023). Public Finance for Energy Database [dataset]. https://energyfinance.org

OECD. (2022a). Inventory of Support Measures for Fossil Fuels: Country Notes. https://doi.org/10.1787/d757f504-en

OECD. (2022b, August). Support for fossil fuels almost doubled in 2021, slowing progress toward international climate goals, according to new analysis from OECD and IEA. Organisation for Economic Co-Operation and Development. https://www.oecd. org/environment/support-for-fossil-fuels-almost-doubled-in-2021-slowing-progress-toward-international-climate-goals-according-to-new-analysis-from-oecd-and-iea.htm

OECD. (2023a). OECD inventory of support measures for fossil fuels: Colombia (OECD Environment Statistics) [dataset]. https:// doi.org/https://doi.org/10.1787/b0087584-en

OECD. (2023b). OECD inventory of support measures for fossil fuels: Country notes. Organisation for Economic Co-operation and Development. https://doi.org/10.1787/5a3efe65-en

OECD and IISD. (2023). Fossil Fuel Subsidy Tracker. https://fossilfuelsubsidytracker.org/

Office of the Prime Minister of Canada. (2021a). Deputy Prime Minister and Minister of Finance Mandate Letter. https://pm.gc. ca/en/mandate-letters/2021/12/16/deputy-prime-minister-and-minister-finance-mandate-letter

Office of the Prime Minister of Canada. (2021b, November 1). Prime Minister Trudeau announces enhanced and ambitious climate action to cut pollution at the COP26 summit. https:// pm.gc.ca/en/news/news-releases/2021/11/01/prime-minister-trudeau-announces-enhanced-and-ambitious-climate

Official Information Source of the Prime Minister. (2021, December 22). In the oil industry at the end of 2021, oil production is expected to reach 85.7 million tons—Ministry of Energy. https:// primeminister.kz/en/news/v-neftyanoy-otrasli-po-itogam-2021goda-obem-dobychi-nefti-ozhidaetsya-na-urovne-857-mlntonn-minenergo-22111737

Official Information Source of the Prime Minister. (2022, December 20). Scientific organizations will be involved state geological studies of the subsoil—Brekeshev on the strengthening of the personnel reserve of the geological sector. https://primeminister. kz/ru/news/nauchnye-organizacii-budut-vovlecheny-v-gosudarstvennoe-geologicheskoe-izuchenie-nedr-s-brekeshev-ob-usilenii-kadrovogo-rezerva-geologicheskoy-otras-

OGA. (2021). The OGA Strategy. Oil & Gas Authority. https:// www.nstauthority.co.uk/media/7105/the-oga-strategy.pdf

Öko-Institut. (2022). Die deutsche Braunkohlenwirtschaft 2021: Historische Entwicklungen, Ressourcen, Technik, wirtschaftliche Strukturen und Umweltauswirkungen. https://www.agora-energiewende.de/veroeffentlichungen/die-deutsche-braunkohlenwirtschaft-2021/

O'Manique, C., Tucker, B., & DeAngelis, K. (2022). At a crossroads: Assessing G20 and MDB international energy finance ahead of stop funding fossils pledge deadline. Oil Change International. https://priceofoil.org/2022/11/01/g20-at-a-crossroads/

Omarjee, L. (2023, May 4). Key energy plan will be developed in a year's time, says Ramaphosa. Business. https://www.news24. com/fin24/climate_future/energy/key-energy-plan-will-be-developed-in-a-years-time-says-ramaphosa-20230504

ONGC Videsh. (2023, May 15). Ongc Videsh Limited - working globally for the energy security of India. ONGC Videsh Limited. https://www.ongcvidesh.com/company/about-ovl/

OPEC. (2022). Opec Annual Statistical Bulletin 2022. Organization of the Petroleum Exporting Countries. https://asb.opec.org/index.html

Padma, T. V. (2023). India pledges \$4 billion for green energy to cut carbon emissions. Nature. https://doi.org/10.1038/d41586-023-00285-w

Pai, S., & Ranjan, V. (2023). Understanding the arc of global just transition: Case studies from the India, South Africa and US. SSRN Electronic Journal. https://doi.org/10.2139/ssrn.4450353

Pant, A., Mostafa, M., & Bridle, R. (2020). Understanding the Role of Subsidies in South Africa's Coal-Based Liquid Fuel Sector. International Institute for Sustainable Development. https://www.iisd.org/publications/subsidies-south-africa-coal-based-liquid-fuel-sector

Paris Agreement. (2015). https://unfccc.int/files/essential_ background/convention/application/pdf/english_paris_agreement.pdf

Parliament of Australia. (2022). Climate Change Act 2022 (au). Australian Government. https://www.legislation.gov.au/Details/ C2022A00037/

Parliament of Victoria. (2022). Constitution Act 1975. Victorian Legislation. https://content.legislation.vic.gov.au/sites/default/ files/2022-03/75-8750aa224%20authorised.pdf

Pasricha, A. (2022, December 2). Despite Ramping Up Green Energy, India Cannot Ditch Coal. VOA. https://www.voanews. com/a/despite-ramping-up-green-energy-india-cannot-ditchcoal/6859419.html

Paula Rubiano A., M. (2022, November 16). How Colombia plans to keep its oil and coal in the ground. BBC News. https://www. bbc.com/future/article/20221116-how-colombia-plans-to-keepits-oil-and-gas-in-the-ground

Peh, G. (2023, April 5). Keeping Indonesia's downstream coal projects afloat will require hefty government subsidies. IEEFA. https://ieefa.org/resources/keeping-indonesias-downstream-coal-projects-afloat-will-require-hefty-government

Pellegrini, L., & Arsel, M. (2022). The Supply Side of Climate Policies: Keeping Unburnable Fossil Fuels in the Ground. Global Environmental Politics, 22(4), 1-14. https://doi.org/10.1162/glep_a_00691

People's Bank of China. (2022). People's Bank of China answered reporters' questions on increasing the special re-loan quota of 100 billion yuan to support the clean and efficient utilization of coal. https://www.gov.cn/zhengce/2022-05/04/content_ 5688595 htm

Petrobras. (2023). Strategic Plan 2023-2027. https://api.mziq. com/mzfilemanager/v2/d/25fdf098-34f5-4608-b7fa-17d60b-2de47d/9f7bccc3-0003-1e50-3d70-8d64b1c77c12?origin=1

Peyper, L. (2023, February 3). Govt urges miners to make a case for coal by investing in clean technology. Miningmx. https:// www.miningmx.com/news/energy/51994-govt-urges-minersto-make-a-case-for-coal-by-investing-in-clean-technology/

PIB India. (2022, July 20). Union Home and Cooperation Minister Shri Amit Shah addressed the 6th "National Seminar on Mines and Minerals" in New Delhi today. Press Information Bureau. https://pib.gov.in/PressReleaseIframePage.aspx-?PRID=1841023

PIB India. (2023a). Coal Ministry Successfully Auctions 87 Mines in less than Three Years. Press Information Bureau.

PIB India. (2023b). Union Minister of Petroleum and Natural Gas Hardeep Singh Puri re-dedicates ONGC's iconic Sagar Samrat as a Mobile Offshore Production Unit. Press Information Bureau.

PIB India. (2023c, May 3). Domestic Coal Production Goes up by almost 23 % during Last Five Years. Press Information Bureau. https://pib.gov.in/PressReleaselframePage.aspx-?PRID=1921662#:~:text=India's%20overall%20coal%20 Production%20has,dependence%20on%20substitutable%20 coal%20imports

PIB India & Ministry of Coal. (2022, March 21). Coal India Ltd plans to produce one billion ton by 2023-24. Press Information Bureau. https://pib.gov.in/Pressreleaseshare.aspx?PRID=1807677

Pinheiro, J. (2020, July 9). Strategy flows toward natural gas. Aramco Elements Magazine. https://www.aramco.com/en/magazine/elements/2020/strategy-flows-toward-natural-gas

Portafolio. (2023, March 1). Ecopetrol le dejó al país el equivalente a dos reformas tributarias. https://www.portafolio. co/negocios/empresas/ecopetrol-le-dejo-al-pais-el-equivalente-a-dos-reformas-tributarias-579229

Powering Past Coal Alliance. (n.d.). Members. Powering Past Coal Alliance. Retrieved June 25, 2019, from https://poweringpastcoal.org/members

PPIPE & BPPT. (2021). Outlook Energi Indonesia 2021 - Perspektif Teknologi Energi Indonesia: Tenaga Surya untuk Penyediaan Energi Charging Station. Pusat Pengkajian Industri Proses dan Energi & Badan Pengkajian dan Penerapan Teknologi. https://www.bppt.go.id/dokumen/outlook-energi

Presidency of Republic of South Africa. (2022). South Africa's just energy transition investment plan (JET IP) 2023-2027. https://www.thepresidency.gov.za/content/south-africa%27sjust-energy-transition-investment-plan-jet-ip-2023-2027

President of the Republic of Indonesia. (2022). Percepatan Pengembangan Energi Terbarukan Untuk Penyediaan Tenaga Listrik—Perpres 112-2022. https://drive.esdm.go.id/ wl/?id=o8WDm5f2AXpP9Awt2y4CFnvB3t2JdOAf

President of the Russian Federation. (2021). List of instructions following a meeting with members of the Government on measures to implement climate policy. Government of the Russian Federation. http://kremlin.ru/acts/assignments/orders/67240

President of the Russian Federation. (2022, April 20). Meeting on the current situation in the oil and gas sector. Government of the Russian Federation. http://kremlin.ru/events/president/ news/68191

President of the Russian Federation. (2023, March 21). Russian-Chinese talks. Government of the Russian Federation. http:// en.kremlin.ru/events/president/news/70748

Presidential Climate Commission. (2022). A Framework for a Just Transition in South Africa. https://pccommissionflow.imgix.net/uploads/images/A-Just-Transition-Framework-for-South-Africa-2022.pdf

Prest, B. C., Fell, H., Gordon, D., & Conway, T. (2023). Estimating the Emissions Reductions from Supply-side Fossil Fuel Interventions (Working Paper 23-12). Resources for the Future. https:// www.rff.org/publications/working-papers/estimating-the-emissions-reductions-from-supply-side-fossil-fuel-interventions/

PwC Nigeria. (2021). The Petroleum Industry Act: Redefining the Nigerian oil and gas landscape. PricewaterhouseCoopers Nigeria. https://www.pwc.com/ng/en/assets/pdf/nigeria-petroleum-industry-act-1.pdf

Pye, S., Bradley, S., Hughes, N., Price, J., Welsby, D., & Ekins, P. (2020). An equitable redistribution of unburnable carbon. Nature Communications, 11, 3968 https://doi.org/10.1038/s41467-020-17679-3

QatarEnergy. (2022a). Climate change mitigation. https://www.qatarenergy.qa/en/Sustainability/Pages/ ClimateChangeMitigation.aspx

QatarEnergy. (2022b, November). QatarEnergy H1 2022 Investors Update Presentation. https://www.gatarenergy.ga/en/ MediaCenter/Publications/QatarEnergy%20H1%202022%20 Investors%20Presentation.pdf

QatarEnergy. (2022c, November 21). QatarEnergy and Sinopec sign a 27-year 4 million tons per annum LNG supply agreement to China. https://www.qatarenergy.qa/en/MediaCenter/Pages/ newsdetails.aspx?ItemId=3737

QazaqGaz. (2023, April 24). QazaqGaz and CNPC expand cooperation in the gas industry. https://qazaqgaz.kz/en/novosti-kompanii/qazaqgaz-zhne-cnpc-gaz-salasynday-seriktestikayasyn-keejtude

Raimi, M. O., Sawyerr, H. O., Ezekwe, C. I., & Opasola, A. O. (2022). Quality Water, Not Everywhere: Assessing the Hydrogeochemistry of Water Quality Across Ebocha-Obrikom Oil and Gas Flaring Area in the Core Niger Delta Region of Nigeria. Pollution, 8(3), 751–778. https://doi.org/10.2139/ssrn.4124546

rbb24. (2023, June 13). Wer zahlt für die Löcher in der Landschaft der Kohleländer? https://www.rbb24.de/studiocottbus/ politik/2023/06/sanierung-braunkohle-zagebaue-gruenestiftung.html

REN21. (2023). Renewables 2023 Global Status Report. REN21. https://www.ren21.net/gsr-2023/

Reuters. (2023a, January 26). South Africa's RBCT coal exports hit 29-year low in 2022. https://www.reuters.com/ world/africa/south-africas-rbct-coal-exports-hit-29-yearlow-2022-2023-01-26/

Reuters. (2023b, January 30). Indonesia sees record coal exports of more than 500 mln tonnes in 2023. https://www.reuters. com/business/energy/indonesia-sees-record-coal-exportsmore-than-500-mln-tonnes-2023-2023-01-30/

Reuters. (2023c, April 21). Exclusive: Kazakhstan has ramped up oil exports bypassing Russia. https://www.reuters.com/business/energy/kazakhstan-has-ramped-up-oil-exports-bypassing-russia-sources-2023-04-21/

Reuters. (2023d, June 23). UPDATE 1-Australia's Tamboran signs deals to supply LNG to BP and Shell. https://www.reuters.com/ article/tamboran-rsrcs-deal-lng-idINL4N38F049

Riekeles, H. (2023). Norsk olje, globale utslipp: Netto forbrenningsutslipp av økt norsk petroleumsproduksjon (04). Vista Analyse. https://vista-analyse.no/no/publikasjoner/norsk-oljeglobale-utslipp/

Roelf, W. (2023, May 18). South Africa circles back to shale gas as power crisis drags. Reuters. https://www.reuters.com/ business/energy/safrica-circles-back-shale-gas-power-crisisdrags-2023-05-18/

Rui, D. H., & Strachan, F. (2021). Hot money: Australian taxpayers financing fossil fuels. Jubilee Australia Research Centre. https://www.jubileeaustralia.org/storage/app/uploads/ public/617/f27/821/617f2782105ab563895092.pdf

Rydje, O. M., & Holter, M. (2022, November 2). Oljeskattepakken kan bli over dobbelt så gunstig som tidligere antatt. Nå vil SV-leder Audun Lysbakken ha den på forhandlingsbordet. Dagens Næringsliv. https://www.dn.no/politikk/oljeskattepakken-kan-bli-over-dobbelt-sa-gunstig-som-tidligere-antatt-na-vil-sv-leder-audun-lysbakken-ha-den-pa-forhandlingsbordet/2-1-1343168

Rystad Energy. (2023). Netto klimagassutslipp fra økt olje- og gassproduksjon på norsk sokkel.

https://www.regjeringen.no/contentassets/f5fc522f-50674c1f9e0b5db47c264dbe/netto-klimagassutslipp-fra-oktolje-og-gassproduksjon-pa-norsk-sokkel_hovedrapport.pdf

Sambodo, M. (2023, May 3). Policy uncertainty stalls Indonesia's energy transition. East Asia Forum. https://www.eastasiaforum. org/2023/05/03/policy-uncertainty-stalls-indonesias-energy-transition/

Sanchez, F., Björn, N., Olle, O., & Linde, L. (2023). Lessons from oil and gas transitions in the North Sea. Stockholm Environment Institute. https://doi.org/10.51414/sei2023.041

Sasol. (2023). Climate action. Sasol. https://www.sasol.com/ sustainability/environment/climate-action

Satubaldina, A. (2023, April 25). Gas Dilemma: Abundant Gas Industry in Kazakhstan Faces Critical Challenges. The Astana Times. https://astanatimes.com/2023/04/gas-dilemma-abundant-gas-industry-in-kazakhstan-faces-critical-challenges/

Saudi & Middle East Green Initiatives. (2021, October 23). HRH the Crown Prince and Prime Minister announces the Kingdom of Saudi Arabia's aims to achieve net zero emissions by 2060. https://www.greeninitiatives.gov.sa/news-and-announcements/hrh-the-crown-prince-and-prime-minister-announcesthe-kingdom-of-saudi-arabia-s-aims-to-achieve-net-zero-emissions-by-2060

Schmall, E., & Krauss, C. (2022, December 7). India Chases Clean Energy, but Economic Goals Put Coal First. The New York Times. https://www.nytimes.com/2022/12/07/business/ energy-environment/india-energy-subsidies.html

Schücking, H. (2022). Who Is Financing Fossil Fuel Expansion In Africa? Urgewald. https://www.urgewald.org/en/shop/whofinancing-fossil-fuel-expansion-africa

Scottish Government. (n.d.). Just Transition Commission. Retrieved May 8, 2023, from

https://www.gov.scot/groups/just-transition-commission/

Searancke, R. (2023, March 3). Equinor doubles its interest in controversial Rosebank oil project with Suncor deal. Upstream. https://www.upstreamonline.com/production/equinor-doubles-its-interest-in-controversial-rosebank-oil-project-with-suncor-deal/2-1-1413133

Seely, A. (2023). Taxation of North Sea oil and gas. House of Commons Library. https://researchbriefings.files.parliament.uk/ documents/SN00341/SN00341.pdf

SEI, IISD, ODI, E3G, & UNEP. (2020). The Production Gap: Special Report 2020. Stockholm Environment Institute, International Institute for Sustainable Development, Overseas Development Institute, E3G, and United Nations Environment Programme. http://productiongap.org/2020report

Semieniuk, G., Holden, P. B., Mercure, J.-F., Salas, P., Pollitt, H., Jobson, K., Vercoulen, P., Chewpreecha, U., Edwards, N. R., & Viñuales, J. E. (2022). Stranded fossil-fuel assets translate to major losses for investors in advanced economies. Nature Climate Change, 12, 532-538.

https://doi.org/10.1038/s41558-022-01356-y

pu-cipta-kerja-jadi-undang-undang

SENER. (2018a). Prospectiva de Gas Natural 2018-2032. Secretaría de Energía. https://base.energia.gob.mx/Prospectivas18-32/PGN_18_32_F.pdf

SENER. (2018b). Prospectiva de Petróleo Crudo y Petrolíferos 2018-2032. Secretaría de Energía. https://base.energia.gob.mx/ Prospectivas18-32/PPP_2018_2032_F.pdf

Shafira, I. D. (2023, March 21). Tok! DPR Sahkan Perpu Cipta Kerja Jadi Undang-Undang. Tempo. https://nasional.tempo.co/read/1705252/tok-dpr-sahkan-per-

SHCP. (2021, December 6). The Ministry of Finance announces strategy to support the Petróleos Mexicanos' long term sustainability. Secretaría de Hacienda y Crédito Público. https:// www.gob.mx/shcp/prensa/press-release-no-74-ministry-of-finance-announces-strategy-to-support-the-petroleos-mexicanos-long-term-sustainability

Sidemen, I. G. S. (2022, April 13). Indonesia Drafts Regulations on Carbon Capture and Storage and Carbon Capture Utilisation and Storage to Accelerate Project Execution. Asia CCUS Network. https://www.asiaccusnetwork-eria.org/articles/ indonesia-drafting-ccs-and-ccus-regulation-to-accelerate-ccs-and-ccus-projects-execution

SIECESC. (2022, May 6). Carvão mineral está associado ao desenvolvimento econômico de municípios. Globo. https://g1.globo.com/sc/santa-catarina/especial-publicitario/ siecesc/carvao-mineral-futuro-sustentavel/noticia/2022/ 05/06/carvao-mineral-esta-associado-ao-desenvolvimentoeconomico-de-municipios.ghtml

Silverstein, K. (2023, June 6). UAE's Masdar Puts Money Where Mouth Is - Into Clean Energy. Environment+Energy Leader. https://www.environmentalleader.com/2023/06/uaes-masdars-puts-money-where-mouth-is-into-clean-energy/

Sim, L.-C. (2023, January 12). The Gulf states: Beneficiaries of the Russia-Europe energy war? Middle East Institute. https:// www.mei.edu/publications/gulf-states-beneficiaries-russia-europe-energy-war

Simms, P. L. (2017). Furtive Subsidies: Reframing Fossil Fuel's Regulatory Exceptionalism. Virginia Environmental Law Journal, 35(3), 420-473. JSTOR.

Simon, J. (2023, February 5). Despite billions to get off coal, why is Indonesia still building new coal plants? NPR. https://www. npr.org/2023/02/05/1152823939/despite-billions-to-get-offcoal-why-is-indonesia-still-building-new-coal-plants

Singh, R. K. (2023, March 29). India Aims to Slash Coal Imports Amid Rising Local Production. Bloomberg News. https://www. bloomberg.com/news/articles/2023-03-29/india-targets-toslash-coal-imports-amid-rising-local-production

Sinopec EDRI. (2022). 2060 China Energy Outlook (2022 Edition). http://www.news.cn/energy/20221228/ 32799308d93947b881b3fe6a3aacc6ca/c.html

Smertina, P. (2022, August 24). LNG support liquefies. Kommersant. https://www.kommersant.ru/doc/5525363

Smith, M. (2020, August 20). Colombia's Oil Industry at Risk as National Security Crisis Worsens. Oil Price. https://oilprice.com/ Energy/Energy-General/Colombias-Oil-Industry-At-Risk-As-National-Security-Crisis-Worsens.html

Sokona, Y., Mulugetta, Y., Tesfamichael, M., Kaboub, F., Niclas Hällström, Stilwell, M., Adow, M., & Besaans, C. (2023). Just Transition: A Climate, Energy and Development Vision for Africa. www.justtransitionafrica.org

State Council. (2021). The State Council on Printing and Distributing Carbon Peak by 2030: Notice of action plan. The People's Republic of China. https://www.gov.cn/zhengce/content/2021-10/26/content_5644984.htm

State of Kuwait. (2019). Kuwait national development plan 2020-2025. https://media.gov.kw/assets/img/Ommah22_Awareness/PDF/NewKuwait/Revised%20KNDP%20-%20EN.pdf

State of Kuwait. (2021a). Nationally Determined Contributions. Nationally Determined Contributions Registry. https://unfccc. int/sites/default/files/NDC/2022-06/Kuwait%20updating%20 the%20first%20NDC-English.pdf


State of Kuwait. (2021b). New Kuwait 2035: Kuwait National Development Plan. http://andp.unescwa.org/plans/1166

State Revenue Committee. (2023, January 31). The State Revenue Committee of the Republic of Kazakhstan spoke about benefits under improved model contracts for complex oil and gas projects. Ministry of Finance. https://kgd.gov.kz/ru/news/o-Igotah-v-ramkah-uluchshennyh-modelnyh-kontraktov-poslozhnym-neftegazovym-proektam-rasskazali

Statista. (2022). Global LNG export capacity by country 2022 [dataset]. Statista. https://www.statista.com/statistics/1262074/global-Ing-export-capacity-by-country/

Stoddard, I., Anderson, K., Capstick, S., Carton, W., Depledge, J., Facer, K., Gough, C., Hache, F., Hoolohan, C., Hultman, M., Hällström, N., Kartha, S., Klinsky, S., Kuchler, M., Lövbrand, E., Nasiritousi, N., Newell, P., Peters, G. P., Sokona, Y., ... Williams, M. (2021). Three Decades of Climate Mitigation: Why Haven't We Bent the Global Emissions Curve? Annual Review of Environment and Resources, 46(1), 653-689.

https://doi.org/10.1146/annurev-environ-012220-011104



Szymendera, S. D., Sherlock, M. F., & Cilluffo, A. A. (2023). The Black Lung Program, the Black Lung Disability Trust Fund, and the Excise Tax on Coal. Congressional Research Service. https://crsreports.congress.gov/product/pdf/R/R45261

Tarazona, D. (2022, September 30). En Colombia se han presentado 2133 incidentes y derrames de hidrocarburos entre 2015 y junio de 2022. Mongabay. https://es.mongabay.com/2022/09/ cuantos-incidentes-y-derrames-de-petroleo-se-han-presentado-en-colombia/

Tarazona, D. (2023, May 15). Colombia: Posible apertura de minas de carbón duplicaría emisiones de metano del sector. Noticias Ambientales. https://es.mongabay.com/2023/05/ minas-de-carbon-duplicarian-emisiones-de-metano-colombia/

TASS. (2022a, October 21). Putin orders to prepare plans for coal exports to the East. The Russian News Agency. https://tass. com/economy/1525513

TASS. (2022b, November 17). Hydrocarbons, coal, metals to be Northern Sea Route's top transit cargos by 2035. *The Russian* News Agency. https://tass.com/economy/1538095

Taylor, L. (2023, January 20). Colombia announces halt on fossil fuel exploration for a greener economy. The Guardian. https://www.theguardian.com/world/2023/jan/20/colombia-stop-new-oil-gas-exploration-davos

Tétrault-Farber, G., & Astakhova, O. (2020, March 28). Rosneft sells Venezuelan assets to Russia after U.S. sanctions ramp up. Reuters. https://www.reuters.com/article/us-russia-rosneft-venezuela-idUSKBN21F0W2

The Australia Institute. (2022, March 27). Australian fossil fuel subsidies surge to \$11.6 billion in 2021-22. https://australiainstitute.org.au/post/australian-fossil-fuel-subsidies-surge-to-11-6billion-in-2021-22/

The Canadian Press. (2022, April 8). Federal Environment Minister Guilbeault asks Alberta counterpart to "correct" column on emissions reduction. CBC. https://www.cbc.ca/news/canada/ calgary/federal-minister-asks-alta-counterpart-correct-column-1.6414335

The Economic Times. (2022, December 19). India's coal production to touch 1 billion tonnes next fiscal, Govt informs Parliament. https://economictimes.indiatimes.com/industry/ indl-goods/svs/metals-mining/indias-coal-production-to-touch-1-billion-tonnes-next-fiscal-govt-informs-parliament/articleshow/96344504.cms?utm_source=contentofinterest&utm_ medium=text&utm_campaign=cppst

The State House. (2021, November 2). At COP26, president Buhari pledges net zero emissions by 2060, says Nigeria will maintain gas-based energy transition. The President of the Federal Republic of Nigeria. https://statehouse.gov.ng/news/atcop26-president-buhari-pledges-net-zero-emissions-by-2060says-nigeria-will-maintain-gas-based-energy-transition/

The White House. (2021a, January 20). Executive Order on Protecting Public Health and the Environment and Restoring Science to Tackle the Climate Crisis. https://www.whitehouse. gov/briefing-room/presidential-actions/2021/01/20/executive-order-protecting-public-health-and-environment-and-restoring-science-to-tackle-climate-crisis/

The White House. (2021b, January 27). Executive Order on Tackling the Climate Crisis at Home and Abroad. https://www.whitehouse.gov/briefing-room/presidentialactions/2021/01/27/executive-order-on-tackling-the-climatecrisis-at-home-and-abroad/

The White House. (2021c, April 23). Fact Sheet: President Biden's Leaders Summit on Climate. https://www.whitehouse.gov/briefing-room/statements-releases/2021/04/23/fact-sheet-president-bidens-leaders-summit-on-climate/

The White House. (2022a, March 31). Fact Sheet: President Biden's Plan to Respond to Putin's Price Hike at the Pump. https:// www.whitehouse.gov/briefing-room/statements-releases/2022/03/31/fact-sheet-president-bidens-plan-to-respondto-putins-price-hike-at-the-pump/

The White House. (2022b, October 18). Fact Sheet: President Biden to Announce New Actions to Strengthen U.S. Energy Security, Encourage Production, and Bring Down Costs. https:// www.whitehouse.gov/briefing-room/statements-releases/2022/10/18/fact-sheet-president-biden-to-announce-newactions-to-strengthen-u-s-energy-security-encourage-production-and-bring-down-costs/

The White House. (2022c, November 15). Indonesia and International Partners Secure Groundbreaking Climate Targets and Associated Financing. https://www.whitehouse.gov/briefing-room/ statements-releases/2022/11/15/indonesia-and-international-partners-secure-groundbreaking-climate-targets-and-associ-

The White House. (2023a). Inflation Reduction Act Guidebook. https://www.whitehouse.gov/cleanenergy/inflation-reduction-act-guidebook/

The White House. (2023b, March 9). Fact Sheet: The President's Budget Cuts Wasteful Spending on Big Pharma, Big Oil, and Other Special Interests, Cracks Down on Systemic Fraud, and Makes Programs More Cost Effective. https://www.whitehouse.gov/ briefing-room/statements-releases/2023/03/09/fact-sheetthe-presidents-budget-cuts-wasteful-spending-on-big-pharmabig-oil-and-other-special-interests-cracks-down-on-systemicfraud-and-makes-programs-more-cost-effective/

The White House. (2023c, March 13). Memorandum on Withdrawal of Certain Areas off the United States Arctic Coast of the Outer Continental Shelf from Oil or Gas Leasing. https://www.whitehouse.gov/briefing-room/presidential-actions/2023/03/13/memorandum-on-withdrawal-of-certain-areas-off-the-united-states-arctic-coast-of-the-outer-continentalshelf-from-oil-or-gas-leasing/

The White House. (2023d, April 4). Fact Sheet: Biden-Harris Administration Announces New Clean Energy Projects to Revitalize Energy Communities, Support Coal Workers, and Reduce Reliance on Competitors Like China. https://www.whitehouse. gov/briefing-room/statements-releases/2023/04/04/ fact-sheet-biden-harris-administration-announces-new-clean-energy-projects-to-revitalize-energy-communities-support-coal-workers-and-reduce-reliance-on-competi-

Thompson, A. (2023, February 26). Labor calls Greens bluff on gas and coal in safeguard negotiations. The Sydney Morning Herald. https://www.smh.com.au/politics/federal/bowen-rulesout-ban-on-new-gas-and-coal-projects-in-safeguard-negotiations-20230226-p5cnnf.html

Treasury. (2023a). Climate-related financial disclosure [Consultation process]. Australian Government. https://treasury.gov.au/ consultation/c2022-314397

Treasury. (2023b). Tax expenditures and insights statement. Australian Government. https://treasury.gov.au/sites/default/ files/2023-02/p2023-370286-teis.pdf

Turan Times. (2023, February 22). In 2023, the construction of the 4th line of the Zhanaozen-Aktau gas pipeline will begin. https://turantimes.kz/obschestvo/41271-v-2023-godu-nachnut-stroitelstvo-4-oj-nitki-magistralnogo-gazoprovoda-zhanaozen-aktau.html

UAE Ministry of Climate Change and Environment. (2022, November 11). UAE unveils national net zero by 2050 pathway at COP27 in Sharm El Sheikh. https://www.moccae.gov.ae/en/ media-center/news/11/11/2022/uae-unveils-national-net-zeroby-2050-pathway-at-cop27-in-sharm-el-sheikh.aspx#page=1

Ugal, N. (2023, February 6). Narendra Modi: India poised for five-fold rise in gas consumption. Upstream Online | Latest Oil and Gas News. https://www.upstreamonline.com/production/ narendra-modi-india-poised-for-five-fold-rise-in-gas-consumption/2-1-1399371

UK BEIS. (2019, June 27). UK becomes first major economy to pass net zero emissions law. UK Department for Business, Energy & Industrial Strategy. https://www.gov.uk/government/ news/uk-becomes-first-major-economy-to-pass-net-zero-emissions-law

UK BEIS. (2020, September 3). Government launches review into future offshore oil and gas licensing regime. UK Department for Business, Energy & Industrial Strategy. https://www.gov. uk/government/news/government-launches-review-into-future-offshore-oil-and-gas-licensing-regime

UK BEIS. (2021a). Aligning UK international support for the clean energy transition. UK Department for Business, Energy & Industrial Strategy. https://assets.publishing.service.gov.uk/government/uploads/system/uploads/attachment_data/file/975753/ Guidance_-_Aligning_UK_international_support_for_the_clean_ energy_transition_-_March_2021_.pdf

UK BEIS. (2021b). Designing a climate compatibility checkpoint for future oil and gas licensing in the UK continental shelf: Consultation document. UK Department for Business, Energy & Industrial Strategy. https://assets.publishing.service.gov. uk/government/uploads/system/uploads/attachment_data/ file/1042291/oil-gas-licensing-checkpoint.pdf

UK BEIS. (2021c, June 30). End to coal power brought forward to October 2024. UK Department for Business, Energy & Industrial Strategy. https://www.gov.uk/government/news/end-to-coalpower-brought-forward-to-october-2024

UK BEIS. (2022a). Climate compatibility checkpoint design. UK Department for Business, Energy & Industrial Strategy. https:// assets.publishing.service.gov.uk/government/uploads/system/ uploads/attachment_data/file/1105667/climate-change-checkpoint-design.pdf

UK BEIS. (2022b). Designing a climate compatibility checkpoint for future oil and gas licensing in the UK continental shelf: Government response to the consultation. UK Department for Business, Energy & Industrial Strategy. https://assets.publishing.service. gov.uk/government/uploads/system/uploads/attachment_ data/file/1105669/checkpoint-government-response.pdf

UK BEIS. (2022c). Uk Offshore Energy Strategic Environmental Assessment: Future Leasing/Licensing for Offshore Renewagble Energy, Offshore Oil & Gas and Gas Storage and Associated Infrastructure (OESEA4 Environmental Report). UK Department for Business, Energy & Industrial Strategy. https://assets.publishing. service.gov.uk/government/uploads/system/uploads/attachment_data/file/1061670/OESEA4_Environmental_Report.pdf

UK BEIS & OGA. (2021). North Sea Transition Deal. Department for Business, Energy, and Industry Strategy; Oil & Gas Authority. https://assets.publishing.service.gov.uk/government/uploads/ system/uploads/attachment_data/file/972520/north-sea-transition-deal_A_FINAL.pdf

UK CCC. (2023). Progress in reducing emissions: 2023 report to Parliament. UK Committee on Climate Change. https://www.theccc.org.uk/publication/2023-progressreport-to-parliament/

UK DESNZ. (2023). Powering up Britain: Energy security plan. Department for Energy Security and Net Zero. https://www.gov. uk/government/publications/powering-up-britain

UK DLUHC. (2022). Called-in decision: Former Marchon Site, Pow Beck Valley and area from the former Marchon Site to St Bees coast, Whitehaven, Cumbria (ref: 3271069 - 7 December 2022). Department for Levelling Up, Housing & Communities. https://www.gov.uk/government/publications/called-in-decision-former-marchon-site-pow-beck-valley-and-area-from-theformer-marchon-site-to-st-bees-coast-whitehaven-cumbriaref-3271069-7

UK Export Finance. (2021). Category A project supported: Mozambique liquified natural gas (LNG) project. https://www. gov.uk/government/publications/category-a-project-supported-mozambique-liquified-natural-gas-lng-project/ category-a-project-supported-mozambique-liquified-natural-gas-Ing-project

UK Government. (2021a). Statement on international public support for the clean energy transition. UN Climate Change Conference UK 2021. https://ukcop26.org/statement-on-international-public-support-for-the-clean-energy-transition/

UK Government. (2021b, April 20). UK enshrines new target in law to slash emissions by 78% by 2035. https://www.gov.uk/ government/news/uk-enshrines-new-target-in-law-to-slashemissions-by-78-by-2035

UK Government. (2022). United Kingdom of Great Britain and Northern Ireland's Nationally Determined Contribution. Nationally Determined Contributions Registry. https://unfccc.int/sites/default/files/NDC/2022-09/UK%20NDC%20ICTU%202022.pdf

UK Government. (2023). Statistics of government revenues from UK oil and gas production September 2023. https://www. gov.uk/government/statistics/government-revenues-fromuk-oil-and-gas-production--2/statistics-of-government-revenues-from-uk-oil-and-gas-production-september-2023#exchequer-liability-from-decommissioning

UK HMRC. (2022). Energy (oil and Gas) Profits Levy. HM Revenue & Customs. https://www.gov.uk/government/publications/ changes-to-the-energy-oil-and-gas-profits-levy/energy-oil-andgas-profits-levy

UK Public General Acts. (1998). Petroleum Act 1998. Statute Law Database. https://www.legislation.gov.uk/ukpga/1998/17/ section/9A

Ulrichsen, K. C. (2020). Qatar and the Gulf Crisis. Oxford University Press, USA.

UNDP. (2022, November 18). Colombia. UNDP Climate Promise. https://climatepromise.undp.org/what-we-do/where-we-work/ colombia

UNEP. (2022a). An Eye on Methane: International Methane Emissions Observatory 2022 Report. United Nations Environment Programme. https://wedocs.unep.org/20.500.11822/40864

UNEP. (2022b). Emissions Gap Report 2022: The Closing Window—Climate crisis calls for rapid transformation of societies. United Nations Environment Programme. https://www.unep. org/emissions-gap-report-2022

UNFCCC. (2021). Glasgow Climate Pact. https://unfccc.int/ documents/310475

United Nations Secretary-General. (2023, March 20). Secretary-General's video message for press conference to launch the Synthesis Report of the Intergovernmental Panel on Climate Change. https://www.un.org/sg/en/content/sg/ statement/2023-03-20/secretary-generals-video-message-for-press-conference-launch-the-synthesis-report-of-the-intergovernmental-panel-climate-change

UNU-INRA. (2019). Africa's Development in the Age of Stranded Assets [Discussion Paper]. United Nations University - Institute for Natural Resources Africa. https://i.unu.edu/media/inra. unu.edu/publication/5247/DIscussion-paper-Africas-Development-in-the-age-of-stranded-Assets_INRAReport2019.pdf

UPME. (2023). Actualización Plan Energético Nacional (PEN) 2022-2052. Ministerio de Minas y Energía. https://www1.upme. gov.co/DemandayEficiencia/Documents/PEN_2020_2050/ Plan_Energetico_Nacional_2020_2050.pdf

US BLM. (2023a). 2023 Willow MDP Record of Decision. US Bureau of Land Management. https://eplanning.blm.gov/public_ projects/109410/200258032/20075029/250081211/2023%20 Willow%20MDP%20Record%20of%20Decision.pdf

US BLM. (2023b). Oil and Gas Statistics: Table 7 [dataset]. https://www.blm.gov/programs-energy-and-minerals-oil-andgas-oil-and-gas-statistics

US BLM. (2023c). Willow Master Development Plan: Supplemental Environmental Impact Statement – Volume 1. US Bureau of Land Management. https://eplanning.blm.gov/public_projects/109410/200258032/20073121/250079303/Willow%20 FSEIS_Vol%201_Ch%201-Ch%205.pdf

US Department of the Treasury. (2022, November 7). U.S. Departments of the Treasury and State, and South African President Cyril Ramaphosa Announce Endorsement of the South Africa Just Energy Transition Partnership Investment Plan. https://home. treasury.gov/news/press-releases/jy1085

US Department of the Treasury. (2023, June 9). Government of Indonesia and International Partners Launch Just Energy Transition Partnership Secretariat to Drive Indonesia's Energy Transformation. https://home.treasury.gov/news/press-releases/jy1278

US DOE. (2022a, March 16). DOE Issues Two LNG Export Authorizations. US Department of Energy. https://www.energy.gov/ articles/doe-issues-two-lng-export-authorizations

US DOE. (2022b, May 13). The United Arab Emirates Joins as Sixth Member of the Net-Zero Producers Forum. US Department of Energy. https://www.energy.gov/articles/united-arab-emirates-joins-sixth-member-net-zero-producers-forum

US DOE. (2023a). Liquefied Natural Gas (LNG) Exports. US Department of Energy. https://www.energy.gov/sites/default/ files/2023-04/LNG%20Snapshot%20March%2031%202023.pdf

US DOE. (2023b). Remarks as prepared for delivery by Secretary Jennifer Granholm at CERAWeek 2023. US Department of Energy. https://www.energy.gov/articles/remarks-prepared-delivery-secretary-jennifer-granholm-ceraweek-2023

US DOI. (2021a, January 27). Fact Sheet: President Biden to Take Action to Uphold Commitment to Restore Balance on Public Lands and Waters, Invest in Clean Energy Future. US Department of the Interior. https://www.doi.gov/pressreleases/fact-sheetpresident-biden-take-action-uphold-commitment-restore-balance-public-lands

US DOI. (2021b, March 25). Secretary Haaland Delivers Remarks at Interior's Public Forum on the Federal Oil and Gas Program. US Department of the Interior. https://www.doi.gov/news/secretary-haaland-delivers-remarks-interiors-public-forum-federal-oil-and-gas-program

US DOI. (2021c, August 16). Interior Issues Statement on Oil and Gas Leasing Program. US Department of the Interior. https://www.doi.gov/pressreleases/interior-issues-statement-oil-and-gas-leasing-program

US DOI. (2022, October 6). Interior Department Moves Forward with Leasing Provisions Mandated in Inflation Reduction Act. US Department of the Interior. https://www.doi.gov/pressreleases/ interior-department-moves-forward-leasing-provisions-mandated-inflation-reduction-act

US DOI. (2023, March 13). Interior Department Substantially Reduces Scope of Willow Project. US Department of the Interior. https://www.doi.gov/pressreleases/interior-department-substantially-reduces-scope-willow-project

US EIA. (2022). U.S. LNG export capacity to grow as three additional projects begin construction. US Energy Information Administration. https://www.eia.gov/todayinenergy/detail. php?id=53719

US EIA. (2023a). Annual Energy Outlook 2023. US Energy Information Administration. http://www.eia.gov/forecasts/aeo/

US EIA. (2023b). California State Energy Profile. US Energy Information Administration. https://www.eia.gov/state/print. php?sid=CA

US Embassy Viet Nam. (2022, December 15). International agreement to support Vietnam's ambitious climate and energy goals. US Embassy & Consulate in Viet Nam. https://vn.usembassy.gov/international-agreement-to-supportvietnams-ambitious-climate-and-energy-goals/

Vladimirskaya, V. (2022, December 20). Kazakhstan intends to develop hard-to-recover reserves. Kazakh Telegraph Agency. https://kaztag.kz/ru/news/kazakhstan-nameren-razrabatyvattrudnoizvlekaemye-zapasy

Wemanya, A., Adow, M., Gebel, A., Goritz, A., Ryfisch, D., & Pradipta, G. M. (2022). Implementation of the Just Energy Transition Partnership in South Africa: Lessons Learnt for Civil Society Organizations. Germanwatch.

https://www.germanwatch.org/en/87278

Wright, S. (2019). Energy Geopolitics in 2019. Al Jazeera Centre for Studies. https://studies.aljazeera.net/sites/default/files/ articles/reports/documents/3521f3e2613941e9bdc0fe06e-9d654a5_100.pdf

Wright, S., & Foley, M. (2022, July 7). Treasury to model economic impact of climate change after 9-year break. The Sydney Morning Herald. https://www.smh.com.au/politics/federal/ treasury-to-model-economic-impact-of-climate-change-after-9year-break-20220706-p5azgh.html

WTO. (2012). Trade policy review: Kuwait. World Trade Organization. https://www.wto.org/english/tratop_e/tpr_e/tp358_e.htm

Xi, J. (2022). Full Text of the Report to the 20th National Congress of the Communist Party of China. Ministry of Foreign Affairs of the People's Republic of China. https://www.fmprc.gov.cn/eng/ zxxx_662805/202210/t20221025_10791908.html

Xie, E. (2021, September 25). Bank of China pledges to end funding for foreign coal projects. South China Morning Post. https:// www.scmp.com/news/china/politics/article/3150108/bankchina-pledges-end-funding-foreign-coal-mining-and-power

Xu, M., & Nazarov, M. (2022, October 26). Infrastructure bottlenecks hamper Russia's booming coal exports to China. Reuters. https://www.reuters.com/markets/commodities/infrastructure-bottlenecks-hamper-russias-booming-coal-exports-china-2022-10-25/

Yanguas-Parra, P., Arond, E., Strambo, C., & Vega Araújo, J. (2021). El ocaso del carbón y la necesidad de una transición justa en Colombia. Stockholm Environment Insitute. https://www.sei.org/wp-content/uploads/2021/12/21121-ortizarond-reporte-transiciones-justas-la-guajira-y-cesar.pdf

Zawya Projects. (2022, November 7). Kuwait to spend \$44bIn on oil projects till 2025. https://www.zawya.com/en/projects/ oil-and-gas/kuwait-to-spend-44bln-on-oil-projects-till-2025report-fq2ki0ls

